Joint Coherent and Non-Coherent Detection and Decoding Techniques for Heterogeneous Networks

Leatile Marata[®], Onel Luis Alcaraz López[®], *Member, IEEE*,
Hamza Djelouat[®], *Graduate Student Member, IEEE*, Markus Leinonen[®], *Member, IEEE*,
Hirley Alves[®], *Member, IEEE*, and Markku Juntti[®], *Fellow, IEEE*

Abstract—Cellular networks that are traditionally designed for human-type communication (HTC) have the potential to provide cost effective connectivity to machine-type communication (MTC). However, MTC is characterized by unprecedented traffic in cellular networks, thus posing a challenge to its successful incorporation. In this work, we propose a unified framework for amicable coexistence of MTC and HTC. We consider a heterogeneous network where machine-type devices coexist with enhanced mobile broadband (eMBB) devices and propose transceiver techniques that promote efficient signal recovery from these devices. For this, we present an eMBB pilot and MTC data generation strategy that facilitates joint coherent decoding of eMBB data and non-coherent decoding of MTC data. Furthermore, we assess the feasibility of coexistence using receiver operating characteristics, outage probability, and normalized mean square error (NMSE). Our numerical results reveal that a harmonious coexistence of the heterogeneous services can be achieved with properly configured average signal-to-noise ratios and pilot length.

Index Terms— Coherent and non-coherent decoding, detection, enhanced mobile broadband, grant-free, machine-type communication, sparse signal recovery.

I. INTRODUCTION

ACHINE-type communication (MTC) is of paramount importance in the realization of a digitally connected society due to its application in cellular Internet of Things (IoT) [1], [2], [3]. As a result, there is an accelerated deployment of machine-type devices (MTDs) that perform tasks such as health, pollution, energy consumption, and infrastructure monitoring [4], [5]. To provide cost-effective connectivity to these devices, it is advantageous to utilize existing cellular networks [6], [7]. However, cellular connectivity is traditionally

Manuscript received 6 April 2022; revised 26 July 2022; accepted 4 September 2022. Date of publication 21 September 2022; date of current version 10 March 2023. This work was supported by the Academy of Finland (under Grant 346208 (6G Flagship) and Grant 340171). The work of Leatile Marata was supported in part by the Riitta Ja Jorma J. Takanen Foundation and the Botswana International University of Science and Technology. The work of Onel López was supported in part by the Finnish Foundation for Technology Promotion. The work of Hamza Djelouat was supported in part by the Tauno Tönning Foundation, the Riitta Ja Jorma J. Takanen Foundation, and the Nokia Foundation. The associate editor coordinating the review of this article and approving it for publication was X. Wang. (Corresponding author: Leatile Marata.)

The authors are with the Centre for Wireless Communications—Radio Technologies, University of Oulu, 90014 Oulu, Finland (e-mail: leatile.marata@oulu.fi; onel.alcarazlopez@oulu.fi; hamza.djelouat@oulu.fi; markus.leinonen.fi@oulu.fi; hirley.alves@oulu.fi, markku.juntti@oulu.fi).

Color versions of one or more figures in this article are available at https://doi.org/10.1109/TWC.2022.3206608.

Digital Object Identifier 10.1109/TWC.2022.3206608

designed for human-type communication (HTC) so that the key differences hinder seamless HTC/MTC integration. For instance, contrary to HTC, MTC is characterized by sporadic uplink traffic of short packets [2]. Furthermore, the massive number of MTDs in a cell makes it infeasible to allocate orthogonal pilot sequences, thus, challenging conventional multiple access transceiver techniques [8], [9].

To handle MTC's sporadic traffic and massiveness of MTDs, grant-free non-orthogonal multiple access (GF-NOMA) techniques have been proposed [10], [11]. These techniques allow the MTDs to transmit without waiting for a permission, which is conventionally granted through a handshaking process [8]. However, collisions become unavoidable, thus, potentially degrading the system performance. To resolve the collisions, several signal detection algorithms which exploit the sporadic traffic of MTDs have recently been proposed [8], [9], [12], [13], [14]. In essence, the received signal is a compressed measurement of sparse (effective) channels for different users, while the base station (BS) is tasked with identifying and estimating these channels. This two-fold inference task involving sparse signal recovery in MTC gives rise to the problem of compressed sensing based multi-user detection (CS-MUD), which can be formulated and solved using compressed sensing theory [15], [16], [17]. Specifically, CS-MUD problems can be posed as coherent or non-coherent signal recovery problems [18], [19]. Coherent recovery uses channel state information (CSI), hence, it is only efficient in scenarios where the payload is much greater than the metadata [20], [21]. On the other hand, non-coherent recovery is carried out without CSI and it is only favorable for short packet data traffic [22], [23], [24], [25].

From the preceding discussions, it is apparent that GF-NOMA suited for MTDs differs from grant based medium access techniques used for HTC [26]. Fundamentally, GF-NOMA reduces the access latency at the cost of increasing collisions, while the opposite is true for grant based medium access. In addition, while coherent decoding techniques are suitable for eMBB transmissions, non-coherent decoding techniques are specifically well suited for MTC. In spite of these differences, a 5G and beyond (5GB) cellular network must accommodate both eMBB and MTC using limited resources [27]. It is therefore important to note that joint coherent decoding of eMBB devices and non-coherent detection of MTDs has great potential to alleviate the spectrum

scarcity problem by promoting harmonious coexistence of the different services. To this end, the main focus of our paper is to introduce a framework for coexistence of MTC and HTC services (i.e., eMBB) within the same spectrum resource block. We subsequently present a brief literature review of some of the works that gave us the impetus to pursue this work.

A. Related Literature

Sparse signal recovery (SSR) algorithms have for long been applicable in signal processing frameworks, where signals have sparse representations in a certain basis [16], [28]. In light of this, the data traffic from MTDs can be captured using sparse representations. Furthermore, the number of MTDs is expected to grow to around 10⁶ devices per cell in the next few years, among which only a limited set will concurrently be active [29]. From the receiver perspectives, further deployments of MTDs result in a complex SSR problem, which may cause performance degradation. Owing to this, there is an increased research interest in CS-MUD [30], [31].

Among some of the markedly proposed solutions to CS-MUD problems are graphical models due to their ability to represent complex information using probability distributions [32], [33]. Based on this property, message passing (MP) algorithms on graphical models have been extensively used to handle the sporadic traffic from MTDs, e.g., using belief propagation (BP) [34], approximate MP (AMP) [21], [35], [36], [37], [38], and expectation propagation (EP) [20].

Wei et al. [21] proposed a novel minimum mean square error (MMSE) denoiser for AMP in massive deployments of MTDs. Their work showed that it is possible to drive both the probability of miss detection and the probability of false alarm to zero in massive multiple-input multiple-output (MIMO) setups. Their algorithm is designed for coherent detection, hence does not exploit the short packet structure of MTDs. Senel et al. [8] introduced a non-coherent AMP algorithm that uses a likelihood ratio of the information symbols. Different from [8], where the assumed prior distributions do not take activity pattern of MTDs into consideration, Tang et al. proposed a Bayes optimal algorithm in [39]. Rodrigo et al. [29] analyzed a new dimension to device activity detection by considering asynchronous device activity in a given coherence interval. Another perspective of MP is seen in [20], where Ahn et al. proposed a joint user activity detection and channel estimation algorithm based on EP. In spite of its ability to handle any activity pattern, a key limitation lies in the assumption of a single-antenna BS scenario, which is not practical for supporting massive connectivity. Huang et al. [14] proposed generalised AMP and deep learning based non-coherent detection algorithms for scenarios subject to Rician fading, where the activity pattern differs from one MTD to another. Furthermore, Huang et al. [24] proposed data-driven noncoherent transceiver techniques for short packet transmissions. Apart from MP based approaches, other solutions to CS-MUD problem exploit convex optimization techniques. To this end, Chen et al. [22] proposed a covariance aided non-coherent detection algorithm, and Djelouat et al. [40] proposed a joint user identification and channel estimation algorithm using alternating direction method of multipliers (ADMM).

One shortcoming of the previous works is the assumption that MTDs operate alone in the corresponding resource block. This may disable their application to 5GB cellular networks where heterogeneous services, i.e., ultra-reliable low latency communication (URLLC), MTC, and eMBB may need to coexist amicably [11], [27], [41], [42]. As previously mentioned, existing HTC cellular networks are appealing for providing connectivity to MTC. However, successful incorporation of MTC into cellular networks designed for HTC requires tailoring algorithms that enable i) resolution of multiple access interference and collisions of MTDs, ii) efficient short packet data transmissions, and iii) coexistence of MTC with other services.

In our previous work [43], we proposed a pilot design strategy that enables efficient channel estimation of a single eMBB device in the presence of MTC. In addition, we presented detection of MTDs with successive interference cancellation (SIC) of eMBB data. In this regard, [43] was a first necessary step for enabling MTC-eMBB coexistence by studying the single eMBB user scenario and the first phase of the transmission block, i.e., metadata/pilot training phase. We had assumed that the interference power on the detection process of MTDs emanated exclusively from the receiver noise and the channel estimation error of the eMBB device. Meanwhile, in this paper, we advance the state-of-the-art by considering a more general multi-eMBB user setup and the entire transmission block, i.e., metadata and data decoding. Under this setup, signals cannot be guaranteed to be orthogonal to each other in the second transmission block. This results in stronger interference and thus, the present work provides a more practical coexistence solution for the eMBB and MTC services. To the best of our knowledge, this is the first work that presents a unified framework to accommodate joint coherent and non-coherent signal reception in a heterogeneous 5GB network consisting of eMBB and MTC traffic.

B. Contributions

We consider a heterogeneous network, where eMBB devices and MTDs are co-hosted in the same spectrum resource block. By acknowledging that the two services have heterogeneous requirements and characteristics, we propose service-specific techniques: coherent decoding for eMBB devices and non-coherent decoding for MTDs. Coherent decoding is facilitated by properly designed pilot symbols for eMBB devices, while non-coherent decoding is achieved by an optimized message generation strategy for MTDs. Furthermore, we consider joint activity and data decoding (JADD) of MTDs as a CS-MUD problem. This CS-MUD problem is more challenging than those in, e.g., [20], [21], [40], due to possible interference from eMBB signals.

The key contributions of our paper are:

We propose novel transceiver signal processing techniques that facilitate the joint detection/decoding of eMBB and MTC data within the same spectrum resource block. This facilitates coexistence of heterogeneous services, thus, addressing a practical need for 5GB cellular connectivity.

- We propose a novel message generation strategy for MTDs. The generated messages are the transmitted symbols from MTDs and also used as a measurement (or sensing) matrix in compressed sensing terminology [16]. This matrix is designed such that part of its structure maintains orthogonality with the pilot sequences of the eMBB devices. The orthogonality makes it possible to get interference-free channel estimates, which leads to more efficient coherent decoding and SIC.
- We adapt state-of-the-art MTC detection algorithms to the considered heterogeneous scenario. Specifically, AMP [8], [21], \(\ell_{2,1}\) minimization [44], [45], expectation-maximization sparse Bayesian learning (EM-SBL) [13], and simultaneous orthogonal matching pursuit (SOMP) [46] algorithms are applied to recover the transmitted messages of MTDs using the received signal remaining after SIC of the eMBB devices.
- Finally, we provide a numerical performance analysis
 for the coexistence of the eMBB and MTC traffic. Our
 findings reveal that harmonious coexistence is viable
 when the operating point of the heterogeneous network
 is appropriately adjusted by tuning the average signal-tonoise ratio (SNR) and pilot length parameters.

C. Organization and Notation

The remainder of this paper is organised as follows. In Section II, we describe the system model. In Section III, we present the coherent data processing of the eMBB data, while in Section IV, we introduce the problem of non-coherent detection of MTDs. Section V deals with SSR algorithms for JADD. Section VI-A presents numerical results, and lastly, in Section VII, we draw the conclusions and recommend possible research directions.

Notation: Boldface lowercase and boldface uppercase letters denote column vectors and matrices, respectively. Moreover, \mathbf{a}_i and $a_{i,j}$ are the *i*-th column and the element in the i-row, j-th column of matrix A, respectively, while a_i is the *i*-the element of vector a. The superscripts $(\cdot)^*$, $(\cdot)^{T}$, and $(\cdot)^{H}$ denote the conjugate, transpose, and conjugate transpose operations, respectively. We denote the circularly symmetric complex Gaussian distribution with mean a and covariance B by $\mathcal{CN}(\mathbf{a}, \mathbf{B})$ while $\mathbb{E}\{\cdot\}$ is the expectation operator. If $\mathbf{D}_1, \dots, \mathbf{D}_N$ are square matrices, then $\mathbf{D} =$ $\operatorname{diag}(\mathbf{D}_1,\mathbf{D}_2,\cdots,\mathbf{D}_N)$ creates a matrix whose block diagonal matrices are $\mathbf{D}_1, \mathbf{D}_2, \cdots, \mathbf{D}_N$, while $\operatorname{diag}\{a_1, a_2, \cdots, a_n\}$ creates a diagonal matrix whose main diagonal terms are a_1, a_2, \cdots, a_n . For both matrices and vectors, the hat notation indicates an estimate, e.g., \hat{x} is the estimate of x; \mathbb{C} and \mathbb{R} refer to complex and real domains, respectively. Finally, $\|\cdot\|_F$ and $\|.\|_p$ denote the Frobenius and ℓ_p norms, respectively and $\binom{a}{b}$ is the binomial coefficient. Table I summarizes the main acronyms and symbols used in this paper.

II. SYSTEM MODEL

We consider a heterogeneous network depicted by Fig. 1(a), where a BS with an M-element array serves a set $\mathcal{N}=\{1,\cdots,N\}$ of single-antenna MTDs and a set $\mathcal{E}=\{1,\cdots,E\}$ of eMBB devices. The uplink transmission powers

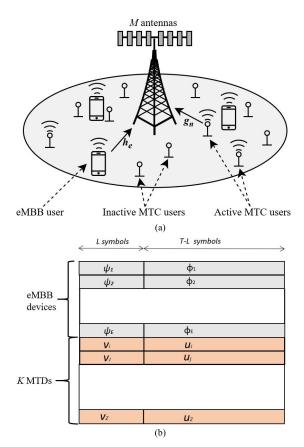


Fig. 1. a) Network model (top), and b) shared transmission block (bottom), where $i,j,\cdots,Z\in\mathcal{K}$ and $\mathbf{u}_n\in\{\mathbf{u}_n^q\}_{q=1,\cdots,Q}$.

are ρ_e^{UL} , $e \in \mathcal{E}$, for the e-th eMBB device and p_n^{UL} , $n \in \mathcal{N}$, for the n-th MTD. We assume that all E eMBB devices are active in a coherence interval of T symbols, while only K out of the N MTDs are active. The justification for this assumption is that eMBB devices are generally active for longer periods of time and usually apply scheduled access as opposed to MTDs, which only transmit short data messages with sporadic activation [47]. The set of active MTDs, denoted by $\mathcal{K} \subseteq \mathcal{N}$, is unknown to the BS. Moreover, the MTDs are assumed to activate with probability ϵ in each coherence interval, hence, on average ϵN MTDs are active in each coherence interval. The channel between the e-th eMBB device and the BS is modelled as $\mathbf{h}_e \sim \mathcal{CN}(0, \beta_e \mathbf{I}) \in \mathbb{C}^{M \times 1}$ and between the *n*-th MTD and the BS as $\tilde{\mathbf{g}}_n \sim \mathcal{CN}(0, \gamma_n \mathbf{I}) \in \mathbb{C}^{M \times 1}$, where $\{\beta_e\}$ and $\{\gamma_n\}$ are the large scale fading coefficients. All devices are assumed to be stationary and, therefore, the BS knows $\{\beta_e\}$ and $\{\gamma_n\}$.

III. EMBB CHANNEL ESTIMATION AND DECODING

To enable coherent decoding of eMBB devices, the CSI of each eMBB device is acquired using a pilot sequence of L symbols, while T-L symbols are used for encoding the actual intended messages, i.e., payload transmission. This two-phase strategy is chosen because it is efficient to perform CSI estimation followed by payload transmission in eMBB services [8]. The signal received at the BS is a combination of the signals from the E eMBB devices and the active MTDs, with a working assumption that E < L. In the symbol slot

| 5GB | 5G and beyond | NMSE | normalized mean square error |
|-----------------------|---|--|---|
| eMBB | enhanced mobile broadband | MTDs | machine-type communication devices |
| BS | base station | NMSE | normalized mean square error |
| AMP | approximate message passing | SBL | sparse Bayesian learning |
| SOMP | simultaneous orthogonal matching pursuit | ADMM | alternating direction method of multipliers |
| JADD | joint activity detection and decoding | SIC | successive interference cancellation |
| CS-MUD | compressed sensing multiuser detection | NOMA | non orthogonal multiple access |
| PMD | probability of miss detection | PFA | probability of false alarm |
| EM | expectation-maximization | MTC | machine-type communication |
| \mathcal{N}, N | set and number of MTDs | $egin{array}{c} p_n^{	ext{UL}} \ ho_e^{	ext{UL}} \ eta_e \end{array}$ | uplink transmission power of the n-th MTD |
| \mathcal{E}, E | set and number of eMBBs | $\rho_e^{ m UL}$ | uplink transmission power of the e -eMBB device |
| γ_n | large scale fading coefficients of the <i>n</i> -th MTD | β_e | large scale fading coefficients of the e-th eMBB device |
| Γ_e | signal to interference plus noise ratio for the e -th eMBB device | M | the number of antennas |
| $oldsymbol{\omega}_e$ | receive combining weights | b | the number of bits |
| T | coherence interval | | pilot length |
| $s_e[k]$ | k-th symbol transmitted by e -th eMBB device | $s_n[k]$ | k-th symbol transmitted by n -th MTD |
| t_{max} | maximum allowable number of iterations | K | the number of active MTDs |
| r | data rate | Q | the number of sequences allocated to each MTD |
| ϵ | average activation probability of the MTDs | Pout | average outage probability of the eMBB devices |

TABLE I
ACRONYMS AND MAIN SYMBOLS

 $k \in \{1,2,\cdots,T\}$, the BS receives a signal $\bar{\mathbf{y}}[k] \in \mathbb{C}^{M \times 1}$ of the form

$$\bar{\mathbf{y}}[k] = \sum_{e=1}^{E} \sqrt{\rho_e^{\text{UL}}} s_e[k] \mathbf{h}_e + \sum_{n=1}^{N} \alpha_n s_n[k] \mathbf{g}_n + \mathbf{n}[k], \quad (1)$$

where $\mathbf{g}_n = \sqrt{p_n^{\mathrm{UL}}} \tilde{\mathbf{g}}_n$, $\alpha_n \in \{0,1\}$ is the activity indicator for the n-th MTD, $\mathbf{n}[k] \sim \mathcal{CN}(\mathbf{0}, \sigma^2 \mathbf{I}) \in \mathbb{C}^{M \times 1}$ is the additive white Gaussian noise (AWGN) at the receiver antennas, $s_n[k]$ is the symbol transmitted by the n-th MTD in the k-th slot, with $\mathbb{E}\{(s_n[k])^2\} = \frac{1}{T}$, and $s_e[k]$ is the symbol transmitted by the e-th eMBB device in the k-th slot, with $\mathbb{E}\{(s_e[k])^2\} = \frac{1}{T}$. The transmitted symbols by the e-th eMBB device are split into two parts as

$$s_e[k] = \begin{cases} \psi_e[k], & k = \{1, 2, \dots, L\} \\ \phi_e[k], & k = \{L+1, L+2, \dots, T\} \end{cases}, \forall e \in \mathcal{E}, (2)$$

where $\psi_e \in \mathbb{C}^{L \times 1}$ and $\phi_e \in \mathbb{C}^{(T-L) \times 1}$ are vectors containing the pilot and payload data for the e-th eMBB device, respectively (refer to Fig. 1(b)). At this stage, it is important to mention that for symbol slots $k \in \{1, 2, \cdots, L\}$, $\{\psi_e\}$ are mutually orthogonal, i.e., $\psi_i^T \psi_j = 0, i, j \in \mathcal{E}$, with $i \neq j$, and also designed to be orthogonal to $[s_n[1], s_n[2], \cdots, s_n[L]]^T$, \forall $n \in \mathcal{N}$. The details of this joint pilot and signature sequence design are provided in Section IV-B. The orthogonality in slots $k \in \{1, 2, \cdots, L\}$ is the key feature utilized to accurately acquire CSI estimates of the eMBB devices, as will be discussed next.

A. Channel Estimation

At the symbol slots $k=\{1,2,\cdots,L\}$, the L received symbols at the BS are

$$\bar{\mathbf{Y}}_p = [\bar{\mathbf{y}}[1], \bar{\mathbf{y}}[2], \cdots, \bar{\mathbf{y}}[L]]^{\mathrm{T}},\tag{3}$$

which are subsequently used in the correlation process to compute the received pilot signal from each eMBB device, $\mathbf{y}_e \in \mathbb{C}^{M \times 1}$, as

$$\mathbf{y}_e = \bar{\mathbf{Y}}_p^{\mathrm{T}} \boldsymbol{\psi}_e^* = \mathbf{h}_e \boldsymbol{\psi}_e^{\mathrm{T}} \boldsymbol{\psi}_e^* + \mathbf{N}_p \boldsymbol{\psi}_e^*, \quad \forall e \in \mathcal{E},$$
 (4)

where $\mathbf{N}_p = [\mathbf{n}[1], \mathbf{n}[2], \cdots, \mathbf{n}[L]] \in \mathbb{C}^{M \times L}$. Note that due to the mutual orthogonality of $\{\psi_e\}$ and orthogonality to the

first L symbols transmitted by the MTDs, the processed signal \mathbf{y}_e is free from interference of other eMBB devices and the MTDs. This in turn enables accurate estimation of the CSI of the e-th eMBB device, thus promoting coexistence of eMBB and MTDs.

To obtain a CSI estimate of the *e*-th eMBB device, the BS uses the MMSE estimator [48]

$$\hat{\mathbf{h}}_e = \sqrt{\rho_e^{\mathrm{UL}}} \beta_e \mathbf{\Pi}_e \mathbf{y}_e, \tag{5}$$

where $\Pi_e = (\sigma^2 + \beta_e)^{-1} \mathbf{I} \in \mathbb{C}^{M \times M}$ is the covariance matrix of \mathbf{y}_e . It then follows that the MMSE estimate, $\hat{\mathbf{h}}_e$, and the estimation error $\tilde{\mathbf{h}}_e = \hat{\mathbf{h}}_e - \mathbf{h}_e$ are distributed as [48]

$$\hat{\mathbf{h}}_e \sim \mathcal{CN}(\mathbf{0}, \beta_e \mathbf{I} - \mathbf{\Xi}_e), \quad \tilde{\mathbf{h}}_e \sim \mathcal{CN}(\mathbf{0}, \mathbf{\Xi}_e),$$

respectively, where $\mathbf{\Xi}_e \in \mathbb{C}^{M \times M}$ is the covariance matrix of the estimation error, defined as

$$\Xi_e = \beta_e \mathbf{I} - L \rho_e^{\mathrm{UL}} \beta_e^2 \mathbf{\Pi}_e. \tag{6}$$

B. Data Decoding

We assume that the BS uses the MMSE combiner [49] to decode the signals from the eMBB devices. In general, the BS' ability to accurately decode the eMBB signals is subject to the accuracy of the channel estimate $\hat{\mathbf{h}}_e$. This impact can be captured by the signal-to-interference plus noise ratio (SINR), which for each eMBB device is given by (7), shown at the bottom of the next page, where $\boldsymbol{\omega}_e = \left(\sigma^2 \mathbf{I} + \sum_{j \in \mathcal{E} \neq e} \hat{\mathbf{h}}_j \hat{\mathbf{h}}_j^H\right)^{-1} \hat{\mathbf{h}}_e$ is the receive combiner. The value of $\boldsymbol{\omega}_e$ depends on $\hat{\mathbf{h}}_e$ and therefore introduces the estimation error into the SINR.

The expression (7) is defined differently from works such as [8] because we assume that the symbols can be correlated, e.g., MTDs can have similar messages, as will be seen in Section IV-B. Nevertheless, Γ_e , can be interpreted as the measure of how much the signal from the e-th eMBB device is buried in the network. As a result, the probability of decoding errors tends to be lower for devices with relatively high values of Γ_e as compared to those with lower values. To facilitate non-coherent decoding of the MTDs, the BS removes signal contribution of devices that were correctly decoded from \bar{y} in (1) using SIC. As a result, the coexistence of the eMBB devices and MTDs, is affected by how accurate the SIC is performed.

IV. JOINT ACTIVITY DETECTION AND DECODING OF MTDS

A. Non-Coherent Decoding of MTDs

Non-coherent signal recovery promises to reduce the access latency caused by the need to acquire explicit CSI before data decoding [8], [50]. This is specifically appealing for short packet communications such as in MTC. In order to convey data non-coherently from MTDs, each of the MTDs is pre-allocated Q different messages. Under this scenario, each active MTD can strictly transmit one selected message in a given coherence interval. From CS-MUD perspective, recovery of these messages can be achieved by joint activity and data decoding (JADD).

It is important to highlight that due to the heterogeneity of the network, the BS recovers the messages from the MTDs after T symbols have collectively been used for CSI estimation, decoding, and SIC of correctly decoded eMBB signals. Ideally, after processing the eMBB data, the remaining signal should be coming purely from the MTDs. However, this will rarely be the case, because CSI estimation is normally imperfect and thus leads to imperfect SIC. Moreover, the number of MTDs can be massive while T is limited. Considering this, it is apparent that the BS will use very few symbols to recover a large number of sequences because $T \ll N$. Mathematically, this poses the JADD process as an underdetermined system,1 which motivates us to model the JADD as a compressed sensing problem. Next, we present the sparsity pattern of data from MTDs, which lays foundation to the JADD problem.

The central idea of the JADD is to unambiguously identify each device's transmitted data. Let the collection of each MTD's sequences be defined as

$$\mathbf{S}_n = [\mathbf{s}_n^1, \mathbf{s}_n^2, \cdots, \mathbf{s}_n^Q],\tag{8}$$

where $\mathbf{s}_n^q \in \mathbb{C}^{T \times 1}$ corresponds to the q-th signature sequence. In light of this, the JADD problem should be posed such that the BS can identify each of the message sequences sent by active MTDs. To take this into consideration, we define the sequence transmission indicator associated with the q-th sequence of the n-th MTDs by

$$\alpha_n^q = \begin{cases} 1, & \text{if } q\text{--th sequence of MTD } n \in \mathcal{N} \text{ is transmitted,} \\ 0, & \text{otherwise,} \end{cases}$$

and let $\alpha = [\alpha_1^1, \cdots, \alpha_1^Q, \cdots, \alpha_N^q, \cdots, \alpha_N^Q]^{\mathsf{T}} \in \{0,1\}^{NQ \times 1}$ be a complete collection of sequence transmission indicators for all N devices. This variable plays a crucial role in the JADD problem, as we will see next.

From above, each MTD has a dictionary of messages. However, since each active MTD can transmit one message

¹An underdetermined system of linear equation has more unknowns than equations [51].

sequence in a coherence interval, each of the active MTDs has one non-zero α_n^q . This introduces the following relation between the device activity indicator α_n (see (1)) and the sequence transmission indicator α_n^q in (9): if device n is active (i.e., $\alpha_n = 1$) and it transmits its q-th message (i.e., $\alpha_n^q = 1$), then $\alpha_n = \alpha_n^q = 1$. This reveals that it is impossible to identify a transmitted sequence by solely using α_n . In view of this, the JADD problem needs to be posed to find the non-zero α_n^q 's, thus jointly identifying an active device n and its q-th transmitted message sequence. In summary, the BS performs JADD by estimating α .

In order to perform JADD via estimation of α , we first formulate the signal at the BS's disposal after SIC of the eMBB data as

$$\mathbf{Y} = \sum_{n=1}^{N} \sum_{q=1}^{Q} \alpha_n^q \mathbf{s}_n^q \mathbf{g}_n^{\mathsf{T}} + \mathbf{W}, \tag{10}$$

where $\mathbf{W} \in \mathbb{C}^{T \times M}$ comprises both the receiver noise and the resultant residual interference from imperfect SIC (due to errors in the CSI estimation of the eMBB devices). The m-th column of \mathbf{W} is denoted by $\mathbf{w}_m = [(\boldsymbol{w}_p)^{\mathrm{T}}, (\boldsymbol{w}_d)^{\mathrm{T}}]^{\mathrm{T}}$, where $\boldsymbol{w}_p \sim \mathcal{CN}(\mathbf{0}, \sigma^2\mathbf{I} + \sum_{e=1}^E \mathbf{\Xi}_e) \in \mathbb{C}^{L \times 1}$ is the combination of the AWGN and the error vector during eMBB training and $\boldsymbol{w}_d \in \mathbb{C}^{(T-L) \times 1}$ models the combination of the AWGN and the possible error vector due to eMBB decoding followed by imperfect SIC. Note that the structure of \boldsymbol{w}_d depends on the accuracy of SIC, as discussed in Section III-B. It is therefore important to note that even though there will be varying degrees of accuracy of SIC, there are two special cases: i) when SIC is perfect, \boldsymbol{w}_d reduces to AWGN and ii) when SIC is not performed, \boldsymbol{w}_d reduces to the deministric composite signal of eMBB devices, i.e., $\sum_{e=1}^E \sqrt{\rho_e^{\mathrm{UL}}} \boldsymbol{\phi}_e$.

From the preceding discussion, the BS processes Y with the intention to recover α . To reveal the sparsity pattern in α , we rewrite the signal (10) in its matrix-equivalent form as

$$\mathbf{Y} = \sum_{n=1}^{N} [\mathbf{s}_{n}^{1}, \mathbf{s}_{n}^{2}, \cdots, \mathbf{s}_{n}^{Q}] \underbrace{\begin{bmatrix} \alpha_{n}^{1} \\ \ddots \\ \alpha_{n}^{Q} \end{bmatrix}}_{\mathbf{D}_{n}} \underbrace{\begin{bmatrix} \mathbf{g}_{n}^{T} \\ \mathbf{g}_{n}^{T} \\ \vdots \\ \mathbf{g}_{n}^{T} \end{bmatrix}}_{\mathbf{G}_{n}} + \mathbf{W}$$
$$= \sum_{n=1}^{N} \mathbf{S}_{n} \mathbf{D}_{n} \mathbf{G}_{n} + \mathbf{W} = \mathbf{S} \mathbf{D} \mathbf{G} + \mathbf{W}, \tag{11}$$

where $\mathbf{S} = [\mathbf{S}_1, \mathbf{S}_2, \cdots, \mathbf{S}_N] \in \mathbb{C}^{T \times NQ}$ is a collection of all the message sequences allocated to the MTDs, $\mathbf{D} = \mathrm{diag}(\mathbf{D}_1, \mathbf{D}_2, \cdots, \mathbf{D}_N) \in \mathbb{R}^{NQ \times NQ}$ is the (sequence) activity indicator matrix with $\mathbf{D}_n = \mathrm{diag}\{\alpha_n^1, \alpha_n^2, \cdots, \alpha_n^Q\} \in \{0, 1\}^{Q \times Q},$ and $\mathbf{G} = [\mathbf{G}_1^T, \mathbf{G}_2^T, \cdots, \mathbf{G}_n^T]^T \in \mathbb{C}^{NQ \times M},$ where \mathbf{G}_n is a

$$\Gamma_{e} = \frac{\sum_{k=L+1}^{T} \sqrt{\rho_{e}^{\text{UL}}} |\boldsymbol{\omega}_{e}^{\text{H}} \hat{\mathbf{h}}_{e} s_{e}[k]|^{2}}{\sum_{k=L+1}^{T} \left(\sum_{\forall i \in \mathcal{K}} \alpha_{i} |\boldsymbol{\omega}_{e}^{\text{H}} \mathbf{g}_{i} s_{i}[k]|^{2} + \sum_{\forall j \in \mathcal{E} \neq e} \sqrt{\rho_{j}^{\text{UL}}} |\boldsymbol{\omega}_{e}^{\text{H}} \mathbf{h}_{j} s_{j}[k]|^{2} + \sqrt{\rho_{e}^{\text{UL}}} |\boldsymbol{\omega}_{e}^{\text{H}} \hat{\mathbf{h}}_{e} s_{e}[k]|^{2} + |\boldsymbol{\omega}_{e}^{\text{H}} \mathbf{n}[k]|^{2} \right)}}$$
(7)

matrix comprising repeated effective channels of the n-th MTD. The received signal is

$$Y = SX + W, (12)$$

where $\mathbf{X} = \mathbf{DG} \in \mathbb{C}^{NQ \times M}$ is a row-sparse matrix. Explicitly, the sparse rows of \mathbf{X} can be represented by

$$\mathbf{X} = \begin{bmatrix} \mathbf{X}_{11}^{\mathsf{T}} \\ \mathbf{x}_{12}^{\mathsf{T}} \\ \vdots \\ \mathbf{X}_{1Q}^{\mathsf{T}} \\ \mathbf{X}_{2}^{\mathsf{T}} \\ \vdots \\ \mathbf{X}_{N}^{\mathsf{T}} \end{bmatrix} = \begin{bmatrix} \alpha_{1}^{1}[g_{11}, g_{12}, \dots, g_{1M}] \\ \alpha_{1}^{2}[g_{11}, g_{12}, \dots, g_{1M}] \\ \vdots \\ \alpha_{1}^{Q}[g_{11}, g_{12}, \dots, g_{1M}] \\ \vdots \\ \alpha_{2}^{Q}[g_{21}, g_{22}, \dots, g_{2M}] \\ \alpha_{2}^{2}[g_{21}, g_{22}, \dots, g_{2M}] \\ \alpha_{2}^{Q}[g_{21}, g_{22}, \dots, g_{2M}] \\ \vdots \\ \alpha_{n}^{Q}[g_{21}, g_{22}, \dots, g_{2M}] \\ \vdots \\ \alpha_{n}^{Q}[g_{n1}, g_{n2}, \dots, g_{nM}] \\ \vdots \\ \alpha_{N}^{Q}[g_{N1}, g_{N2}, \dots, g_{NM}] \end{bmatrix}$$

where $\mathbf{X}_n = \mathbf{D}_n \mathbf{G}_n \in \mathbb{C}^{Q \times M}$ is the n-th sub-matrix of \mathbf{X} and $\mathbf{x}_{nq}^{\mathsf{T}} = \alpha_n^q \mathbf{g}_n^{\mathsf{T}}$ is the effective channel of the n-th MTD when transmitting its q-th sequence, thus, corresponding to row number (n-1)Q+q of \mathbf{X} . Recall that the row sparsity of \mathbf{X} has a special structure: each \mathbf{X}_n can have at most one non-zero row. Note that, with the structure in (13), the non-zero entries of \mathbf{X} occur with probability $\xi = \frac{\epsilon}{Q}$, even though the activation probability of MTDs is ϵ . Alternatively, by using this row sparsity, each sequence can be interpreted as a fictitious device.

From (12), $\mathbf{Y} \in \mathbb{C}^{T \times M}$ is a noisy compressed measurement of \mathbf{X} . It then follows that the JADD task is to recover \mathbf{X} from \mathbf{Y} with the knowledge of \mathbf{S} by using some sparsity-promoting operation, $f(\cdot)$, resulting in an estimate of \mathbf{X} as $\hat{\mathbf{X}} = f(\mathbf{Y}; \mathbf{S})$. From this view point, the efficacy of $f(\cdot)$ is inherently improved by optimizing \mathbf{S} . To this end, we propose an algorithm for generating message sequences \mathbf{S} for MTDs in Section IV-B, while the formal JADD problem and its algorithmic solutions are presented in Section V.

B. Joint Generation of eMBB Pilots and MTD Sequences

Like motivated in Section III-A, successful coexistence of eMBB and MTC traffic requires that each pilot sequence ψ_e be orthogonal to the data of the MTDs in the first L symbol slots. Consistent with this requirement, we propose a joint generation of S and $\{\psi_e\}$.

First, we handle the assignment of the pilot sequences to the E eMBB devices. We generate L orthogonal sequences $[\mathbf{c}_1, \mathbf{c}_2, \cdots, \mathbf{c}_L] \in \mathbb{C}^{L \times L}$ using a complex-valued Hadamard matrix, whose columns and rows are mutually orthogonal, i.e., $\mathbf{c}_i^H \mathbf{c}_j = 0, \forall i \neq j$. Then, without loss of generality, we let $\psi_1 = \mathbf{c}_1, \psi_2 = \mathbf{c}_2, \cdots, \psi_E = \mathbf{c}_E$.

²Such sequences are basically quadrature amplitude modulation (QAM) symbols.

Once $\{\psi_e\}$ are assigned to the E eMBB devices, then there are L-E orthogonal sequences remaining to be allocated to the MTDs for the first L symbol slots. To facilitate the presentation, we decompose each message sequence of the n-th MTD as $\mathbf{s}_n^q = \begin{bmatrix} (\mathbf{v}_n)^T, (\mathbf{u}_n^q)^T \end{bmatrix}^T, \ q = 1, \cdots, Q,$ where $\mathbf{v}_n \in \mathbb{C}^{L \times 1}$ and $\mathbf{u}_n^q \in \mathbb{C}^{(T-L) \times 1}$ are the message (sub)sequences for slots $\{1, \cdots, L\}$ and $\{L+1, \cdots, T\}$, respectively. Note that the message sequences of the n-th MTD, $\mathbf{s}_n^q, \ q = 1, \cdots, Q$, share the same "header" \mathbf{v}_n , while their second parts \mathbf{u}_n^q are unique. Next, we address the design of each $\mathbf{v}_n, \ n \in \mathcal{N}$.

Given that $L - E \ll N$, it is not feasible to allocate orthogonal sequences to each MTD to create \mathbf{v}_n , $n \in \mathcal{N}$. In addition, the requirement that $\{\mathbf{v}_n\}$ has to be orthogonal to $\{\psi_e\}$ makes it necessary to reuse the remaining L-E orthogonal pilot sequences for multiple MTDs. However, this poses a risk of possible high correlations between the pilot sequences $\{\mathbf{v}_n\}$. Such highly correlated pilot sequences can lead to ambiguities during identification of the MTDs by means of mutual interference. Evidently, these ambiguities result in degradation in the performance of the receiver. To avert this challenge, we devise a pilot design strategy that can mitigate the mutual interference between the MTDs by maintaining high incoherence between each v_n . We do this as follows. Let $\mathcal{B} = \{\mathbf{c}_{E+1}, \cdots, \mathbf{c}_L\}$ be the set of the L - E remaining orthogonal sequences after assigning $\{\psi_e\}$ to the eMBB devices. The sequence \mathbf{v}_n of the n-th MTD is formed by randomly selecting a subset of orthogonal sequences in \mathcal{B} which are then linearly combined using random weights.³ More precisely, let $\pi_n = \{\pi_n(1), \dots, \pi_n(z)\}$ be a collection of indices associated with the random sequence selection, where $\pi_n(l) \in \{E+1,\ldots,L\}$. Here, z < L is a parameter that adjusts how many sequences each MTD can combine. Note that as z increases, more orthogonal columns are combined and as such, more highly correlated pilot sequences are generated. We address this by minimizing the probability that two devices have the same v_n , hence ensuring that each MTD can be identified without ambiguity. To achieve this, we fix a reasonable maximum collision probability [8] and find the minimum value of z that attains this probability. Hence, we solve an integer problem

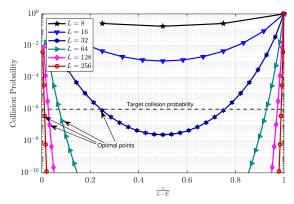
$$\underset{z \in \{1,2,3,\ldots\}}{\text{minimize}} z
\text{subject to } \frac{1}{\binom{L-E}{z}} \le \chi, \tag{14}$$

where χ is the target collision probability.⁴

The problem (14) does not have a closed-form solution. We therefore exhaustively search over possible values of z, and pick the minimum value of z that satisfy the collision probability constraint. Note that the search is done simply over the positive integers and is thus of low complexity. Fig. 2 illustrates the collision probability as a function of z, for E=4. The values of z that solve (14) for the targeted collision

 3 Power normalization of the entire message sequence \mathbf{s}_n^q is done later.

⁴It is important to note that the value of χ is high for small L, and thus impractical to set similar values of χ for all values of L. For example, for L=8, the lowest achievable collision probability is $\chi=0.1$. In this case, z is set to any value below L-E. For $L\geq 32$, a common χ can be used.



Collision probability as a function of z for different pilot lengths.

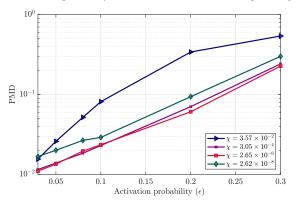


Fig. 3. PMD as a function of $\epsilon,$ for different values of χ using EM-SBL, PFA $=10^{-3},\,L=32.$

probability are marked. Note that for fixed L, different values of z yield different collision probabilities (χ). In Fig. 3 we quantify the impact of χ on the receiver's ability to detect the MTDs. This is done by evaluating the PMD as a function of χ and the average activation probability (ϵ), for PFA = 10^{-3} using SBL.5 In the figure, the lowest PMD is reported for $\chi = 2.65 \times 10^{-6}$, while the worst is for $\chi = 3.75 \times 10^{-2}$. We also note that, even though $\chi = 2.62 \times 10^{-8}$ is the lowest collision probability for L=32, its performance is worse than that of $\chi = 2.65 \times 10^{-6}$. This is so because, to achieve $\chi = 2.62 \times 10^{-8}$ the value of z has to be set to $\frac{L-E}{2}$, hence resulting in more correlated $\{\mathbf{v}_n\}$.

Finally, the n-th MTD is assigned \mathbf{v}_n by combining a collection of sequences $\mathcal{B}_n=\{\mathbf{c}_{\pi_n(1)},\cdots,\mathbf{c}_{\pi_n(z)}\}\subseteq\mathcal{B}$ as

$$\mathbf{v}_n = \sum_{l=1}^z \vartheta_{n,l} \mathbf{c}_{\pi_n(l)},\tag{15}$$

where $\vartheta_{n,l}$, $l=1,\ldots,z$, are non-negative combining weights. To conclude, by constructing \mathbf{v}_n as given in (15), we ensure the required orthogonality by having $\mathbf{v}_n^{\mathrm{T}} \boldsymbol{\psi}_e = 0, \forall n \in$ $\mathcal{N}, \forall e \in \mathcal{E}$. Next, we present the optimization of the second part of the sub-sequences of each MTD.

To further enhance the JADD of the MTDs, sub-sequences (messages) \mathbf{u}_n^q , $q = 1, \dots, Q$, of a device n are chosen such that they maintain minimal cross-correlation among one another. Our proposed sequence optimization is presented in **Algorithm** 1. In Line 1, the algorithm is initialized by a matrix $\tilde{\mathbf{U}}_n \in \mathbb{C}^{\kappa^{T-L} \times (T-L)}$, which contains all possible candidate

Algorithm 1 Generation of Messages \mathbf{u}_n^q , $q = 1, \dots, Q$ for Each MTD $\,n\,$

1 Input: A matrix of all possible messages

Input: A matrix of all possible messages
$$\tilde{\mathbf{U}}_n = [\tilde{\mathbf{u}}_n^1, \tilde{\mathbf{u}}_n^2, \cdots, \tilde{\mathbf{u}}_n^{\kappa^{T-L}}]^{\mathrm{T}} \in \mathbb{C}^{\kappa^{T-L} \times (T-L)}$$

2 Compute $\Theta = |\tilde{\mathbf{U}}_n^{\mathrm{T}} \tilde{\mathbf{U}}_n|$.

3 For $q = 1, \dots, Q$:

4
$$\{i^*, j\} = \underset{i,j \in \{1, 2, \dots, \kappa^{T-L}\}, \ i > j}{\arg \min} \Theta_{i,j}$$

 $\begin{array}{ll} \mathbf{5} & \mathbf{u}_n^q = \tilde{\mathbf{U}}_{n,i^*} \\ \mathbf{6} & \mathrm{Set} \ \Theta_{i^*,j} = \infty \ \mathrm{for \ all} \ j = \{1,2,\ldots,\kappa^{T-L}\}. \end{array}$

7 End for

sequences in its rows, generated from the modulation alphabet of order κ . In Line 2, the cross-correlation matrix Θ is computed, which captures the amount of correlation between any pairs of candidate sequences in U_n . Subsequently, the iterative procedure in Lines 4–6 utilizes Θ to assign unique sequences (i.e., rows of U_n) that yield the minimal cross-correlation. Line 4 gives the i^* -th and j-th rows that are least correlated. In Line 5, the q-th sub-sequence of MTD n is assigned based on the index i^* , i.e., $\mathbf{u}_n^q = \mathbf{U}_{n,i^*}$. Line 6 prevents reuse of the i^* -th sequence of U_n . The complexity of the proposed algorithm is $\mathcal{O}\left(\left(\frac{(\kappa^{T-L})(\kappa^{T-L}-1)}{2}\right)^2+(T-L)\kappa^{T-L}\right)$. Evidently, this is a high complexity algorithm. However, since MTDs generally have constant messages, the algorithm can be run once and only updated when a new device is added to the network.

V. SPARSE SIGNAL RECOVERY ALGORITHMS FOR JADD

To perform JADD after employing the SIC of the decoded eMBB signals, it should be noted that the effective channel matrix X in (13) is strictly (row-)sparse and can be recovered using SSR techniques for a multiple measurement vector (MMV) problem. In our problem, we note the following special structures of X: i) the rows of X are sparse as shown in (13), and ii) each D_n has at most one non-zero element in its diagonal, hence imposing a restriction that at most one row of X_n is non-zero. Taking this structure into consideration, the canonical form for the JADD problem can be formulated as

minimize
$$\frac{1}{2} \|\mathbf{Y} - \mathbf{S}\mathbf{X}\|_F^2 + \mu \|\mathbf{X}\|_{2,0}$$
 (16a) subject to $\operatorname{Rank}(\mathbf{D}_n) \le 1, \forall n \in \mathcal{N},$ (16b)

subject to
$$\operatorname{Rank}(\mathbf{D}_n) \le 1, \forall n \in \mathcal{N},$$
 (16b)

where $\mathbf{X}_{2,0} = \left\| \left\| \mathbf{x}_{11} \right\|_2, \cdots, \left\| \mathbf{x}_{NQ} \right\|_2 \right\|_0$ enforces the sparsity along the rows of X and $\mu > 0$ is a regularization parameter. However, we note that the problem (16) is non-convex and thus hard to solve. The non-convexity arises due to the fact that i) the objective function (16a) gives rise to an ℓ_0 -norm minimization problem, which is generally NP-hard [52], [53], and ii) the rank constraint⁶ (16b) is non-convex.

To provide solution to problem (16), the JADD problem is solved in two steps. First, we consider tractable solutions to the problem (16a) by neglecting constraint (16b). Thereafter,

⁵The details of SBL will be presented later in Section V.

⁶In this work, we do not pursue for a tractable (convex) penalty function to incorporate the rank constraint into the optimization process. We instead use a two-step simplification which incorporates the rank constraint by hardthresholding.

TABLE II COMPUTATIONAL COMPLEXITY FOR DECODING USING DIFFERENT SSR TECHNIQUES

| Algorithm | Number of complex operations in each iteration | $\mathcal{O}(\cdot)$ |
|---|---|--|
| $egin{array}{c} AMP \\ \ell_{2,1}\text{-}ADMM \\ EM\text{-}SBL \\ SOMP \end{array}$ | $ \begin{aligned} NQTM + NQTM + NMQ + M \\ MTNQ + MN^2Q^2 \\ 2M^3N^2Q^2T + M^2T^2 + NQM^2T \\ (2T+1)MNQ + TM^2 + (M+1)T \end{aligned} $ | $ \begin{array}{c c} \mathcal{O}(NQTM) \\ \mathcal{O}(MN^2Q^2 + MTNQ) \\ \mathcal{O}(N^2Q^2M^3T + M^2T^2) \\ \mathcal{O}(TMNQ) \end{array} $ |

an estimate of ℓ_2 -norms of each row of $\hat{\mathbf{X}}$ is computed at the BS as

$$\bar{\mathbf{x}} = [\|\hat{\mathbf{x}}_{11}\|_2, \|\hat{\mathbf{x}}_{12}\|_2, \cdots, \|\hat{\mathbf{x}}_{nq}\|_2, ..., \|\hat{\mathbf{x}}_{NQ}\|_2]^{\mathrm{T}}.$$
 (17)

Let $\bar{\mathbf{x}}_n = [\|\hat{\mathbf{x}}_{n1}\|_2, \cdots, \|\hat{\mathbf{x}}_{nq}\|_2, ..., \|\hat{\mathbf{x}}_{nQ}\|_2]^T \in \mathbb{R}^{Q \times 1}$ be the norms of all the Q rows corresponding to the $n-{\rm th}$ MTD. The constraint (16b) is incorporated by thresholding⁷ the maximum entry of $\bar{\mathbf{x}}_n$ using ζ . Hence, the estimated sequence transmission indicator for each q-th sequence is

$$\hat{\alpha}_n^q = \begin{cases} 1, & \text{if } \max\{\bar{\mathbf{x}}_n\} \ge \zeta \\ 0, & \text{otherwise} \end{cases}$$
 (18)

Given a potentially massive number of MTDs and that each can be allocated more than one message sequence, the problem of solving for X is high-dimensional. As a remedy, we exploit computationally efficient iterative SSR procedures⁸ to solve the problem. The iterative procedures will perform the task of the operation $\hat{\mathbf{X}} = f(\mathbf{Y}; \mathbf{S})$, thus solving (16) approximately. In particular, the AMP algorithm [8], [21], [54], the ADMM based $\ell_{2,1}$ -minimization algorithm [44], [55], EM-SBL [56] and SOMP [57] are discussed next. Moreover, since a typical 5GB cellular network is composed of a massive number of MTDs coexisting with eMBB devices, then the computational complexity of the algorithms running at the BS is of critical importance as it influences power consumption and contributes to the carbon footprint. Table II presents a summary of the complexity of each SSR algorithm.

A. Solution via Approximate Message Passing (AMP)

The AMP utilised in this work is based on the Bayesian denoiser [8], [21], [54]. From statistical point of view, AMP enforces sparsity by treating each row of X as a vector independently generated from the distribution

$$p(\mathbf{x}_{nq}) = (1 - \xi)\delta_0(\mathbf{x}_{nq}) + \xi \mathcal{CN}(\mathbf{x}_{nq}; \mathbf{0}, \gamma_n \mathbf{I}), \quad (19)$$

where $\delta_0(\mathbf{x}_{nq})$ is the Dirac delta function defined as

$$\delta_0(\mathbf{x}_{nq}) = \begin{cases} \infty, & \text{if } \mathbf{x}_{nq} = \mathbf{0} \\ 0, & \text{otherwise} \end{cases}$$
 (20)

and satisfying $\int_{\mathbf{x}_{nq}} \delta_0(\mathbf{x}_{nq}) d\mathbf{x}_{nq} = 1$. From (19), $\mathbf{x}_{nq} = \mathbf{0}$ with probability $1 - \xi$ and $\mathbf{x}_{nq} \sim$ $\mathcal{CN}(0, \gamma_n \mathbf{I})$ with probability ξ . Based on this prior distribution, the AMP procedure utilises Y to find the estimate \hat{X} that minimizes the mean squared error (MSE)

$$MSE = \mathbb{E}_{\mathbf{X},\mathbf{Y}} \left\| \hat{\mathbf{X}}(\mathbf{Y}) - \mathbf{X} \right\|_{2}^{2}.$$
 (21)

Algorithm 2 AMP Decoding

Input:
$$\mathbf{Y}, \Delta, \eta$$
1 Initialization: $\hat{\mathbf{X}}^0 = \mathbf{0}, \mathbf{R}^0 = \mathbf{Y}, t = 0$
2 repeat
3 $\hat{\mathbf{x}}_{nq}^{t+1} = \eta((\mathbf{R}^t)^{\mathrm{H}}\mathbf{s}_n^q + \hat{\mathbf{x}}_{nq}^t), \forall n, \forall q$
4 $\mathbf{R}^{t+1} = \mathbf{Y} - \mathbf{S}\mathbf{X}^{t+1} + \frac{NQ}{T}\langle \eta'((\mathbf{R}^t)^{\mathrm{H}}\mathbf{s}_n^q + \hat{\mathbf{x}}_{nq}^t) \rangle$
5 $\mathbf{\Sigma}^{t+1} = \frac{\sigma^2 \mathbf{I}}{T\rho_n^{\mathrm{DL}}} + \frac{NQ}{T}\mathbb{E}(\mathbf{e}\mathbf{e}^{\mathrm{H}})$
6 $\mathbf{t} = t+1$
7 until $\|\mathbf{R}^{t+1} - \mathbf{R}^t\|_F < \Delta$;
Output: $\hat{\mathbf{X}} = \mathbf{X}^t$

Algorithm 2 presents details of the minimization steps of (21). Line 1 is the initialization step, where the estimate $\hat{\mathbf{X}}^t \in$ $\mathbb{C}^{NQ \times M}$ and residual $\mathbf{R}^t \in \mathbb{C}^{T \times M}$ at the iteration index tare set to zero. The iterative procedure is repeated between Lines 2 and 6 until convergence. Line 3 computes the current estimate $\hat{\mathbf{x}}_{nq}^{t+1}$ using the MMSE denoising function defined

$$\eta(\hat{\mathbf{x}}_{nq}^t, \mathbf{\Sigma}) = \frac{\gamma_n (\gamma_n \mathbf{I} + \mathbf{\Sigma})^{-1} \hat{\mathbf{x}}_{nq}^t}{1 + \frac{1 - \xi}{\varepsilon} \delta(\hat{\mathbf{x}}_{nq}^t) \det(\mathbf{I} + \gamma_n \mathbf{\Sigma}^{-1})}, \quad (22)$$

where $\eth(\hat{\mathbf{x}}_{nq}^t) = \exp(-(\hat{\mathbf{x}}_{nq}^t)^{\mathrm{H}} \mathbf{\Sigma}^{-1} (\hat{\mathbf{x}}_{nq}^t) + (\hat{\mathbf{x}}_{nq}^t)^{\mathrm{H}} (\gamma_n \mathbf{I} + \mathbf{\Sigma})^{-1} \hat{\mathbf{x}}_{nq}^t)$. Line 4 computes the residual and η' is the element-wise first order derivative of η , hence it is a diagonal matrix for each \mathbf{x}_{nq} . The $\langle \rangle$ operator computes the average over all the NQ matrices. It can be observed that (22) depends on Σ , which is referred to as the state evolution [21]. This is a metric that measures the average MSE in Line 5, where $\mathbf{e} = \eta(\mathbf{x}_{nq} + (\mathbf{\Sigma}^t)^{\frac{1}{2}} \boldsymbol{\nu}) - \mathbf{x}_{nq}$, and $\boldsymbol{\nu} \sim \mathcal{CN}(\mathbf{0}, \mathbf{I}) \in \mathbb{C}^{M \times 1}$ is a random error independent of \mathbf{x}_{nq} .

B. Solution via ADMM Based $\ell_{2,1}$ -Minimization

The design of the AMP denoising function described in Section V-A depends heavily on the fact that the large scale fading coefficients γ_n , $n = 1, \dots, N$, and activation probability ϵ are known at the BS. However, if such information is not available at the BS, for instance, when a device is not active for a long time, mixed-norm minimization approaches [58] constitute a viable solution as they are insensitive to the prior distribution. In practice, the most commonly used mixed-norm

⁷We select the threshold based on the ROC. Precisely, we select a PFA from the ROC and use the threshold corresponding to this PFA value.

⁸In the present work, where our main focus is to lay foundation to the framework enabling coexistence of eMBB and MTC traffic, we do not tailor and optimise the SSR algorithms specifically to the underlying problem but merely exploit existing solutions. The design of more sophisticated SSR algorithms, which do not rely on the two-step procedure to neglect the rank constraint in the iterative optimization, is left for future work.

minimization approach is the $\ell_{2,1}$ -norm minimization, given as

$$\underset{\mathbf{X}}{\text{minimize}} \frac{1}{2} \|\mathbf{Y} - \mathbf{S}\mathbf{X}\|_F^2 + \mu \|\mathbf{X}\|_{2,1}, \qquad (23)$$

where $\mathbf{X}_{2,1} = \|\|\mathbf{x}_{11}\|_{2}, \dots, \|\mathbf{x}_{NQ}\|_{2}\|_{1}$. Note that the problem (23) is convex and can be solved optimally using standard convex optimization method and solvers such as cvx [45]. However, since the expected number of devices is high in MTC, this approach is rendered highly inefficient.

Motivated by the need for a computationally efficient solution to (23), we next present an iterative solution via an ADMM framework, where the update equations are in closedform. First, we introduce an auxiliary variable $\mathbf{Z} \in \mathbb{C}^{NQ \times M}$ and rewrite (23) as

minimize
$$\frac{1}{2} \|\mathbf{Y} - \mathbf{S}\mathbf{Z}\|_F^2 + \mu \|\mathbf{X}\|_{2,1}$$
 (24a) subject to $\mathbf{Z} = \mathbf{X}$. (24b)

subject to
$$\mathbf{Z} = \mathbf{X}$$
. (24b)

Subsequently, the augmented Lagrangian associated with problem (24) is given as

$$\mathcal{L}(\mathbf{X}, \mathbf{Z}, \mathbf{\Lambda}) = \frac{1}{2} \|\mathbf{Y} - \mathbf{S}\mathbf{Z}\|_F^2 + \mu \|\mathbf{X}\|_{2,1} + \frac{\rho}{2} \|\mathbf{S} - \mathbf{Z} + \frac{\mathbf{\Lambda}}{\rho}\|_F^2,$$
(25)

where $\Lambda = [\lambda_{1,1}, \cdots, \lambda_{1,Q}, \cdots, \lambda_{N,1}, \cdots, \lambda_{N,Q}]^{\mathrm{T}} \in \mathbb{C}^{NQ \times M}$ is the matrix of ADMM dual variables and ρ is a positive parameter that controls the convergence speed of ADMM [44]. The solution to problem (24) via ADMM is achieved by sequentially updating $(\mathbf{Z}, \mathbf{X}, \mathbf{\Lambda})$ as follows

$$\mathbf{Z}^{t+1} := \min_{\mathbf{Z}} \frac{1}{2} \|\mathbf{Y} - \mathbf{S}\mathbf{Z}\|_{F}^{2} + \frac{\rho}{2} \|\mathbf{X}^{t} - \mathbf{Z} + \frac{1}{\rho} \mathbf{\Lambda}^{t}\|_{F}^{2},$$
(26)

$$\mathbf{X}^{t+1} := \min_{\mathbf{X}} \mu \|\mathbf{X}\|_{2,1} + \frac{\rho}{2} \|\mathbf{X} - \mathbf{Z}^{t+1} + \frac{1}{\rho} \mathbf{\Lambda}^{t} \|_{F}^{2}, \quad (27)$$

$$\mathbf{\Lambda}^{t+1} := \mathbf{\Lambda}^t + \rho(\mathbf{X}^{t+1} - \mathbf{Z}^{t+1}). \tag{28}$$

The ADMM solution is detailed in **Algorithm 3**. Step 3 is the update for **Z**. It is is obtained by setting the derivative of the convex objective function (26) to zero and solving for **Z**. The X-update in Line 5 is computed using the soft-thresholding operator [44], by decoupling (27) into NQ convex subproblems (for $n = 1, \dots, N$ and $q = 1, \dots, Q$) as

$$\mathbf{x}_{nq}^{t+1} := \min_{\mathbf{x}_{nq}} \mu \|\mathbf{x}_{nq}\|_{2} + \frac{\rho}{2} \|\mathbf{x}_{nq} - \mathbf{z}_{nq}^{t+1} + \frac{1}{\rho} \lambda_{nq}^{t} \|_{F}^{2}.$$
(29)

C. Solution via Expectation-Maximization Sparse Bayesian Learning

Sparse Bayesian learning (SBL), an important family of Bayesian SSR algorithms, recovers a sparse vector through a hierarchical signal prior model. The key is to introduce realvalued hyperparameters, $\tilde{\alpha} = \{\alpha_{nq}\gamma_n\}_{n \in \mathcal{N}, q=1,\dots,Q}$, which represent the (co)variance of each Gaussian channel $\{\tilde{\mathbf{g}}_n\}$. The main task in SBL is to estimate the sparse vector $\tilde{\alpha}$, which consequently reveals the underlying sequence transmission indicator α . In SBL, for a given $\tilde{\alpha}$, the signal estimate is given as the MMSE estimate [13], $\hat{\mathbf{X}} = \mathbb{E}[\mathbf{X}|\mathbf{Y}, \tilde{\boldsymbol{\alpha}}]$, which is linear due to Gaussianity (see Line 3 in Algorithm 4); here,

Algorithm 3 ADMM Decoding

Input: Y, Δ

```
1 Initialisation: \mathbf{X}^0 = \mathbf{0}, \, \mathbf{Z}^0 = \mathbf{0}, \, \mathbf{\Lambda}^0 = \mathbf{0}, \, t = 0
                       \mathbf{Z}^{t+1} = \left( 
ho \mathbf{X}^t + \mathbf{\Lambda}^t + \mathbf{Y}^T \mathbf{S} \right) \left( \mathbf{S}^T \mathbf{S} + 
ho \mathbf{I}_{NQ} \right)^{-1}
             \mathbf{z}^{t} = (\rho \mathbf{A}^{t} + \mathbf{A}^{t} + \mathbf{Y}^{t} \mathbf{S}) (\mathbf{S}^{t} \mathbf{S} + \mathbf{c}_{nq}^{t} = \mathbf{z}_{nq}^{t+1} - \frac{1}{\rho} \boldsymbol{\lambda}_{nq}, \forall q, \forall n
\mathbf{x}_{nq}^{t+1} = \frac{\max\{\mathbf{0}, \|\mathbf{c}_{nq}^{t}\|_{2} - \frac{\mu}{\rho}\}\mathbf{c}_{nq}^{t}}{\|\mathbf{c}_{nq}^{t}\|_{2}}, \forall q, \forall n
\boldsymbol{\Lambda}^{t+1} = \boldsymbol{\Lambda}^{t} + \rho (\mathbf{X}^{t+1} - \mathbf{Z}^{t+1})
8 until \|\mathbf{Z}^{t+1} - \mathbf{Z}^t\|_F < \Delta;
        Output: \hat{\mathbf{X}} = \mathbf{Z}^t
```

Algorithm 4 EM-SBL Decoding

Input:
$$\mathbf{Y}, \Delta, \sigma^2$$
1 Initialization: $\mathbf{X}^0 = \mathbf{0}, \ \tilde{\alpha} = \mathbf{1}_{NQ \times 1}, \ t = 0$
2 repeat
3
$$\begin{vmatrix} \mathbf{X}^t = \tilde{\mathbf{\Gamma}} \mathbf{S}^T \left(\sigma^2 \mathbf{I} + \mathbf{S} \tilde{\mathbf{\Gamma}} \mathbf{S}^T \right)^{-1} \mathbf{Y} \\ \mathbf{F}^t = \left(\tilde{\mathbf{\Gamma}}^{-1} + \frac{1}{\sigma^2} \mathbf{S}^T \mathbf{S} \right)^{-1} \\ \tilde{\alpha} = \frac{1}{M} \left\| \mathbf{x}_{nq}^t \right\|_2^2 + \mathbf{F}_{ii}, \ i = \{1, 2, \cdots, NQ\}, \forall n, \forall q \} \\ t = t + 1 \\ \mathbf{7} \ \ \mathbf{until} \ \frac{\left\| \mathbf{X}^{t+1} - \mathbf{X}^t \right\|_F}{\left\| \mathbf{X}^t \right\|_F} < \Delta; \\ \mathbf{Output:} \ \hat{\mathbf{X}} = \mathbf{X}^t$$

 $\tilde{\Gamma} = \operatorname{diag}\{\tilde{\alpha}\}$. The estimate for $\tilde{\alpha}$ is found via the Type II maximum a posteriori probability (MAP) estimation as

$$\begin{split} \tilde{\boldsymbol{\alpha}} &= \operatorname*{argmax}_{\tilde{\boldsymbol{\alpha}}} \log p(\tilde{\boldsymbol{\alpha}}|\mathbf{Y}) \\ &= \operatorname*{argmin}_{\tilde{\boldsymbol{\alpha}}} T \log |\boldsymbol{\Sigma}_{\mathbf{y}}| + \operatorname{Tr}\left(\boldsymbol{\Sigma}_{\mathbf{y}}^{-1}\mathbf{Y}\mathbf{Y}^{\mathsf{H}}\right) - p(\tilde{\boldsymbol{\alpha}}), \ (30) \end{split}$$

where $\Sigma_{\mathbf{y}} = \sigma^2 \mathbf{I} + \mathbf{S} \tilde{\mathbf{\Gamma}} \mathbf{S}^H$ is the covariance matrix⁹ of the signal remaining after SIC of eMBB signals; $p(\tilde{\alpha})$ is the sparsity-promoting prior distribution of the hyperparmeter. In this work, non-informative $p(\tilde{\alpha})$ is used, hence it has no impact in the minimization.

We solve (30) via expectation-maximization (EM) [13], hence the name EM-SBL. The iterative solution is presented in Algorithm 4. Line 3 updates the estimate of X, whereas Line 5 updates the sparsity-promoting hyperparameter.

D. Solution via SOMP

The SOMP algorithm [46], [59] identifies the non-zeros entries of the sparse matrix X by iteratively selecting the columns of S that have the highest correlation with the residual R at each step. It is presented as Algorithm 5. Initially, the residual \mathbf{R} is set to be equal to the version of \mathbf{Y} that remains after SIC of the eMBB signals. Line 3 computes the correlation between S and the current residual, while Line 4 selects the column of S that has the highest correlation with R. These columns are accumulated in \mathcal{H} in Line 5. To avoid repetition,

⁹This covariance matrix should be dependent on the accuracy of SIC through \boldsymbol{w}_d . Since it is impractical to know the accuracy of SIC, we assume the best case scenario of SIC.

in Line 7, the selected columns' contributions are removed from Y, thus leaving a residual that is orthogonal to the previously selected columns.

Algorithm 5 SOMP Decoding Input: \mathbf{Y} , Δ 1 Initialization: $\hat{\mathbf{X}}^0 = \mathbf{0}$, $\mathbf{R}^0 = \mathbf{Y}$, t = 0, $\mathcal{H}^{[0]} = \emptyset$ 2 repeat 3 $\left| \begin{array}{ccc} \mathcal{G}^t & = \mathbf{S}^H \mathbf{R}^{t-1} \\ \mathbf{4} & j^t & = \operatorname{argmax}_j \left\{ \frac{\left\| \mathcal{G}_j^t \right\|_1}{\left\| \mathbf{S}_j \right\|_2} \right\} \\ \mathbf{5} & \mathcal{H}^t & = \mathcal{H}^{t-1} \cup j^t \\ \mathbf{6} & \mathbf{X}_{[\mathcal{H}^t]}^t & = \mathbf{S}_{[\mathcal{H}^t]}^t \mathbf{Y} \\ \mathbf{7} & \mathbf{R}^t & = \mathbf{Y} - \mathbf{S} \mathbf{X}^t \\ \mathbf{8} & t = t+1 \\ \mathbf{9} & \mathbf{until} & \frac{\left\| \mathbf{X}^t - \mathbf{X}^{t-1} \right\|_F}{\left\| \mathbf{X}^t \right\|_F} < \Delta; \\ \mathbf{Output:} & \hat{\mathbf{X}} & = \mathbf{X}^t \end{array}$

VI. NUMERICAL RESULTS AND DISCUSSIONS

In this section, we present numerical results to show the performance of our proposed framework in terms of the average outage probability, sequence detection accuracy, and channel estimation accuracy.

A. Simulation Setup

We consider a single-cell network of radius 250 m, where the BS serves N=1000 MTDs and E=4 eMBB devices, all randomly placed in the cell area. The path-loss for each device is computed as a function of the device's distance d_i , $i \in \{\mathcal{E} \cup \mathcal{N}\}$, from the BS. We adopt a power control mechanism which ensures that the average received power is the same for all the transmitted messages, irrespective of the device's position. Since the large scale parameters are known at the BS, each MTD transmits with power

$$p_n^{\rm UL} = \frac{p^{\rm max} \gamma_{\rm min}}{\gamma_n},\tag{31}$$

where γ_{\min} is the large scale effect at the edge of the cell and p^{\max} is the maximum allowable power for each MTD. Then, the average received SNR corresponding to the n-th MTD is given by

$$SNR_n = \frac{p^{\max} \gamma_{\min}}{\sigma^2}.$$
 (32)

With a similar analogy, the average received SNR for the e-th eMBB device is given by

$$SNR_e = \frac{\rho^{\max} \beta_{\min}}{\sigma^2}.$$
 (33)

The numerical results are obtained over 10^3 channel realizations. A summary of simulation parameters is provided in Table III.

B. Performance Metrics

To evaluate the eMBB performance achieved under the proposed solutions, we analyze the average outage probability of the eMBB devices. We mimic a practical procedure by

TABLE III
SIMULATION PARAMETERS

| Parameter | Value |
|-------------------------------------|-------------------------------------|
| Path loss for distance (km) | $130+37.6\log_{10}(d_i) \text{ dB}$ |
| Bandwidth | 20 MHz |
| Noise power (σ^2) | $2 \times 10^{-13} \text{ W}$ |
| Maximum uplink transmission power | 0.1 W |
| Number of bits (g) | 128 |
| Symbol duration (T_s) | $16 \mu s$ |
| eMBB pilot length (L) | 32 |
| Coherence interval (T) | 256 |
| Cell radius | 250 m |
| Number of MTDs (N) | 1000 |
| Number of eMBB devices (E) | 4 |
| Number of BS antennas (M) | 32 |
| Activation probability (ϵ) | 0.01 |
| SNR_e | 25 dB |
| SNR_n | 5 dB |
| Error tolerance (Δ) | 10^{-4} |
| Number of messages (Q) | 2 |
| Collision probability (χ) | 10^{-6} |

assuming that an e-th eMBB device is successfully decoded if Γ_e is greater than a certain threshold [60]. We define this threshold as $2^r - 1$, where

$$r = \frac{b}{(T - L)T_s} \tag{34}$$

is the transmit data rate in bits per channel use (bpcu), b and T_s are the number of bits and symbol time, respectively. Therefore, the average outage probability 10 of the eMBB devices is defined by

$$P_{out} = \Pr(\Gamma_e < 2^r - 1). \tag{35}$$

For the MTC network, we use the receiver operating characteristics (ROC) to quantify the inherent trade-offs related to the probability of miss detection (PMD) and probability of false alarm (PFA). It is worth highlighting that PMD and PFA are computed at the sequence level. For example PMD is the probability of missing a message rather than an active MTD as conventionally done in computing ROC [8]. Numerically, the PMD and PFA are respectively computed as

$$PMD = \mathbb{E}\left(\frac{\sum_{i=1}^{NQ} \max(0, \alpha_i - \hat{\alpha_i})}{|\mathcal{K}|}\right)$$
(36a)

$$PFA = \mathbb{E}\left(\frac{\sum_{i=1}^{NQ} \max(0, \hat{\alpha}_i - \alpha_i)}{NQ - |\mathcal{K}|}\right).$$
 (36b)

We also evaluate the normalized mean squared error (NMSE) of the channel estimates. This measures the relative error in the channel estimate and hence defined for the eMBB devices and MTDs as

$$NMSE_{i} = \mathbb{E}_{i} \left(\frac{\left\| \mathbf{h}_{i} - \hat{\mathbf{h}}_{i} \right\|^{2}}{\left\| \mathbf{h}_{i} \right\|^{2}} \right), i \in \mathcal{E} \cup \mathcal{K}.$$
 (37)

Even though non-coherent detection does not require explicit CSI, we found it necessary to reveal the explicit performance of the SSR algorithms in the identification of the non-zero rows of X by using (37). This serves as a litmus test because performance achieved using this metric is not subject to external settings. On the other hand, detection and decoding evaluated by PMD and PFA are normally subject to how well a threshold is set.

¹⁰Given that the eMBB devices are exposed to similar conditions, their average outage probability is the same as for one eMBB device.

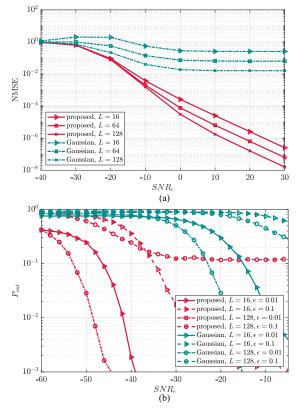


Fig. 4. (a) Average channel estimation NMSE as a function of SNR_e and L (left) (b) Average eMBB outage probability as a function of SNR_e and ϵ for different L (right).

C. Performance of the eMBB

Fig. 4 shows the performance of the eMBB devices in the presence of MTC traffic. Specifically, Fig. 4(a) shows the channel estimate performance as a function of the average SNR and the pilot length. We have used Gaussian pilot sequences [8], [20], [21], [22] as a benchmark to show the superiority of our proposed framework. On average, results evince that increasing both the average SNR (by increasing ρ_e) and pilot lengths of the eMBB devices improves performance. These results are expected since an increase in pilot length corresponds to longer training, which reduces estimation errors. Similarly, higher transmission powers encourage predominance of the signal over low power interference and noise, thus, improving performance. A superficial analysis of these results can give the impression that longer pilot length (for the eMBB devices) guarantee a favourable coexistence with the MTDs. However, it can be quite the opposite. To assess this, Fig. 4(b) shows the average outage probability of the eMBB devices as a function of the activation probabilities (ϵ) of the MTDs and the pilot lengths of the eMBB devices. For fixed L, it is observable that higher outage probability occurs with $\epsilon = 0.1$ than with $\epsilon = 0.01$. Also, it can be noted that for fixed $\epsilon = 0.1$, the outage probability is higher for L=128 than for L=16. It is apparent that these two factors, i.e., increased activity and increased pilot lengths negatively impact the network performance by increasing the outage probability of the eMBB devices. Their impact can be interpreted using the necessary condition for decoding data from eMBB devices as detailed in (35). Explicitly, we note that an increased ϵ probabilistically

increases $|\mathcal{K}|$, which increases interference and thus reduces the SINR (Γ_e) . Similarly, increasing L leads to a higher transmission rate (r) and thus increases the threshold required for successfully decoding eMBB signals. Nevertheless, both lead to the violation of the required condition to successfully decode the data sent by eMBB devices. In turn, this reduces the SIC capability, which results in the eMBB signals causing stronger interference to the MTDs during the SSR phase. It is worth noting that such strong interference reduces the BS' ability to decode data from the MTDs, as will be seen next. For the remainder of this work, we only present results using the proposed pilot sequences as it performs better than the benchmark.

D. Performance of the MTDs

Fig. 5 shows the performance of decoding the MTDs in terms of the NMSE as a function of the average SNR and activation probability (ϵ) . In all the cases, we observe that the NMSE starts decreasing with increasing SNR_n until reaching a point of inflection where the NMSE starts to increase. The inflection reveals the optimal point where messages from MTDs are successfully decoded using the SSR techniques. Consequently, this point is also an optimal point for favorable coexistence between MTDs and eMBB devices. It is also important to observe that the position of this point is influenced by both average SNR values and ϵ . It can also be observed that EM-SBL and AMP generally have equal performance in low average SNR regimes and also outperform OMP and $\ell_{2,1}$ -ADMM due to the fact that they exploit more information from the measurements. In spite of that, it can be observed that AMP is more sensitive to the system configuration, which is consistent with the discussions pointed out by the authors

In connection with our discussions in Section VI-C, high values of average SNR of the MTDs and ϵ increase the amount of interference to the eMBB signals, which leads to higher P_{out} of the eMBB devices and failure to perform SIC. One of the interesting aspects of these results is that as ϵ increases, smaller values of average SNR of the MTC signals are preferred for a favourable coexistence. Unfortunately, reducing average SNR values of the MTDs leads to difficulty in decoding their data, which is generally undesirable. However, it is important to note that these results show that the proposed framework enables coexistence of the different services under certain configurations. To substantiate this, we subsequently present the ROC, hence showing inherent trade-offs between PMD and PFA based on the average SNR values and outage probabilities of the eMBB devices.

Fig. 6 shows ROC performance of AMP¹¹ with different average SNR values of the eMBB signals. The ROC curves in Fig. 6 can be used as a guide when choosing regions of operation for both MTDs and eMBB devices. To be explicit, we have included both the SNR levels of the eMBB devices hand in hand with the average outage probability for operating with these SNR values. It can be observed that the data from

¹¹The ROC of AMP in this region of operation is similar to that of EM-SBL, hence we only present these results.

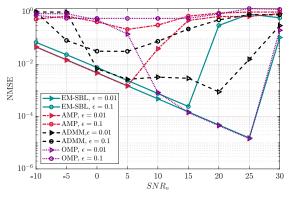


Fig. 5. Channel estimation NMSE for active MTDs as a function of ${\rm SNR}_n$ and $\epsilon.$

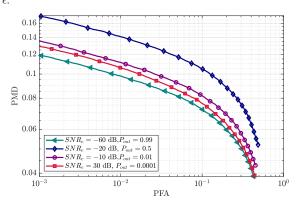


Fig. 6. ROC as a function of SNR_e.

MTDs is decoded more accurately when $SNR_e = -60 \text{ dB}$ than when it is -20 dB. This can be attributed to the fact that eMBB signals with average SNR of -60 dB do not cause significant interference to the MTDs and hence data from the MTDs can be decoded successfully. In spite of this (successful decoding), the average outage probability of the eMBB devices is high, as shown in Fig. 4(b), thus rendering the coexistence unfavourable. However, operating eMBB devices at $SNR_e =$ -20 dB degrades detection capabilities because this average SNR value does not guarantee that eMBB devices can be decoded yet causing significant interference to signals from the MTDs. At first instant, it can be inferred that as the average SNR of eMBB devices increases, their interference to the MTDs will be stronger and that the ability to decode data from the MTDs will degrade. Contrary to this line of analysis, it can be observed that operating eMBB devices with average SNR of -10 dB leads to an improved ability to decode the MTC signals as compared to when operating with -20 dB. This is so because average SNR of -10dB guarantees that eMBB devices are decoded with high probability which makes it possible to perform SIC. Similarly, it can be observed that when eMBB devices are operated at 30 dB, the performance approaches that achieved when operating eMBB devices at -60 dB. Intuitively, at average SNR of 30 dB, there is little performance degradation in the detection of the MTDs data, although herein both eMBB and MTC are satisfactorily coexisting. These results confirm that the proposed joint coherent and non-coherent signal processing techniques come in handy in facilitating the coexistence of the diverse services in a 5GB network.

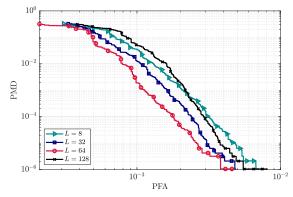


Fig. 7. ROC as a function of L, $SNR_e = -10$ dB.

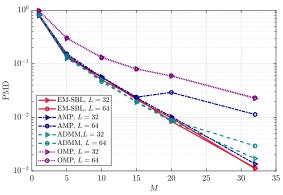


Fig. 8. PMD as a function of M and L, PFA = 10^{-3} .

Fig. 7 shows the ROC results for different pilot lengths of the eMBB devices. It is worth noting that due to non-coherent detection of the MTC signals, the size of $\mathbf{Y} \in \mathbb{C}^{T \times M}$ remains unchanged and hence the under-sampling ratio¹² also remains the same. From the results, it is clear that the BS' ability to decode the MTC signals degrades dismally with L=8 and L = 128, while the performance improves with L = 64. Consistent with Fig. 4(b), L = 128 comes with high outage probability of the eMBB devices, which degrades the ability to decode the data from the MTDs. Intuitively, under the current configuration, our results show that there is favourable coexistence with an intermediate values of L=32 and L=64. Therefore, it is important to note that while an increase in pilot length provides absolute gains in works such as [8], [21], the situation is quite different in heterogeneous networks. These results confirm the need for our proposed framework.

Fig. 8 shows the PMD (of all the SSR algorithms) as a function of M, for PFA = 10^{-3} . In general, it can be observed that for both L=32 and L=64, the PMD tends to decrease with the number of antennas at the BS. This improvement can be attributed to the fact that more antennas lead to increased diversity, which improves Γ_e and also improves performance of the SSR algorithms [8]. From the figure it can also be noted that in general EM-SBL outperforms the other SSR algorithms. Next, we present the results from varying the size of the codebook for each MTD.

 $^{^{12}}$ Under-sampling ratio measures the number of measurements for a given vector length, e.g., $\frac{T}{NQ}$ means that there are T available measurements to recover a vector of length NQ. Thus, a lower under-sampling ratio imposes a highly under-determined system.

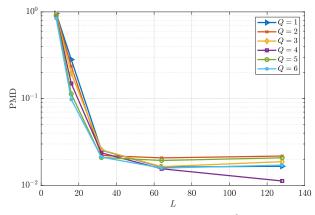


Fig. 9. PMD as a function of L and Q, PFA = 10^{-3} .

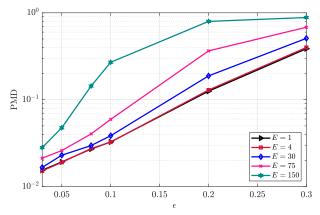


Fig. 10. PMD as a function of ϵ and E, PFA = 10^{-3} .

Fig. 9 shows the performance in terms of the PMD as a function of L and Q, for PFA = 10^{-3} using EM-SBL. Here, we consider a worst case scenario where all the MTDs have the same set of messages. From the results, we observe that as the pilot length of the eMBB devices increases, the PMD decreases. This is mainly due to successful SIC and that the interference between the data signal of the MTDs and eMBB signals is lower. Particularly, it is worth noting that in the region where it is possible to decode the eMBB devices (e.g., average SNR of 30 dB), as L increases, S has minimal interference with ψ_e . This improves the ability of the BS in detecting the data from the MTDs. To put this into perspective, we can consider the extreme case where T = L. In this case, the pilot sequences of the eMBB devices are completely orthogonal to the data from the MTDs and thus better detection capabilities are expected. On the other hand, with L=8, each ψ_e is short, thus, each ϕ_e imposes greater interference with S, which ultimately degrades the BS's ability to decode the data from the MTDs. In spite of these, we observe a minimal impact of varying the codebook size.

Fig. 10 shows the performance in terms of PMD as a function of ϵ and E for PFA = 10^{-3} . Results show that PMD increases with an increase in the number of the eMBB devices. Furthermore, performance degrades with increasing activity of the MTDs. This is in connection with the discussions in Section IV-B. It is worth noting that as E increases, there are L-E orthogonal columns that can be combined to form $\{\mathbf{v}_n\}$. A small value of L-E and high ϵ lead to increased collision probability. As earlier mentioned, an increase in

collision probability makes it difficult to identify the MTDs. It is therefore necessary to note that, to facilitate coexistence between eMBB and MTC, there are some key trade-offs that have to be made, particularly, by limiting the number of eMBB devices.

VII. CONCLUSION AND FUTURE DIRECTIONS

We proposed a novel framework that enables the coexistence of heterogeneous services, thus, promising for addressing the spectrum scarcity problems in future cellular networks. Specifically, joint eMBB pilot and sensing matrix design was introduced. In this joint design, part of the sensing matrix is made orthogonal to the pilot sequences of the eMBB devices, hence permitting training without interference. We found that our framework facilitates favourable coexistence with properly configured average SNR levels for both the eMBB devices and the MTDs. Similarly, the coexistence is also highly dependent on properly selecting the pilot length for the eMBB signals, while taking into consideration the activation probability of the MTDs. Furthermore, our work revealed that increasing the number of antennas improves coexistence of services, which constitutes a key advantage of MIMO systems. Our work has, therefore, laid a foundation for a joint coherent and non-coherent signal processing framework, which can be of practical interest.

In spite of the observed promising results, the applicability of the proposed solutions can be improved by deriving optimal points of operation in terms of pilot lengths and average SNR from information theoretic perspectives. In addition, the present work assumes that active MTDs remain in that state for the whole coherence interval and as such assuming time-slotted activity. Future works can consider non-time-slotted (asynchronous) activity detection of MTDs in the coherence interval, thus improving the applicability of the proposed framework. Moreover, the current work can be extended to more general channel models such as Rician fading models.

REFERENCES

- L. Liu and W. Yu, "Massive connectivity with massive MIMO—Part I: Device activity detection and channel estimation," *IEEE Trans. Signal Process.*, vol. 66, no. 11, pp. 2933–2946, Jun. 2018.
- [2] L. Liu and W. Yu, "Massive connectivity with massive MIMO—Part II: Achievable rate characterization," *IEEE Trans. Signal Process.*, vol. 66, no. 11, pp. 2947–2959, Jun. 2018.
- [3] N. H. Mahmood et al., "Machine type communications: Key drivers and enablers towards the 6G era," EURASIP J. Wireless Commun. Netw., vol. 2021, no. 1, pp. 1–25, Dec. 2021.
- [4] F. Ghavimi and H.-H. Chen, "M2M communications in 3GPP LTE/LTE-A networks: Architectures, service requirements, challenges, and applications," *IEEE Commun. Surveys Tuts.*, vol. 17, no. 2, pp. 525–549, 2nd Quart., 2015.
- [5] A. Zanella, N. Bui, A. Castellani, L. Vangelista, and M. Zorzi, "Internet of Things for smart cities," *IEEE Internet Things J.*, vol. 1, no. 1, pp. 22–32, Feb. 2014.
- [6] H. Shariatmadari et al., "Machine-type communications: Current status and future perspectives toward 5G systems," *IEEE Commun. Mag.*, vol. 53, no. 9, pp. 10–17, Sep. 2015.
- [7] K. Sharma and X. Wang, "Toward massive machine type communications in ultra-dense cellular IoT networks: Current issues and machine learning-assisted solutions," *IEEE Commun. Surveys Tuts.*, vol. 22, no. 1, pp. 426–471, 1st Quart., 2019.
- [8] K. Senel and E. G. Larsson, "Grant-free massive MTC-enabled massive MIMO: A compressive sensing approach," *IEEE Trans. Commun.*, vol. 66, no. 12, pp. 6164–6175, Dec. 2018.

- [9] L. Liu, E. G. Larsson, W. Yu, P. Popovski, C. Stefanovic, and E. de Carvalho, "Sparse signal processing for grant-free massive connectivity: A future paradigm for random access protocols in the Internet of Things," *IEEE Signal Process. Mag.*, vol. 35, no. 5, pp. 88–99, Sep. 2018.
- [10] M. B. Shahab, R. Abbas, M. Shirvanimoghaddam, and S. J. Johnson, "Grant-free non-orthogonal multiple access for IoT: A survey," *IEEE Commun. Surveys Tuts.*, vol. 22, no. 3, pp. 1805–1838, 1st Quart., 2020.
- [11] P. Popovski *et al.*, "Wireless access in ultra-reliable low-latency communication (URLLC)," *IEEE Trans. Commun.*, vol. 67, no. 8, pp. 5783–5801, Aug. 2019.
- [12] S. M. R. Islam, N. Avazov, O. A. Dobre, and K.-S. Kwak, "Power-domain non-orthogonal multiple access (NOMA) in 5G systems: Potentials and challenges," *IEEE Commun. Surveys Tuts.*, vol. 19, no. 2, pp. 721–742, 2nd Quart., 2017.
- [13] Z. Zhang and B. D. Rao, "Sparse signal recovery with temporally correlated source vectors using sparse Bayesian learning," *IEEE J. Sel. Topics Signal Process.*, vol. 5, no. 5, pp. 912–926, Sep. 2011.
- [14] J. Huang, H. Zhang, C. Huang, L. Yang, and W. Zhang, "Noncoherent massive random access for inhomogeneous networks: From message passing to deep learning," *IEEE J. Sel. Areas Commun.*, vol. 40, no. 5, pp. 1457–1472, May 2022.
- [15] E. J. Candès, J. Romberg, and T. Tao, "Robust uncertainty principles: Exact signal reconstruction from highly incomplete frequency information," *IEEE Trans. Inf. Theory*, vol. 52, no. 2, pp. 489–509, Feb. 2006.
- [16] D. L. Donoho, "Compressed Sensing," *IEEE Trans. Inf. Theory*, vol. 52, no. 4, pp. 1289–1306, Jan. 2006.
- [17] J. Haupt and R. Nowak, "Signal reconstruction from noisy random projections," *IEEE Trans. Inf. Theory*, vol. 52, no. 9, pp. 4036–4048, Sep. 2006.
- [18] B. Lee, S. Park, D. Love, H. Ji, and B. Shim, "Packet structure and receiver design for low latency wireless communications with ultra-short packets," *IEEE Trans. Commun.*, vol. 66, no. 2, pp. 796–807, Feb. 2018.
- [19] A. Lancho, J. Östman, and G. Durisi, "On joint detection and decoding in short-packet communications," 2021, arXiv:2109.13669.
- [20] J. Ahn, B. Shim, and K. B. Lee, "EP-based joint active user detection and channel estimation for massive machine-type communications," *IEEE Trans. Commun.*, vol. 67, no. 7, pp. 5178–5189, Jul. 2019.
- [21] Z. Wei, D. W. K. Ng, and J. Yuan, "Joint pilot and payload power control for uplink MIMO-NOMA with MRC-SIC receivers," *IEEE Commun. Lett.*, vol. 22, no. 4, pp. 692–695, Apr. 2018.
- [22] Z. Chen, F. Sohrabi, Y.-F. Liu, and W. Yu, "Covariance based joint activity and data detection for massive random access with massive MIMO," in *Proc. IEEE Int. Conf. Commun. (ICC)*, May 2019, pp. 1–6.
- [23] J. Huang, H. Zhang, C. Huang, and W. Zhang, "Compressed random access for noncoherent massive machine-type communications with energy modulation," *IEEE Trans. Wireless Commun.*, vol. 21, no. 7, pp. 5175–5190, Jul. 2022.
- [24] J. Huang, M. Lan, H. Zhang, C. Huang, W. Zhang, and S. Cui, "Design of noncoherent communications: From statistical method to machine learning," *IEEE Wireless Commun.*, vol. 27, no. 1, pp. 76–83, Feb. 2020.
- [25] M. Chowdhury, A. Manolakos, and A. Goldsmith, "Scaling laws for noncoherent energy-based communications in the SIMO MAC," *IEEE Trans. Inf. Theory*, vol. 62, no. 4, pp. 1980–1992, Apr. 2016.
- [26] G. Miao et al., Fundamentals of Mobile Data Networks. Cambridge, U.K.: Cambridge Univ. Press, 2016.
- [27] K. Senel, E. Bjornson, and E. G. Larsson, "Human and machine type communications can coexist in uplink massive MIMO systems," in *Proc.* IEEE Int. Conf. Acoust., Speech Signal Process. (ICASSP), Apr. 2018, pp. 6613–6617.
- [28] J. W. Choi, B. Shim, Y. Ding, B. Rao, and D. I. Kim, "Compressed sensing for wireless communications: Useful tips and tricks," *IEEE Commun. Surveys Tuts.*, vol. 19, no. 3, pp. 1527–1550, 3rd Quart., 2017.
- [29] R. B. D. Renna and R. C. de Lamare, "Dynamic message scheduling based on activity-aware residual belief propagation for asynchronous mMTC," *IEEE Wireless Commun. Lett.*, vol. 10, no. 6, pp. 1290–1294, Jun. 2021.
- [30] R. B. Di Renna, C. Bockelmann, R. C. de Lamare, and A. Dekorsy, "Detection techniques for massive machine-type communications: Challenges and solutions," *IEEE Access*, vol. 8, pp. 180928–180954, 2020.
- [31] D. Zhang, X. Song, W. Wang, G. Fettweis, and X. Gao, "Unifying message passing algorithms under the framework of constrained Bethe free energy minimization," *IEEE Trans. Wireless Commun.*, vol. 20, no. 7, pp. 4144–4158, Jul. 2021.

- [32] F. R. Kschischang, B. J. Frey, and H.-A. Loeliger, "Factor graphs and the sum-product algorithm," *IEEE Trans. Inf. Theory*, vol. 47, no. 2, pp. 498–519, Feb. 2001.
- [33] M. J. Wainwright and M. I. Jordan, Graphical Models, Exponential Families, and Variational Inference. New York, NY, USA: Now, 2008.
- [34] S. Wang and N. Rahnavard, "A framework for clustered and skewed sparse signal recovery," *IEEE Trans. Signal Process.*, vol. 66, no. 15, pp. 3972–3986, Aug. 2018.
- [35] C. Rush and R. Venkataramanan, "Finite sample analysis of approximate message passing algorithms," *IEEE Trans. Inf. Theory*, vol. 64, no. 11, pp. 7264–7286, Nov. 2018.
- [36] K. Takeuchi, "Convolutional approximate message-passing," *IEEE Signal Process. Lett.*, vol. 27, pp. 416–420, 2020.
- [37] S. Rangan, P. Schniter, and A. K. Fletcher, "Vector approximate message passing," *IEEE Trans. Signal Process.*, vol. 65, no. 10, pp. 6664–6684, Oct. 2019.
- [38] J.-C. Jiang, H.-M. Wang, and H. V. Poor, "Performance analysis of joint active user detection and channel estimation for massive connectivity," *IEEE Trans. Signal Process.*, vol. 70, pp. 3647–3662, 2022.
- [39] Z. Tang, J. Wang, J. Wang, and J. Song, "Device activity detection and non-coherent information transmission for massive machine-type communications," *IEEE Access*, vol. 8, pp. 41452–41465, 2020.
- [40] H. Djelouat, M. Leinonen, L. Ribeiro, and M. Juntti, "Joint user identification and channel estimation via exploiting spatial channel covariance in mMTC," *IEEE Wireless Commun. Lett.*, vol. 10, no. 4, pp. 887–891, Apr. 2021.
- [41] M. Alsenwi, N. H. Tran, M. Bennis, A. K. Bairagi, and C. S. Hong, "EMBB-URLLC resource slicing: A risk-sensitive approach," *IEEE Commun. Lett.*, vol. 23, no. 4, pp. 740–743, Apr. 2019.
- [42] S. Fakhrul Abedin, A. Kumar Bairagi, M. Shirajum Munir, N. H. Tran, and C. Seon Hong, "Fog load balancing for massive machine type communications: A game and transport theoretic approach," *IEEE Access*, vol. 7, pp. 4204–4218, 2019.
- [43] L. Marata, O. L. A. Lopez, E. N. Tominaga, and H. Alves, "Joint channel estimation and device activity detection in heterogeneous networks," in *Proc. 29th Eur. Signal Process. Conf. (EUSIPCO)*, Aug. 2021, pp. 836–840.
- [44] S. Boyd, N. Parikh, and E. Chu, Distributed Optimization and Statistical Learning via the Alternating Direction Method of Multipliers. New York, NY, USA: Now, 2011.
- [45] S. Boyd, S. P. Boyd, and L. Vandenberghe, Convex Optimization. Cambridge, U.K.: Cambridge Univ. Press, 2004.
- [46] T. T. Cai and L. Wang, "Orthogonal matching pursuit for sparse signal recovery with noise," *IEEE Trans. Inf. Theory*, vol. 57, no. 7, pp. 4680–4688, Jul. 2011.
- [47] A. K. Bairagi et al., "Coexistence mechanism between eMBB and uRLLC in 5G wireless networks," *IEEE Trans. Commun.*, vol. 69, no. 3, pp. 1736–1749, Mar. 2021.
- [48] Ö. Özdogan, E. Björnson, and E. G. Larsson, "Massive MIMO with spatially correlated rician fading channels," *IEEE Trans. Commun.*, vol. 67, no. 5, pp. 3234–3250, May 2019.
- [49] M. A. Albreem, A. H. A. Habbash, A. M. Abu-Hudrouss, and S. S. Ikki, "Overview of precoding techniques for massive MIMO," *IEEE Access*, vol. 9, pp. 60764–60801, 2021.
- [50] K. H. Ngo et al., "Multi-user detection based on expectation propagation for the non-coherent SIMO multiple access channel," *IEEE Trans. Wireless Commun.*, vol. 19, no. 9, pp. 6145–6161, Sep. 2020.
- [51] M. Wang, W. Xu, and A. Tang, "A unique 'nonnegative' solution to an underdetermined system: From vectors to matrices," *IEEE Trans. Signal Process.*, vol. 59, no. 3, pp. 1007–1016, Mar. 2010.
- [52] B. Zheng et al., "Joint sparse recovery for signals of spark-level sparsity and MMV Tail-\(\ell_{2,1}\) minimization," IEEE Signal Process. Lett., vol. 28, pp. 1130–1134, 2021.
- [53] Y. C. Eldar and G. Kutyniok, Compressed Sensing: Theory and Applications. Cambridge, U.K.: Cambridge Univ. Press, 2012.
- [54] Z. Chen, F. Sohrabi, and W. Yu, "Sparse activity detection for massive connectivity," *IEEE Trans. Signal Process.*, vol. 66, no. 11, pp. 1890–1904, Apr. 2018.
- [55] H. Djelouat, M. Leinonen, and M. Juntti, "Spatial correlation aware compressed sensing for user activity detection and channel estimation in massive MTC," *IEEE Trans. Wireless Commun.*, vol. 21, no. 8, pp. 6402–6416, Aug. 2022.
- [56] D. P. Wipf and B. D. Rao, "Sparse Bayesian learning for basis selection," IEEE Trans. Signal Process., vol. 52, no. 8, pp. 2153–2164, Aug. 2004.

- [57] J. A. Tropp, A. C. Gilbert, and M. J. Strauss, "Algorithms for simultaneous sparse approximation. Part I: Greedy pursuit," *Signal Process.*, vol. 86, no. 3, pp. 572–588, 2006.
- [58] C. Steffens, M. Pesavento, and M. E. Pfetsch, "A compact formulation for the ℓ_{2,1} mixed-norm minimization problem," *IEEE Trans. Signal Process.*, vol. 66, no. 6, pp. 1483–1497, Mar. 2018.
- [59] Y. C. Pati, R. Rezaiifar, and P. S. Krishnaprasad, "Orthogonal matching pursuit: Recursive function approximation with applications to wavelet decomposition," in *Proc. 27th Asilomar Conf. Signals, Syst. Comput.*, 1993, pp. 40–44.
- [60] B. Xia, J. Wang, K. Xiao, Y. Gao, Y. Yao, and S. Ma, "Outage performance analysis for the advanced SIC receiver in wireless NOMA systems," *IEEE Trans. Veh. Technol.*, vol. 67, no. 7, pp. 6711–6715, Jul. 2018.



Leatile Marata received the B.Eng. degree in telecommunications from the Central University of Las Villas in 2013 and the M.Eng. degree in telecommunications from the Botswana International University of Science and Technology (BIUST) in 2017. He is currently pursuing the Ph.D. degree with the Centre for Wireless Communications (CWC), University of Oulu, under the Machine-Type Wireless Communications Group. His main research interests are signal processing for wireless communications, Bayesian inference, sparse signal recovery, and compressed sensing.



Onel Luis Alcaraz López (Member, IEEE) received the B.Sc. degree (Hons.) in electrical engineering from the Central University of Las Villas, Cuba, in 2013, the M.Sc. degree from the Federal University of Paraná, Brazil, in 2017, and the D.Sc. degree (Hons.) from the University of Oulu, Finland. From 2013 to 2015, he worked as a Specialist in telematics at Cuban Telecommunications Company (ETECSA). He is a Collaborator to the 2016 Research Award given by the Cuban Academy of Sciences, a co-recipient of the 2019 IEEE

EuCNC Best Student Paper Award, the author of the best doctoral thesis in engineering in Finland in 2020, and a recipient of the 2022 Young Researcher Award in the field of technology in Finland. He is the coauthor of the book titled *Wireless RF Energy Transfer in the Massive IoT Era: Towards Sustainable Zero-Energy Networks*, (Wiley, December 2021). He currently holds an Assistant Professorship (tenure track) in sustainable wireless communications engineering with the Centre for Wireless Communications (CWC), Oulu, Finland. His research interests include sustainable IoT, energy harvesting, wireless RF energy transfer, wireless connectivity, and machinetype communications.



Hamza Djelouat (Graduate Student Member, IEEE) received the B.Eng. degree in telecommunication from the Institute of Electrical and Electronic Engineering (IGEE ex- INELEC), Boumerdes, Algeria, in 2013, and the M.Sc. degree in electronic systems from Ecole Militaire Polytechnique, Algiers, Algeria, in 2015. He is currently a Doctoral Researcher at the Centre for Wireless Communications, University of Oulu. His research interests include machine-type communication, signal processing, and compressive sensing.



Markus Leinonen (Member, IEEE) received the B.Sc. (Tech.) and M.Sc. (Tech.) degrees in electrical engineering and the D.Sc. (Tech.) degree in communications engineering from the University of Oulu, Finland, in 2010, 2011, and 2018, respectively. In 2010, he joined the Centre for Wireless Communications, University of Oulu. He was an Academy of Finland Post-Doctoral Researcher from 2021 to 2024. In 2013, he was a Guest Researcher with the Technical University of Munich, Germany. In 2020, he was a Visiting Post-Doctoral

Researcher with the University of California at San Diego (UCSD). His main research interests are time-critical networking and sparsity-aware signal processing for wireless communications. The research covers optimization and analysis of information freshness in status update systems and design of sparse signal recovery methods for channel estimation and user activity detection in massive machine-type communications.



Hirley Alves (Member, IEEE) is currently an Associate Professor and the Head of the 6G Flagship, Centre for Wireless Communications, Machine-Type Wireless Communications Group, University of Oulu. He is actively working on massive connectivity and ultra-reliable low latency communications for future wireless networks, 5GB and 6G, full-duplex communications, and physical-layer security. He leads the URLLC activities for the 6G Flagship Program. He has received several awards and has been the organizer, the chair, a TPC, and a tutorial

lecturer for several renowned international conferences. He is the General Chair of the ISWCS'2019 and the General Co-Chair of the 1st 6G Summit, Levi 2019, and ISWCS 2021.



Markku Juntti (Fellow, IEEE) received the M.Sc. and Dr.Sc. degrees in EE from the University of Oulu, Oulu, Finland, in 1993 and 1997, respectively. He was with the University of Oulu from 1992 to 1998. From 1994 to 1995, he was a Visiting Scholar at Rice University, Houston, TX, USA. From 1999 to 2000, he was a Senior Specialist with Nokia Networks, Oulu. Since 2000, he has been a Professor in communications engineering at the Centre for Wireless Communications (CWC), University of Oulu, where he leads the Communi-

cations Signal Processing (CSP) Research Group. He also serves as the Head of CWC-Radio Technologies (RT) Research Unit. His research interests include signal processing for wireless networks and communication and information theory. He is the author or coauthor in almost 500 papers published in international journals and conference records and in books Wideband CDMA for UMTS (2000-2010), Handbook of Signal Processing Systems in 2013 and 2018, and 5G Wireless Technologies in 2017. He is also an Adjunct Professor at the Department of Electrical and Computer Engineering, Rice University. He is an Editor of IEEE TRANSACTIONS ON WIRELESS COMMUNICATIONS, and served previously in similar role in IEEE TRANSACTIONS ON COMMUNICATIONS and IEEE TRANSACTIONS ON VEHICULAR TECHNOLOGY. He was the Secretary of IEEE Communication Society Finland Chapter (1996-1997) and the Chair (2000-2001). He has been the Secretary of the Technical Program Committee (TPC) of the 2001 IEEE International Conference on Communications (ICC), and the Chair or the Co-Chair of the Technical Program Committee of several conferences, including 2006 and 2021 IEEE International Symposium on Personal, Indoor and Mobile Radio Communications (PIMRC), the Signal Processing for Communications Symposium of IEEE Globecom 2014, Symposium on Transceivers and Signal Processing for 5G Wireless and mm-Wave Systems of IEEE GlobalSIP 2016, ACM NanoCom 2018, and 2019 International Symposium on Wireless Communication Systems (ISWCS). He has also served as the General Chair for 2011 IEEE Communication Theory Workshop (CTW 2011) and 2022 IEEE Workshop on Signal Processing Advances in Wireless Communications (SPAWC).