Measuring the spin of the primary black hole in OJ287

M. J.Valtonen^{1,9}, S. Mikkola¹, D. Merritt², A. Gopakumar^{3,8}, H. J. Lehto¹, T. Hyvönen¹, H. Rampadarath^{4,5}, R. Saunders⁶, M. Basta⁷ and R. Hudec^{7,10}

¹Tuorla Observatory, Department of Physics and Astronomy, University of Turku, 21500 Piikkiö, Finland

² Centre for Computational Relativity and Gravitation, Rochester Institute of Technology, 78 Lomb

Memorial Drive, Rochester, NY 14623, USA

³ Tata Institute of Fundamental Research, Mumbai 400005, India

⁴Joint Institute for VLBI in Europe (JIVE), Postbus 2, 7990 AA Dwingeloo, The Netherlands

⁵Leiden Observatory, Leiden University, P.O. Box 9513, NL-2300 RA Leiden, The Netherlands

⁶Department of Physics, University of the West Indies, St. Augustine, Trinidad & Tobago

⁷ Astronomical Institute, Academy of Sciences, Fricova 298, 25165 Ondrejov, Czech Republic

⁸ Theoretisch-Physikalisches Institut, Friedrich-Schiller-Universität Jena,

Max-Wien-Platz 1, 07743 Jena, Germany

⁹Helsinki Institute of Physics, FIN-00014 University of Helsinki, Finland

¹⁰ Czech Technical University in Prague, Faculty of Electrical Engineering,

Technicka 2, 166 27 Praha 6, Czech Republic

ABSTRACT

The compact binary system in OJ287 is modelled to contain a spinning primary black hole with an accretion disk and a non-spinning secondary black hole. Using Post Newtonian (PN) accurate equations that include 2.5PN accurate non-spinning contributions, the leading order general relativistic and classical spin-orbit terms, the orbit of the binary black hole. Using the orbital solution, the specific times when the orbit of the secondary crosses the accretion disk of the primary are evaluated such that the record of observed outbursts from 1913 up to 2007 is reproduced. The timings of the outbursts are quite sensitive to the spin value. In order to reproduce all the known outbursts, including a newly discovered one in 1957, the Kerr parameter of the primary has to be 0.28 ± 0.08 . The quadrupole-moment contributions to the equations of motion allow us to constrain the 'no-hair' parameter to be 1.0 ± 0.3 where 0.3 is the one sigma error. This supports the 'black hole no-hair theorem' within the achievable precision.

It should be possible to test the present estimate in 2015 when the next outburst is due. The timing of the 2015 outburst is a strong function of the spin: if the spin is 0.36 of the maximal value allowed in general relativity, the outburst begins in early November 2015, while the same event starts in the end of January 2016 if the spin is 0.2.

Subject headings: gravitation — relativity — quasars: general — quasars: individual (OJ287) — black hole physics — BL Lacertae objects: individual (OJ287)

1. Introduction

The BL Lacertae object OJ287 is known to have a quasiperiodic pattern of outbursts at 12 year intervals (Sillanpää et al. 1988; Valtonen et al. 2008b). Until now, the system has been modelled as a binary black hole consisting of a nonspinning secondary black hole orbiting a more massive non-spinning primary black hole in an eccentric orbit having a periodicity of about 12 years (Lehto & Valtonen 1996). Further, the double peak structure in the light curve of OJ287, with the two peaks separated by 1 - 2 years, is interpreted as the double impact of the secondary black hole on the accretion disk of the primary (Lehto & Valtonen 1996). The model has been successful in predicting future outbursts: the predictions for the beginning of 1994, 1995 and 2005 outbursts were correct within one to two weeks. The prediction for the 1994 outburst was 1994.65 based on the average outburst interval (Sillanpää et al. 1988). The outburst had already begun when OJ287 was first observed during the fall 1994 observing season at 1994.68; its arrival on time confirmed the basic periodicity (Sillanpää et al. 1996a; Valtonen & Lehto 1997). The probable time of the beginning of this outburst was at 1994.62 based on correlation comparison with light curves of other outbursts. Subsequently, an astrophysical model was constructed with impacts on a rigid accretion disk and delays of outbursts relative to the disk crossing: the model predicted the start of the next outburst at 1995.87 (Lehto & Valtonen 1996). The observations gave the best timing at 1995.845 (Sillanpää et al. 1996b; Valtonen & Lehto 1997). For the 2005 outburst, it was necessary to consider the bending of the accretion disk caused by the secondary (Sundelius et al. 1996, 1997); when combined with the earlier model for the radiation burst delay (Lehto & Valtonen 1996) the beginning of the 2005 outburst was expected at 2005.74. The best determination from observations gives 2005.76 (Valtonen et al. 2006a, 2008a). It confirmed the need for relativistic precession since without the precession the outburst would have been a year later. Finally, the gravitational radiation energy loss was included in the prediction for the next outburst at 2007.70 (Valtonen 2007, 2008). Recently, the correctness of the prediction within an accuracy of one day was demonstrated (Valtonen et al. 2008b). The model that does not incorporate the gravitational radiation reaction effect is clearly not tenable: it predicted the outburst three weeks later. The probability of the four major outbursts happening at the predicted times by chance is negligible, and the predictive capability of the model requires general relativistic description for the orbit of the binary black hole.

We do not include the dynamical friction from hitting the accretion disk since the directly affected disk mass is only a few hundred solar mass, too small in comparison with the secondary black hole mass of over $10^8 M_{\odot}$ to give an observable signal.

In the present study, we allow the primary black hole to spin in the model and probe its dominant consequences. The additional parameters required to describe the dynamics of such a spinning binary black hole model for OJ287 can be constrained by recently measured historical outbursts as well as the more recently observed outbursts. Needless to say, all of these outbursts were not employed while constructing the non-spinning binary black hole model for OJ287 (Valtonen et al. 2008b). Recall that the model without spin effects requires six well timed outbursts to provide a unique orbit and the usually employed outbursts are those which occurred in the years 1913, 1947, 1973, 1983, 1984 and 2005. The resulting model also explains 1995 and 2007 outbursts as mentioned above and there is no conflict with the observations at any other expected outburst times which have not been observed with adequate precision. Recently, a major outburst that occurred in 1957 was identified in the historical record (Valtonen et al. 2006b; Rampadarath et al. 2007). It turns out that this identification allows one to constrain the spinning binary black hole model for OJ287. The next expected outburst in 2015 is also spin sensitive and may provide an improved measurement of the spin.

In the literature we have found several measurements of black hole spins. Genzel et al. (2003) estimated the spin of the Milky Way central black hole as 0.52 ± 0.2 times the maximum possible. Brenneman and Reynolds (2006) estimated a spin parameter of $0.989^{+0.009}_{-0.002}$ for the black hole in the active galaxy MCG-6-30-15 using relativistically-broadened spectral features from the inner accretion disk. There are other estimates for stellar mass black holes (Liu et al. 2008; McClintock et al. 2006; Shafee et al. 2006; Gou et al. 2009) with resulting estimates varying between 0.65 and 1.

We begin by reporting the observations from the historical records and then explain how we describe the PN-accurate binary orbit. Finally, we report the results from the timing model with different spin values and present our conclusions.

2. Observations

The Harvard plate stacks contains about 500,000 glass photographic plates and as such it is the largest historical plate collection in the world, representing about 15% of all archival photographic plates (Hudec 2006). The plates in the Harvard stacks were exposed between years 1885 and 1993 (with a gap in 1953 - 1968; so called Menzel gap) and therefore they provide a possibility to gather optical data as old as 120 years. Plates taken with the same telescope belong to one plate series. There are several such plate series at Harvard plate stacks. With the use of several such series, two of the authors (R.H. & M.B.) have managed to obtain more than 500 newly measured historical data points for the blazar OJ287 and about 3,000 data points for other 8 blazars during their stay at Harvard plate stacks in January-February, 2007. In this paper we present the results of the measurements on 9 plates of the AC series, measurements covering the outburst of OJ287 in the year 1913. After conversion of our estimates to the standard B band, we obtain 9 new data points to the historical light curve of the 1913 outburst. The estimates of the brightness of the new data points were done with the naked eye equipped with a magnifying glass and with the help of nearby constant comparison stars of known magnitudes. We call this method the modified Argelander method. In Table 1 we give the comparison stars used for the estimates of the data points of the 1913 outburst. Our comparison stars are stars 1, 2 and 7 of Craine (Craine 1977) (hereafter C77).

Table 1: Comparison stars used for the estimates of the brightness of OJ 287 around the year 1913. The B and V magnitudes adopted in this paper are the magnitudes given in C77.

ID	$\mathbf{R}\mathbf{A}$	DEC	В	V
1	08:54:29.5	20:10:56	12.19	11.52
2	08:55:15.6	20:09:44	13.49	12.80
3	08:55:19.0	20:00:54	14.13	13.39

The Sonneberg Observatory has the second largest archive with over 300,000 photographic plates covering eight decades beginning in 1924 (Kroll & Neugebauer 1993; Kroll & Berthold 2005). The plates were taken by the Sonneberg Sky and Field Patrols. The Field Patrol moni-

tored 80 fields along or near the northern Milky Way using astrographs and a Schmidt camera at limiting magnitudes up to 18. The Sky Patrol records the entire northern sky in two colours (red and blue sensitive plates) with 14 shortfocus cameras at limiting magnitude of 14 - 15 (Kroll & Neugebauer 1993; Kroll & Berthold 2005).Scanning of the plates began in 1990. Thanks to Sonneberg Observatory, we obtained digitised photographic plates from the plate archives for the period 1957 - 1994. The plates were both blue and red sensitive, but here we describe only results from 223 blue sensitive plates, as there exist more reliable comparison star sequences in blue. The plates were scanned using the HP Scanjet 7400c (Kroll & Berthold 2005). The general data reduction method is described by Innis et al. (2004) and the Windows based program Maxim DL was used to obtain magnitudes. The magnitudes were transformed to standard B system as described by (Kroll & Neugebauer 1993). Thirteen nonvariable stars within 5 degrees of OJ287 were measured for comparison purposes. They were used to obtain for each plate the transformation equation from instrumental magnitude to B magnitude. Using the comparison stars, the rms error was found to vary from 0.12 to 0.20 magnitudes from plate to plate. Some of this is suspected to arise from intrinsic variability of three of the comparison stars. Altogether we estimate the rms error of OJ287 measurements as 0.15 magnitudes in B. The B magnitudes were transformed to V by using B - V = 0.45 (Takalo et al. 1994). Further, the V-magnitudes were converted to the energy flux by $F = 13.18 \times 10^{(-0.4(V-13.6))}$ where F is in mJy (Bessell 1979).

In the interval 1957 - 1978 we found 5 outburst events exceeding 29 mJy at 1957, 1959, 1971, 1972 and 1973. All except the 1957 outburst are previously known and described elsewhere (Lehto & Valtonen 1996; Valtonen et al. 2006b). We have altogether 16 measurements for this season, out of which 3 are new (for older measurements, see Valtonen et al. 2006b)

In Table 2 we present the newly measured data of the light curve of OJ287. The estimates of error are based on the quality of the plate. The data are also plotted in Figs 1 and 2 as weekly averages.

Table 2: New measurements ($* = bad plate$)						
yr	В	V	error est.	mJy		
1912.94	14.00	13.55	0.3	13.80		
1912.94	13.60	13.15	0.5	19.95		
1912.96	14.00	13.55	0.3	13.80		
1913.00	13.65	13.20	0.5	19.05		
1913.04	13.20	12.75	0.3	28.84		
1913.08	13.15	12.70	0.3	30.19		
1913.09	13.45	13.00	0.3	22.90		
1913.20	13.15	12.70	0.4 *	30.19		
1913.9	14.15	13.70	0.4 *	12.02		
1957.149	13.31	12.86	0.15	26.06		
1957.172	13.22	12.88	0.15	25.58		
1957.180	13.18	12.73	0.15	29.37		

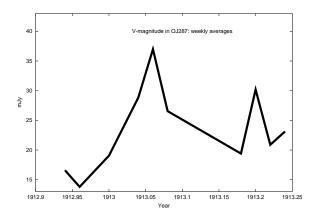


Fig. 1.— The observation of the brightness of OJ287 in the 1912/3 season: weekly averages. The starting time of the outburst is estimated to be 1912.98 ± 0.02

3. PN-accurate orbital description present in the model

We invoke the 2.5PN-accurate orbital dynamics that includes the leading order general relativistic, classical spin-orbit and radiation reaction effects for describing the temporal evolution of a binary black hole (Kidder 1995). In the present model, where only the primary black hole is spinning, the 2.5PN-accurate inspiral dynamics of the binary black hole is fully provided by the following differential equations that describe the relative acceleration of the binary and the precessional motion for the spin of the primary black hole. The 2.5PN-accurate equations of motion can be writ-

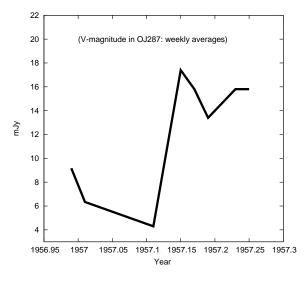


Fig. 2.— The observation of the brightness of OJ287 in the 1956/7 season: weekly averages. The starting time of the outburst is estimated to be 1957.08 ± 0.03

ten schematically as

$$\ddot{\boldsymbol{x}} \equiv \frac{d^2 \boldsymbol{x}}{dt^2} = \ddot{\boldsymbol{x}}_0 + \ddot{\boldsymbol{x}}_{1PN} + \ddot{\boldsymbol{x}}_{SO} + \ddot{\boldsymbol{x}}_Q + \ddot{\boldsymbol{x}}_{2PN} + \ddot{\boldsymbol{x}}_{2.5PN}, \qquad (1)$$

where $\mathbf{x} = \mathbf{x}_1 - \mathbf{x}_2$ stands for the center-of-mass relative separation vector between the black holes with masses m_1 and m_2 and $\ddot{\mathbf{x}}_0$ represents the Newtonian acceleration given by $\ddot{\mathbf{x}}_0 = -\frac{Gm}{r^3}\mathbf{x}$; $m = m_1 + m_2$ and $r = |\mathbf{x}|$. The PN contributions occurring at the conservative 1PN, 2PN and the reactive 2.5PN orders, denoted by $\ddot{\mathbf{x}}_{1PN}$, $\ddot{\mathbf{x}}_{2PN}$ and $\ddot{\mathbf{x}}_{2.5PN}$ respectively, are non-spin by nature. The explicit expressions for these contributions, suitable for describing the binary black hole dynamics, were derived for the first time in the harmonic gauge (Damour 1982). These are given by

$$\begin{split} \ddot{\boldsymbol{x}}_{1PN} &= -\frac{G\,m}{c^2\,r^2} \left\{ \boldsymbol{n} \left[-2(2+\eta)\frac{G\,m}{r} \right] (2) \right\} \\ &+ (1+3\eta)v^2 - \frac{3}{2}\eta\dot{r}^2 - 2(2-\eta)\dot{r}\boldsymbol{v} \right\}, \\ \ddot{\boldsymbol{x}}_{2PN} &= -\frac{G\,m}{c^4\,r^2} \left\{ \boldsymbol{n} \left[\frac{3}{4}(12+29\eta)\left(\frac{G\,m}{r}\right)^2 \right] \right\} \\ &+ \eta(3-4\eta)v^4 + \frac{15}{8}\eta(1-3\eta)\dot{r}^4 \\ &+ \eta(3-4\eta)v^2\dot{r}^2 - \frac{1}{2}\eta(13-4\eta)\left(\frac{G\,m}{r}\right)v^2 \\ &- \frac{3}{2}\eta(3-4\eta)v^2\dot{r}^2 - \frac{1}{2}\eta(13-4\eta)\left(\frac{G\,m}{r}\right)v^2 \\ &- (2+25\eta+2\eta^2)\left(\frac{G\,m}{r}\right)\dot{r}^2 \right] \\ &- \frac{1}{2}\dot{r}\boldsymbol{v} \left[\eta(15+4\eta)v^2 - (4+41\eta+8\eta^2)\left(\frac{G\,m}{r}\right) \\ &- 3\eta(3+2\eta)\dot{r}^2 \right] \right\}, \end{split}$$

$$\ddot{\boldsymbol{x}}_{2.5PN} = \frac{8}{15} \frac{G^2 m^2 \eta}{c^5 r^3} \left\{ \left[9v^2 + 17 \frac{G m}{r} \right] \dot{r} \boldsymbol{n} - \left[3v^2 + 9 \frac{G m}{r} \right] \boldsymbol{v} \right\},$$
(4)

where the vectors \boldsymbol{n} and \boldsymbol{v} are defined to be $\boldsymbol{n} \equiv \boldsymbol{x}/r$ and $\boldsymbol{v} \equiv d\boldsymbol{x}/dt$, respectively, while $\dot{r} \equiv dr/dt = \boldsymbol{n} \cdot \boldsymbol{v}, \ v \equiv |\boldsymbol{v}|$ and the symmetric mass ratio $\eta = m_1 m_2/m^2$. The leading order spin-orbit contributions to $\ddot{\boldsymbol{x}}$, appearing at 1.5PN order (Barker & O'Connell 1975), reads

$$\ddot{\boldsymbol{x}}_{SO} = \frac{G m}{r^2} \left(\frac{G m}{c^3 r}\right) \left(\frac{1+\sqrt{1-4\eta}}{4}\right)$$
(5)
$$\chi \left\{ \left[12 \left[\boldsymbol{s}_1 \cdot (\boldsymbol{n} \times \boldsymbol{v}) \right] \right] \boldsymbol{n} + \left[\left(9+3 \sqrt{1-4\eta}\right) \dot{\boldsymbol{r}} \right] (\boldsymbol{n} \times \boldsymbol{s}_1) - \left[7+\sqrt{1-4\eta} \right] (\boldsymbol{v} \times \boldsymbol{s}_1) \right\},$$

where the Kerr parameter χ and the unit vector s_1 define the spin of the primary black hole by the relation $S_1 = G m_1^2 \chi s_1/c$ and χ is allowed to take values between 0 and 1 in general relativity. Further, the above expression for \ddot{x}_{SO} implies that the covariant spin supplementary condition is employed to define the center-of-mass world line of the spinning compact object in the underlying PN computation (Kidder 1995). Finally, the quadrupole-monopole interaction term \ddot{x}_Q , entering at the 2PN order (Barker & O'Connell 1975),

5

reads

$$\ddot{\boldsymbol{x}}_{Q} = -q \,\chi^2 \, \frac{3 \, G^3 \, m_1^2 m}{2 \, c^4 \, r^4} \left\{ \left[5(\boldsymbol{n} \cdot \boldsymbol{s}_1)^2 - 1 \right] \boldsymbol{n} -2(\boldsymbol{n} \cdot \boldsymbol{s}_1) \boldsymbol{s}_1 \right\}, \tag{6}$$

where the parameter q, whose value is 1 in general relativity, is introduced to test the black hole 'nohair' theorem (Thorne 1980; Wex and Kopeikin 1999; Will 2008). The precessional motion for the primary black hole spin is dominated by the leading order general relativistic spin-orbit coupling and the relevant equation reads

$$\frac{ds_1}{dt} = \mathbf{\Omega} \times s_1,$$

$$\mathbf{\Omega} = \left(\frac{G\,m\,\eta}{2c^2\,r^2}\right) \left(\frac{7+\sqrt{1-4\,\eta}}{1+\sqrt{1-4\,\eta}}\right) (\mathbf{n} \times \mathbf{v}). \quad (7)$$

It should be noted that the precessional equation for the unit spin vector s_1 enters the binary dynamics at 1PN order, while the spin contribution enters \ddot{x} at the 1.5PN order.

The main consequence of including the leading order spin-orbit interactions to the dynamics of a binary black hole is that it forces both the binary orbit and the orbital plane to precess. Moreover, the orbital angular momentum vector, characterising the orbital plane, precesses around the spin of the primary in such a way that the angle between the orbital plane and the spin vector s_1 remains almost constant (roughly within $\pm 0.^{\circ}5$ in our model). This is illustrated in the Figure 3. The spin-vector itself precesses drawing a cone with an opening angle of about 12 degrees (see Figure 4).

The precessional period for both the orbital plane and the spin of the binary, provided by $|\Omega|$, is about 2400 years, while employing the already inferred orbital parameters for OJ287 (Valtonen 2007). The relevant information required to evaluate $|\Omega|$ are the primary mass $m_1 = 1.8 \times 10^{10} M_{\odot}$, the secondary mass $m_2 = 1.2 \times 10^8 M_{\odot}$, the orbital period of 9 yr (without the redshift factor), and the eccentricity at apocenter ~ 0.66. Further, the orbital inclination relative to the plane of symmetry of the spinning black hole (and presumably relative to the accretion disk of the primary as well) is taken to be 90 degrees. The manner in which the orbital plane precesses around s_1

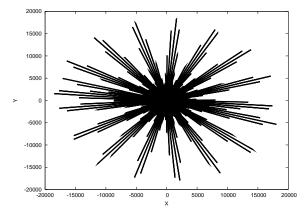


Fig. 3.— Precession of the orbital plane due to the post-Newtonian spin-terms in a model in which the spin vector is kept constant (for clarity of the figure). The system is seen from the direction of the spin axis which in our model is in the orbital plane and this situation persists with the precision of approximately half a degree when the plane itself precesses. The time interval illustrated is 750 years during which the plane precesses about 180°. At the same time the periastron precesses much more rapidly and thus we see the orbit alternately from the direction of aphelion, perihelion or sideways, which causes the apparent different lengths of the small BH excursion from the big BH (which is located at the origin of the figure).

is displayed in Figure 3. In the next section, we probe its consequences to the disk crossing timings. Contrary to the illustration in Figure 3, the spin precession is taken into account in the timing experiments.

4. Timing experiments

In previous work (e.g. Valtonen 2007) the timing experiments were performed using the 1913, 1947, 1973, 1983, 1984 and 2005 outbursts as fixed points. They determine 5 time intervals whereby it is possible to determine uniquely 5 parameters. They do not include the secondary mass, and neither can we determine the Kerr parameter χ and the no-hair parameter q without considering more fixed points. Here we also make use of the 1995 and 2007 outbursts which have been observed with high time resolution (see Figure 5) and they are therefore suitable for further

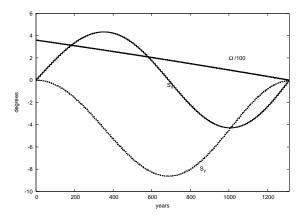
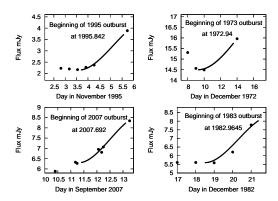


Fig. 4.— The circulation of the ascending node (Ω) of the orbit (straight line) in the coordinate system in which the initial spin vector s_1 points to the direction of the z-axis. The quantities plotted are $\Omega/100$ in degrees and the symbols s_x and s_y correspond to the x and y components of the spin-direction vector s_1 in degrees. The plot for Ω thus illustrates (partly) the same behaviour as Fig.3.

refinement of the model. In addition, the newly discovered 1957 outburst is taken as another fixed point. The observed outburst times are listed in Table 3. Note that we have used the beginning of the outburst as defined by the light curve rather than a linear extrapolation from the steepest rising slope. This change makes the outburst times a little earlier than was previously assumed; e.g. the 1983 outburst timing is now 1982.964 rather than 1983.00 (see Figure 5). With this full set of outbursts no solutions were found unless the parameter χ is in the range 0.2 - 0.36. The majority of solutions cluster around $\chi = 0.29$, with a one standard deviation of about 0.04.

Figure 6 shows the distribution of points, each representing a solution, in four panels. Each panel displays the outburst time as a function of χ . Panels (a), (c) and (d) are essentially scatter diagrams, demonstrating that the solutions cover the allowed range rather well. On the contrary, panel (b) shows a strong correlation between the time of the 2015 outburst and χ . The range of possible outburst times extends from early November if $\chi = 0.36$ to late January 2016 if $\chi = 0.2$.

The timing experiments give a unique solution for the system parameters: precession in the orbital plane per period $\Delta \phi$, masses m_1 and m_2 of



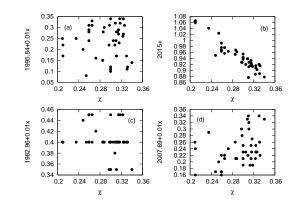


Fig. 5.— The beginning of the best timed outbursts at 1973, 1983, 1995 and 2007. For 1973 and 1983 the points are daily averages, for 1995 averages over 8 hours, and single observations for 2007. The curve is a model fit for a spherical homogeneous bubble which becomes instantaneously transparent at the initial moment, given inside the figure.

the two black holes, spin parameter χ , initial phase ϕ_0 , initial apocenter eccentricity e_0 , 'no-hair' parameter q and time-delay parameter t_d . The results are shown in Table 4.

Here the precession rate is defined as the average change of the apocenter phase angle over the last 150 yrs. The time delay parameter depends on the structure of the accretion disk, and obtains the value of unity in the model of Lehto & Valtonen (1996). Its value is related to the thickness of the accretion disk, as explained in Valtonen et al. (2006b).

Because we are using 8 time intervals to fit 8 parameters, the fit has no degrees of freedom. The tolerance limits of Table 4 are a consequence of having a tolerance in the fixed points of the outburst times (Table 3). We have carried out further experiments trying to evaluate how well determined these tolerance limits are. In case of qvalues outside the range of Table 4 were found in a limited part of the initial value space. Thus the error limits for this quantity are likely to be one sigma error limits. For other variables we were not able to get values outside the range except by changing the astrophysical model, as reported

Fig. 6.— Variation of the expected outburst timing as a function of black hole spin for four different outbursts. Results from the various acceptable solutions are represented by points.

Table 3: Outburst times with estimated uncertainties. These are starting times of the outbursts.

1912.980	± 0.020
1947.283	± 0.002
1957.080	± 0.030
1972.945	± 0.012
1982.964	± 0.0006
1984.130	± 0.005
1995.842	± 0.0015
2005.745	± 0.012
2007.692	± 0.0015

below.

As part of the solution we obtain the list of all past and future outburst times with their uncertainties. For example, the well recognized outbursts in 1959, 1971 and 1994 are timed at 1959.213 ± 0.002 , 1971.1265 ± 0.002 and 1994.6085 ± 0.005 , respectively. In all these cases data are missing at the crucial time of expected rapid flux rise, and thus these predictions cannot be verified at present.

The value for the primary mass is within errors the same as was obtained by Lehto & Valtonen (1996), $m_1 = 1.71 \pm 0.15 \cdot 10^{10} M_{\odot}$. Also the secondary mass is surprisingly close to the value of Lehto & Valtonen (1996), $m_2 = 1.36 \cdot 10^8 M_{\odot}$, when adjusted for the 'current' Hubble constant

Table 4: Solution parameters.

$\Delta \phi^{\circ}$	39.1 ± 0.1
m_1	$(1.83 \pm 0.01) \cdot 10^{10} M_{\odot}$
m_2	$(1.4 \pm 0.1) \cdot 10^8 M_{\odot}$
χ	0.28 ± 0.08
ϕ_0	$56^{\circ}.5 \pm 1.^{\circ}2$
e_0	0.6584 ± 0.001
q	1.0 ± 0.3
t_d	0.75 ± 0.04

of 72 km/s/Mpc and for the 5.6 mJy outburst strength, as observed in 2007 (Valtonen et al. 2008b). This mass value is based on the astrophysics of the impact and the strength of the maximum signal. The previous values of Lehto & Valtonen (1996) were 80 km/s/Mpc and 5.1 mJy which correspond to the secondary black hole mass $1.0 \cdot 10^8 M_{\odot}$. The updated astrophysically determined secondary mass is within the error limits of the dynamically determined mass. Considering that the two ways of measuring the mass are completely independent, the agreement is a good indicator of the correctness of the basic model.

We may ask what is the likelihood of finding a quasar like OJ287 in an all sky search for periodic quasars. One may approach this issue from a theoretical point of view in cosmological evolution models, or as an observational problem. In the former case it has been calculated that many binary black holes are expected in quasars, e.g. Volonteri et al. (2009) estimate that there should be about 10^4 sub-parsec binaries up to redshift z = 0.7 among quasars with absolute *i*-magnitude less than -22, and mass ratio not exceeding 100 over the whole sky. For a system like OJ287 there is something like 25% chance to be found at a redshift below 1 in cosmological simulations (private communication by an anonymous referee).

When considering the observational situation, we note that at its faintest OJ287 has been $m_B =$ 18; since the jet of OJ287 is strongly beamed toward us, we use this base magnitude in comparing with other quasars. There are about $2 \cdot 10^4$ quasars brighter than this limit in the sky (Arp 1981). Many of these quasars may host binary black holes (Comerford et al. 2009). Thus potentially there are about 10^4 bright (at OJ287 base level) binary quasars in the sky. The rate of binaries in quasars is somewhat uncertain at present.

Let us again consider the special case of OJ287. Vestergaard & Kelly (private communication) estimate that there is about a unit probability of finding a broad-line quasar brighter than *i*-magnitude 18 where the black hole mass exceeds $10^{10} M_{\odot}$ in a search covering the whole sky. The probability of finding one hundred such quasars is about 25%. This is an extrapolation from the study of SDSS (DR3) quasars (Vestergaard et al. 2008), complemented by the BQS sample. The effect of the bright limit (i = 15) in the SDSS catalog which reduces the number of observed nearby massive quasar black holes, has been corrected for. Altogether, the estimate based on observations is not inconsistent with the estimate from the cosmological evolution models, considering the large uncertainties in both.

According to our model, OJ287 is in the stage of final inspiral before the merger of the two black holes. Its remaining lifetime of about 10^4 yr is only a fraction 10^{-3} of the expected time of black hole binary evolution of about 10^7 yr (Volonteri et al. 2009). On the other hand, OJ287 is strongly beamed toward us. Even though the likelihood that we happen to be looking straight at the beam of a quasar is only $\gamma^{-2}/4$ where γ is the Lorenz factor of the beam, the intensity of the source is magnified by γ^3 , and the probability of detection in a flux limited sample goes as the 1.5-power of the intensity. The joint probability that OJ287 enters the samples of both optically bright and radio loud quasars (the selection criteria for the Tuorla monitoring program) is raised by several orders of magnitude above the corresponding probability for unbeamed quasars. At its brightest, OJ287 is about 5 magnitudes brighter than at its minimum light. This increase in detection probability counters the decrease in detection probability due to the limited lifetime of its currect stage of evolution. Based on these considerations, it is not surprising that a short period binary quasar with the primary heavier than $10^{10} M_{\odot}$ has been discovered.

There is nothing special about other parameters of OJ287 either. The large mass ratio is necessary for the stability of the accretion disk. The moderately high eccentricity is what is expected at the OJ287 stage of inspiral of binary black holes of large mass ratio (Baumgardt et al. 2006, Matsubayashi et al. 2007, Sesana et al. 2008, Iwasawa et al. 2009). The value for t_d implies $\alpha \sim 0.1$ in the standard disk model, an acceptable value. In the next section we will discuss the main targets of this paper, the values of χ and q.

We have performed numerical experiments to study the stability of the above listed solution. In the first instance, we added the conservative, non-spinning 3PN corrections to \ddot{x} describing the relativistic binary black hole orbital dynamics (Mora & Will 2004). The timing experiments employing the improved binary black hole dynamics lead to orbital solutions that are essentially close to what is listed in Table 3. The only noticable difference is the roughly 1.5% increase in the estimated mass of the primary black hole. This result suggests that the employed PN-dynamics, relevant for our binary black hole model, is in the convergent regime. The increase in the estimated mass of the primary can be qualitatively explained by evaluating the period of periastron precession T_{prec} at 2PN and 3PN orders with the help of Eqs. (20) in Memmesheimer et al. (2004). Using a non-spinning binary black hole model for OJ287, we obtain $T_{\rm prec} \sim 87$ years at the 2PN level and an increase in the primary mass by 1.5%reduces it to ~ 86 years. The similar estimate involving the non-spinning binary black hole model at the 3PN order gives $T_{\rm prec} \sim 83$ years indicating that our timing experiments are qualitatively consistent with our rough theoretical estimates for $T_{\rm prec}$. The quantitative differences may be attributed to the fact that in the timing experiments, we employed spinning binary black hole model that decays under gravitational radiation reaction. We would like to point out that it is the data set spanning roughly 100 years that makes $T_{\rm prec}$ a good diagnostic tool in analyzing our timing experiments. Let us also note that at present the 3.5PN reactive contributions to \ddot{x} do not influence our estimates in any significant way. This is because its contribution to the rate of change of the binary black hole orbital period is ~ 0.00014 and this is within the error limits of our analysis.

The second test involves varying the astrophysical parameters of the model. The free parameter t_d already tests the different acceretion disk structures. Any errors in the model for the evolution of the radiating bubble affect primarily this parameter, not others. There are two more astro-

physical parameters which have fixed values in our model; here we will briefly discuss their influence on the solution. The disk level above or below the mean level is affected by the tides raised by the secondary. The effect of tides on the impact times was calculated by Valtonen (2007), and it is described by an analytical function of the impact distance. We have tested possible errors in this formula by varying the disk tidal level by a constant factor. It turns out that the level can vary anywhere between 40% and 200% of the standard value without affecting our result. No solutions were found if the disk level correction is outside this range. Another fixed parameter in the model is related to the asymmetry of the impact with respect to the central plane of the disk. First the secondary impacts the upper surface of the disk, initiates the evolution of the radiating bubble, and then one disk crossing time later it impacts the lower surface of the disk and initiates the evolution of the second radiating bubble (Ivanov et al. 1998). Since we observe the disk from one side only, we see one or the other of the two bubbles. Thus our model must include the delay by one crossing time when we observe the bubble from the 'lower' level. We derive the value 1.05 ± 0.15 crossing times for the delay from the illustrations of Ivanov et al. (1998). Since in the double impacts the radial speed changes its sign relative to us between the approaching part of the orbit and the receding part of the orbit, every second outburst must include the one crossing time delay. What happens if the delay is not exactly one crossing time? We have varied the delay by a constant factor, and found that if the delay is within the range of 0.85 - 1.20 crossing times, it does not affect our result. It is unlikely that the delay would in fact fall outside this range. However, if the delay is for some unknown reason much shorter than one crossing time, solutions are found down to the level of 0.55 of the crossing time, but then the spin value is greater than in our standard model. At the extreme, the spin can be as high as $\chi = 0.43$. As the correlation of Figure 6b shows, this possibility can be eliminated (or verified) in 2015. The same correlation still holds even if the delay is much less than unity.

5. Conclusions

The binary black hole in OJ287 is modelled to contain a spinning primary black hole with an accretion disk and a non-spinning secondary black hole. Using PN-accurate dynamics, relevant for such a system, we infer that the primary black hole should spin approximately at one quarter of the maximum spin rate allowed in general relativity. In addition, the 'no-hair theorem' of black holes (Misner at al. 1973) is supported by our model, although the testing is possible only to limited precision. The solutions concentrate around q = 1.0with one standard deviation of 0.3 units. These results are achieved with the help of new data on historical outbursts as well as using the most recent outburst light curves together with the timing model for OJ287 outbursts (Valtonen 2007). To obtain the above estimate for the Kerr parameter χ and the no-hair parameter q, we have assumed that the spin of the primary black hole is initially (150 yrs ago) aligned with respect to the spin of accretion disk. Further, a polar orbit is assumed as in previous work. The main justification for the polar orbit is the sudden fade of OJ287 over a wide range of wavelengths in 1989, presumably because of an eclipse of the jet by the secondary (Takalo et al. 1990). The polar orbit was also used to justify the rather modest rise of flux in 1995, possibly because the secondary moved parallel to the disk axis after the disk impact and blocked off some of the optical emission (Valtonen et al. 2006b).

What happens if these conditions are not satisfied? Sundelius et al. (1997) carried out simulations with a number of different inclinations between the disk and the orbit, and found that the inclination makes no difference. This is not surprising since the impacts occur along the line of nodes, and the timing of the impacts is not a function of the impact angle. In this work we have tried varying the spin angle relative to the disk, and found that within reasonable limits (we considered inclinations up to 10°) the results do not change. Again this is what is expected since the line of nodes circulates slowly in comparison with the orbital angular motion.

The reason why we would expect at least approximate alignment between the black hole spin and the disk spin is the Bardeen - Peterson effect

which tends to align the two spins. However, the alignment time scale is much slower (about 10^7 yr, Lodato & Pringle 2006) than the spin precession time (Fig. 4), and thus the disk does not follow the black hole spin exactly but only on average.

In this scenario, we have a unique solution and also a unique prediction for the next OJ287 outburst, expected in 2015. We should then be able to judge the correctness of the present solution. Note that an outburst is not expected in 2015 in any simple extrapolation from past observations, as it is well before the the average 12 yr cycle is due, and thus it is a sensitive test of the general model as well as a test for the spin of the primary black hole.

In the meantime, there is an additional observation which supports the spin value that has been derived here. OJ287 has a basic 46±3 day periodicity (Wu et al. 2006), which may be related to the innermost stable orbit in the accretion disk. However, since we presumably observe the accretion disk almost face on, and there is an m = 2 mode wave disturbance in the disk, this is likely to refer to one half of the period. Considering also the redshift of the system, and the primary mass value given in Table 4 this corresponds to the spin of $\chi = 0.35 \pm 0.06$ (McClintock et al. 2006). The uncertainty of 0.06 units is related to the width of the trough in the structure function of the flux variations.

It will be interesting to explore the consequence of allowing the secondary black hole to spin. This will require including the leading order spin-spin interactions, appearing at the 2PN order, to the inspiral dynamics (Kidder 1995). We are also planning to probe the effect the higher order contributions to the spin-orbit coupling, entering the binary black hole binary dynamics at the 2.5PN order (Faye et al. 2006).

There are at least 5 additional outbursts in the historical record which have not yet been been accurately observed. If new data of these outbursts are found it will open up the possibility of improving the model and studying higher order effects. Searches of plate archives are planned for this purpose.

We are grateful to Gerhard Schäfer and Cliff Will for helpful discussions on the dynamics of spinning black hole binaries. We also thank Marianne Vestergaard, Brandon Kelly and Masaki Iwasawa for information prior to publication, and the anonymous referee for providing results of a calculation, as well as for other suggestions for improving the paper. AG is partly supported by DFG's SFB/TR 7 "Gravitational Wave Astronomy" and DLR (Deutsches Zentrum für Luft- und Raumfahrt). RH acknowledges the Grant Agency of the Czech Republic, grants 102/09/0997 and 205/08/1207, and MSMT ME0927. MB and RH acknowledges partial support by the Smithsonian Institution/CfA.

REFERENCES

Arp, H. 1979, ApJ, 250, 31

- Barker, B. M. & O'Connell, R. F. 1975, PhRvD, 12, 329
- Baumgardt, H., Gualandris, A. & Portegies Zwart, S. 2006, MNRAS, 372, 174
- Bessell, M. S. 1979, PASP, 91, 589
- Brenneman, L. W. and Reynolds, C. S., 2006, ApJ 652, 1028
- Comerford, J.M., Gerke, B.F., Newman, J.A., Davis, M., Yan, R., Cooper, M.C., Faber, S.M., Koo, D.C., Coil, A.L., Rosario, D.J. & Dutton, A.A. 2009, ApJ, 698, 956
- Craine, E. R. 1977, A handbook of quasistellar and BL Lacertae objects, Astronomy and Astrophysics Series, Tucson: Pachart.
- Damour, T. 1982, C.R. Acad. Sci. Paris 294, (II), 1355
- Faye, G., Blanchet, L. & Buonanno, A. 2006, PhRvD, 74, 104034, 2006.
- Genzel, R., Schodel, R., Ott, T., Eckart, A., Alexander, T., Lacombe, F., Rouan, D. and Aschenbach, B. 2003, Nature 425, 934
- Gou,L., McClintock, J.E., Liu, J., Narayan, R., Steiner, J.F., Remillard, R.A., Orosz, J.A. and Davis, S.W. 2009, ApJ (submited), arXiv:0901.0920

- Hudec, R. 2006, Proceedings of conference Virtual Observatory: Plate Content Digitization, Archive Mining and Image Sequence Processing, Astro workshop, Sofia, Bulgaria, Heron Press 2005, p. 197
- Innis, J.L., Borisova, A.P., Coates, D.W. & Tsvetkov, M.K. 2004, MNRAS, 355, 591
- Ivanov, P.B., Igumenshchev, I.V. & Novikov, I.D. 1998, ApJ, 507, 131
- Iwasawa, M., An, S., Matsubayashi, T., Funato, Y. & Makino, J. 2009, preprint
- Kidder, L. E. 1995, PhRvD, 52, 821
- Kroll, P. & Neugebauer, P. 1993, A&A, 273, 341
- Kroll, P and Berthold, T. 2005. Scanning Activities at Sonneberg Observatory. SCAN-IT 3: 12-14.
- Lehto, H.J., & Valtonen, M.J. 1996, ApJ, 460, 207
- Liu, J., McClintock, J.E., Narayan, R., Davis, S.W. and Orosz, J.A. 2008, ApJ, 679, L37
- Lodato, G., & Pringle, J.E. 2006, MNRAS, 368, 1196
- Matsubayashi, T., Makino, J. & Ebisuzaki, T. 2007, ApJ, 656, 879
- McClintock, J.E., Shafee, R., Narayan, R., Remillard, R.A., Davis, S.W. and Li, L.-X. 2006, ApJ, 652, 518
- Memmesheimer, R.-M., Gopakumar, A., & Schäfer, G. 2004, Phys. Rev. D, 70, 104011
- Misner, C.W., Thorne, K.S. and Wheeler, J.A. 1973, Gravitation, W.H. Freeman & Co; New York, p. 876
- Mora, T., & Will, C. M. 2004, Phys. Rev. D, 69, 104021
- Rampadarath, H., Valtonen, M. J., & Saunders, R. The Central Engine of Active Galactic Nuclei, Eds. Luis C. Ho & Jian-Min Wang, ASP Conf. Ser., 373, 243
- Sesana, A., Haardt, F. & Madau, P. 2008, ApJ, 686, 432

- Shafee, R., McClintock, J.E., Narayan, R., Davis, S.W., Li, L.-X. & Remillard, R.A. 2006, ApJ, 636, L113
- Sillanpää, A., Haarala, S., Valtonen, M.J., Sundelius, B. & Byrd, G.G. 1988, ApJ, 325, 628

Sillanpää et al. 1996a, A&A, 305, L17

Sillanpää et al. 1996b, A&A, 315, L13

- Sundelius, B., Wahde, M., Lehto, H.J. & Valtonen, M.J., 1996, Blazar Continuum Variability, ASP Conf. Ser., 110, 99
- Sundelius, B., Wahde, M., Lehto, H.J. & Valtonen, M.J., 1997, ApJ, 484, 180
- Volonteri, M.; Miller, J.M. & Dotti, M. 2009, arXiv:0903.3947v1[astro-ph]
- Takalo, L. O., Sillanpää, A., Nilsson, K., Kidger, M. & de Diego, J. A., 1994, A&AS, 104, 115
- Takalo, L. O., Kidger, M., de Diego, J. A., Sillanpää, A., Piirola, V., Teräsranta, H. 1990 A&AS, 83, 459.
- Thorne, K.S. 1980, Rev.Mod.Phys., 52, 299
- Valtonen, M.J. & Lehto, H.J. 1997, ApJ, 481, L5

Valtonen, M.J. et al. 2006a, ApJ, 643, L9

Valtonen, M.J. et al. 2006b, ApJ, 646, 36

Valtonen, M.J. 2007, ApJ, 659, 1074

- Valtonen, M.J., Kidger, M., Lehto, H. & Poyner, G., 2008a, A&A, 477, 407
- Valtonen, M.J. 2008, RevMexA&Ap, 32, 22
- Valtonen, M.J. et al., 2008b, Nature, 452, 851
- Vestergaard, M., Fan, X., Tremonti, C.A., Osmer, P.O. & Richards, G.T. 2008, ApJ, 674, L1
- Will, C. M. 2008, ApJ 674, L25-L28.
- Wex, N. and Kopeikin, S.M. 1999, ApJ, 514, 388
- Wu, J., Zhou, X., Wu, X.-B., Liu, F.-K., Peng, B., Ma, J., Wu, Z., Jiang, Z., Chen, J., 2006, AJ, 132, 1256.

This 2-column preprint was prepared with the AAS ${\rm LAT}_{\rm E}{\rm X}$ macros v5.2.