# Lattice thermal conductivity of ultra high temperature ceramics $ZrB_2$ and $HfB_2$ from atomistic simulations

John W. Lawson,<sup>1, a)</sup> Murray S. Daw,<sup>2</sup> and Charles W. Bauschlicher, Jr.<sup>3</sup> <sup>1)</sup> Thermal Protection Materials Branch, Mail Stop 234-1, NASA Ames Research Center, Moffett Field, CA 94035 <sup>2)</sup> Department of Physics and Astronomy, Clemson University, Clemson, SC 29631 <sup>3)</sup> Entry Systems and Technology Division, Mail Stop 230-3, NASA Ames Research Center, Moffett Field, CA 94035

Atomistic Green-Kubo simulations are performed to evaluate the lattice thermal conductivity for single crystals of the ultra high temperature ceramics  $ZrB_2$  and  $HfB_2$  for a range of temperatures. Recently developed interatomic potentials are used for these simulations. Heat current correlation functions show rapid oscillations which can be identified with mixed metal-Boron optical phonon modes. Agreement with available experimental data is good.

<sup>&</sup>lt;sup>a)</sup>Electronic mail: John.W.Lawson@nasa.gov

The class of materials referred to as ultra high temperature ceramics (UHTC), including  $ZrB_2$  and  $HfB_2$ , have high melting points, good chemical stability and reasonable mechanical properties. They are candidate materials for applications involving high temperature environments such as sharp leading edges for hypersonic vehicles, propulsion systems and refractory crucibles<sup>1–3</sup>. They have also been discussed as buffer materials for microelectronics<sup>4</sup>. Unlike most ceramics, these materials are distinguished by their high thermal conductivity. High thermal conductivity offers a number of advantages for high temperature applications, including improved thermal shock resistance and enhanced thermal radiation by efficient distribution of thermal energy over available surfaces.

 $ZrB_2$  and  $HfB_2$  are broadly similar materials, but have nontrivial differences. Zr and Hf have comparable atomic radii and valence electronic structure, making their diboride analogues electronically almost indistinguishable. However, the large mass difference between Zr and Hf atoms lead to significant deviations especially in the vibrational spectra of the diborides. These differences are expected to affect their lattice thermal conductivity as well. The crystal structure of  $ZrB_2$  and  $HfB_2$  is the  $AlB_2$ -type C32 with space group P6/mmm. These materials are layered with alternating planes of closed packed hexagonal Zr/Hf and open hexagonal, graphitic B. Metal atoms are situated directly above/below 6-membered rings in the adjacent Boron planes. A detailed *ab initio* study of the structure and properties of these materials was recently presented<sup>6</sup>.

High thermal conductivity ceramics such as  $ZrB_2$  and  $HfB_2$  have significant contributions from both electronic and phononic thermal carriers to the total thermal conductivity  $\kappa_{tot}^{5}$ . The electronic component  $\kappa_e$  can be estimated from the electrical conductivity  $\sigma$  using the Weidemann-Franz (WF) empirical relation,  $\kappa_e = \kappa_0 \sigma T$ , where  $\kappa_0$  is the Lorentz constant  $(2.45 \times 10^{-8} W \cdot \Omega \cdot K^{-2})$  and T is the temperature. The phonon part  $\kappa_{ph}$  cannot be measured directly and is usually inferred by subtracting  $\kappa_e$  from  $\kappa_{tot}$ . The lattice thermal conductivity can be accessed directly however from molecular dynamics (MD) simulations.

Thermal conductivity measurements for single crystal  $ZrB_2$  at room temperature have been reported as  $140W/(m \cdot K)$  in the basal direction and  $100W/(m \cdot K)$  along the c-axis<sup>11</sup>. These single sample results included neither a characterization of defects which will reduce  $\kappa_{tot}$  nor individual estimates for  $\kappa_e$  and  $\kappa_{ph}$ . Thermal conductivity data has not been reported for single crystal  $HfB_2$  although such samples have been fabricated<sup>12</sup>.

Thermal conductivity of polycrystalline  $ZrB_2$  and  $HfB_2$  has been more thoroughly studied<sup>8–10</sup>. Room temperature measurements give  $60W/(m \cdot K)$  for  $ZrB_2$ and  $104W/(m \cdot K)$  for  $HfB_2$ . The reduction of  $\kappa_{tot}$  relative to single crystals comes primarily from the thermal resistance of grain boundaries. Variations of  $\kappa_{tot}$  with grain size can be substantial<sup>8,10</sup>. For  $ZrB_2$  at 300K,  $\kappa_e$  was estimated to be  $32W/(m \cdot K)$ using the WF relation, giving  $28W/(m \cdot K)$  for  $\kappa_{ph}$ . As a function of temperature,  $\kappa_{tot}$  for polycrystalline  $ZrB_2$  rises gradually up to at least 1800K primarily due to a monotonically increasing  $\kappa_e$ . Conversely,  $\kappa_{ph}$  decreases as 1/T, saturating to a value of  $18W/(m \cdot K)$  above 1000K which is well above the Debye temperature  $(T_D = 750K)$ for this material. For  $HfB_2$ ,  $\kappa_{tot}$  is generally higher than for  $ZrB_2$  although a detailed comparison controlling for defect distributions and microstructure has not been done. Separate estimates for  $\kappa_{ph}$  in  $HfB_2$  have not been made although behavior similar to  $ZrB_2$  is expected. Based on these results, we estimate the lattice contribution to  $\kappa_{tot}$  to be on the order of 40%. This suggests for single crystals that the lattice component will be at least  $56W/(m \cdot K)$  within the planes and  $40W/(m \cdot K)$  in the normal direction.

Recently, we developed Tersoff style interatomic potentials<sup>7</sup> for  $ZrB_2$  and  $HfB_2$ . In this paper, we report results of atomistic Green-Kubo simulations of the lattice thermal conductivity  $\kappa_{ph}$  for single crystal  $ZrB_2$  and  $HfB_2$ . Direct measurement of  $\kappa_{ph}$  is difficult in materials with high  $\kappa_e$ , therefore, simulations of the lattice component can be useful to isolate that particular thermal conduction mechanism. These computations represent the first atomistic simulations for  $ZrB_2$  and  $HfB_2$  and also the first nontrivial test of these new potentials.

#### I. METHOD

The Green-Kubo theorem relates the lattice thermal conductivity tensor  $\kappa_{ij}$  to the integral of the ensemble average of the time correlation function of the heat current  $J_i(t)$ 

$$\kappa_{ij} = \frac{V}{k_B T^2} \int_0^\infty \langle J_i(0) J_j(t) \rangle dt \tag{1}$$

where i, j = x, y, z, V is the volume,  $k_B$  is Boltzmann's constant and T is the temperature. The instantaneous heat current can be evaluated from the phase space configuration of the system at time t as

$$\vec{J}(t) = \frac{1}{V} \left[ \sum_{i} e_{i} \vec{v}_{i} + \sum_{i < j} (\vec{f}_{ij} \cdot \vec{v}_{j}) \vec{x}_{ij} \right]$$
(2)

where  $e_i$  is the per atom energy of atom i,  $\vec{f}_{ij}$  is the force on atom i due to neighbor j,  $\vec{v}_i$  is the velocity of atom i and  $\vec{x}_{ij} = \vec{x}_i - \vec{x}_j$  where  $\vec{x}_i$  is the position vector of atom i.

MD simulations were performed using the LAMMPS package<sup>14</sup>. Systems were prepared first with a NPT run to allow the volume to expand, followed by a NVE run to equilibrate the system at the desired T. Timsteps ranging from 0.1fs to 1fs were used as required to maintain energy conservation. Larger timesteps were generally used at low T and smaller timesteps at higher T. After equilibration, time series data for the heat current was collected under NVE. To reduce statistical noise for  $\kappa$ , long NVE runs were required. For lower temperatures, T = 300K for example, runs of 10ns with a 1fs timestep were performed. For higher temperatures with smaller timesteps, runs with a comparable or larger number of steps were used. The largest number of steps considered was  $4 \times 10^7$  steps. Eight independent simulations were performed for each system and at each temperature to control for the randomized initial velocities.

Correlation functions were evaluated from the heat current time series. To increase the statistics, correlations were considered in a sliding window through the data set. This approach gives errors that increase with the correlation time. The integral of the heat current correlation function (*HCCF*)  $C_{ij}(t) = \langle J_i(0)J_j(t) \rangle$  was evaluated using the trapezoid rule. Time correlations up to 200*ps* gave well-converged values for the thermal conductivity.

Recently derived Tersoff style interatomic potentials<sup>7</sup> were used for both  $ZrB_2$  and  $HfB_2$ . For  $ZrB_2$ , two potentials were developed that were denoted "Pot 1" and "Pot 2". "Pot 2" however gives lattice thermal conductivity values for  $\kappa_{zz}$  that are higher than the in-plane component which is not consistent with experiment. "Pot 1" does give the correct ordering, and therefore we focus our investigations using it.

Unit cells contain 12 atoms with 4 Zr/Hf atoms and 8 Boron atoms. Simulation cells of size  $8 \times 8 \times 16$  were utilized giving 12,288 atoms. Thermal conductivity values are well converged with respect to system size at this level.

## II. RESULTS

Lattice thermal conductivity was obtained for both  $ZrB_2$  and  $HfB_2$  at temperatures of T = 300K, 600K, 800K, 1000K. In Fig 1, the normalized  $HCCF C_{xx}(t)$  is presented for three different systems:  $ZrB_2$  at T = 300K,  $HfB_2$  at T = 300K and  $HfB_2$  at T = 1000K. Analogous results can be obtained for  $C_{yy}$  and  $C_{zz}$ . A distinctive feature of these curves is their rapid and regular oscillation. The oscillation frequency and decay for  $ZrB_2$  and  $HfB_2$  at 300K is similar, reflecting the broad commonalities of these materials. However, for  $HfB_2$  at 1000K, there is a significantly stronger damping. These features will be directly reflected in the values for  $\kappa$ . This oscillatory behavior is different from many HCCF reported in the literature. The HCCF for Silicon, for example, decays monotonically without any oscillations<sup>15</sup>. Oscillatory HCCF have been observed previously, usually in systems with nontrivial mass differences<sup>16</sup>.

The *HCCF* oscillations can be analyzed in more detail by examining the Fourier transform. In Fig 2, the power spectra for six different *HCCF* are displayed: the  $C_{xx}$  and  $C_{zz}$  components for  $ZrB_2$  at T = 300K and the same components for  $HfB_2$  at T = 300K and at T = 1000K. Interestingly, the spectra are peaked around single frequencies which can be identified with specific optical phonon modes. Phonon spectra for these interatomic potentials have been calculated previously<sup>7</sup>. For example, for  $ZrB_2$  at T = 300K, the power spectra for  $C_{xx}$  spikes at  $\omega = 364cm^{-1}$ .

This frequency corresponds precisely to the in-plane Zr - B optical phonon mode. Similarly, the  $C_{zz}$  spectra spikes at  $\omega = 510 cm^{-1}$  which matches the out-of-plane Zr - B optical phonon mode. Analogous results are shown for  $HfB_2$  at T = 300K. For  $HfB_2$  at 1000K, we see a broadening of the peaks due to anharmonic effects.

Numerical integration of the HCCF is shown in Fig 3 for  $ZrB_2$  and  $HfB_2$  at T = 300K as a function of the upper integration limit  $\tau$ . For each material, two independent components of the thermal conductivity tensor are shown:  $\kappa_{||}$  is the average of the symmetric in-plane directions  $\kappa_{xx}$  and  $\kappa_{yy}$ , and  $\kappa_{zz}$  is normal to the planes. As can be seen, the curves plateau above 100ps indicating largely converged integrals. Values for the  $ZrB_2$  lattice thermal conductivity when integrated out to 200ps are  $60W/(m \cdot K)$  for the in-plane component and  $41W/(m \cdot K)$  in the normal direction. For  $HfB_2$ , the values are  $74W/(m \cdot K)$  and  $63W/(m \cdot K)$ , respectively. For both of these materials,  $\kappa_{zz}$  is less than  $\kappa_{||}$  which agrees with the experimental ordering. Values for  $HfB_2$  are also higher than for  $ZrB_2$ .

Results for the HCCF are relatively free of statistical noise, which is a consequence of the very long runs we performed. Other methods have been reported in the literature to obtain reliable numbers from shorter runs. For example, fitting the HCCFto sums of exponentials has been proposed. However, the correct analytic form is not known at this time. Therefore, this approach could introduce errors. Modern computer power appears to be adequate to obtain sufficient statistical convergence without fitting.

Next we consider the temperature dependence of the lattice thermal conductivity. In Fig 4, we plot both the in-plane  $\kappa_{||}$  and the normal  $\kappa_{zz}$  conductivities at four different temperatures T = 300K, 600K, 800K, 1000K for  $ZrB_2$  and  $HfB_2$ . As expected, there is a rapid decrease as a function of T. In this temperature regime, anharmonic phonon scattering dominates with the phonon mean free path decreasing as 1/T. Fits of the different data sets to 1/T are shown in the graph. All four curves converge to similar values for  $\kappa$  at high T, which at T = 1000K is about  $5W/(m \cdot K)$ . Compared to experiment however the high T values obtained from our simulations for  $\kappa$  are probably too low. Lattice thermal conductivity for polycrystalline  $ZrB_2$  for example saturates around  $18W/(m \cdot K)$  which can be considered a lower bound for our single crystal results. The low  $\kappa$  values at high T most likely reflect a limitation in the description of the anharmonic part of the interatomic potentials.

## III. DISCUSSION

Further insight can be obtained by considering the approximate relation  $\bar{\kappa}_{ph} =$  $\frac{1}{3}\rho C v_s \lambda_{ph}$  where  $\rho$  is the density, C is the specific heat,  $v_s$  is the velocity of sound,  $\lambda_{ph}$ is the phonon mean free path and  $\bar{\kappa}_{ph}$  is the isotropic lattice thermal conductivity. Both experimental and computed values for these quantities are given in Table I. The specific heat of these materials is comparable with a value of  $\sim 48J/(mol \cdot K)$ . The velocity of sound can be evaluated using  $v_s = 0.87 \sqrt{E/\rho}$  where E is the bulk modulus, giving 5.16km/s for  $ZrB_2$  and 3.78km/s for  $HfB_2$  based on the experimental values while giving 5.45 km/s for  $ZrB_2$  and 5.29 km/s for  $HfB_2$  based on values from the interatomic potentials. Since  $v_s \sim \sqrt{1/M}$ ,  $ZrB_2$  is expected to have a higher  $v_s$ than  $HfB_2$  which is reflected in the  $v_s$  derived from experimental numbers. However, the  $HfB_2$  interatomic potential gives a modulus too high by a factor of 2X, thus the theoretical values of  $v_s$  for the two materials are comparable. Estimates for the phonon mean free path can be obtained using experimental and simulation results for  $\bar{\kappa}_{ph}$ . For  $ZrB_2$  at 300K, an experimental estimate of  $51W/(m \cdot K)$  for  $\bar{\kappa}_{ph}$  gives  $\lambda_{ph} = 11.3nm$  while the simulation value of  $54W/(m \cdot K)$  for  $\bar{\kappa}_{ph}$  gives  $\lambda_{ph} = 11.4nm$ . These results are in very good agreement, although an accurate experimental estimate for  $\bar{\kappa}_{ph}$  requires further study. For  $HfB_2$  at 300K, experimental data is not available. The simulation value of  $70W/(m \cdot K)$  for  $\bar{\kappa}_{ph}$  gives  $\lambda_{ph} = 14.3nm$  for that material.

In this paper, atomistic Green-Kubo simulations for the lattice thermal conductivity of  $ZrB_2$  and  $HfB_2$  were performed for a range of temperatures. Interatomic potentials for these materials were recently developed and this paper represents the first non-trivial test of those potentials. Oscillations in the heat current correlation functions can be identified with mixed Zr/Hf-B optical phonon modes arising from the large metal/Boron mass difference. Agreement with available experimental results is very good at room temperature, but is probably too low at higher temperatures e.g. T = 1000K.

#### IV. ACKNOWLEDGMENTS

J.W.L. and C.W.B. are civil servants in the Entry Systems and Technology Division. M.S.D was supported under a NASA prime contract to ELORET Corporation.

### REFERENCES

- <sup>1</sup>M.J. Gasch, D.T. Ellerby and S.M. Johnson, "Ultra High Temperature Ceramic Composites" in N.P. Bansal, ed., Handbook of Ceramic Composites, Boston: Kluwer Academic, p. 197-224, 2005
- <sup>2</sup>W.G. Fahrenholtz, G.E. Hilmas, I.G. Talmy and J.A. Zaykoski, "Refractory Diborides of Zirconium and Hafnium", J. Am. Ceram. Soc. 90:1347, 2007
- <sup>3</sup>S.M. Johnson, M.J. Gasch, T.H. Squire, J.W. Lawson, M.M. Stackpoole, M.I. Gusman, "Ultra high temperature ceramics: issues and prospects", Proc. 7th International Conference on High Temperature Ceramic Matrix Composites (HT-CMC7) 819-831, 2010
- <sup>4</sup>Y. Yamada-Takamura, Z. T. Wang, Y. Fujikawa, T. Sakurai, Q. K. Xue, J. Tolle, P.-L. Liu, A. V. G. Chizmeshya, J. Kouvetakis, and I. S. T. Tsong, "Surface and Interface Studies of *GaN* Epitaxy on *Si*(111) via *ZrB*<sub>2</sub> Buffer Layers", Phys. Rev. Lett. 95:266105, 2005; T. N. Oder, P. Martin, J. Y. Lin, H. X. Jiang, J. R. Williams, and T. Isaacs-Smith, "Thermally stable Schottky contacts on n-type *GaN* using *ZrB*<sub>2</sub>", Appl. Phys. Lett. 88:183505, 2006
- <sup>5</sup>W.S Williams, "Transition metal carbides, nitrides, and borides for electronic applications", JOM-Journal of the Minerals, Metals & Materials Society, 49:38, 1997; W.S Williams, "The thermal conductivity of metallic ceramic", JOM-Journal of the Minerals, Metals & Materials Society, 50:62, 1998
- <sup>6</sup>J.W. Lawson, C.W. Bauschicher and M.S. Daw, "Ab initio calculations of electronic, mechanical and thermal properties of ZrB<sub>2</sub> and HfB<sub>2</sub>" J. Am. Ceram. Soc, in press, 2011
- <sup>7</sup>M.S. Daw, J.W. Lawson and C.W. Bauschicher, "Interatomic potentials for Zirconium Diboride and Hafnium Diboride", Comp. Mat. Sci. 50:2828, 2011

- <sup>8</sup>J.W. Zimmermann, G.E. Hilmas, W.G. Fahrenholtz, R.B. Dinwiddie, W.D. Porter and H. Wang, "Thermophysical Properties of  $ZrB_2$  and  $ZrB_2SiC$  Ceramics", J. Am. Cerm. Soc. 91:1405, 2008
- <sup>9</sup>M.J. Gasch, S.M. Johnson and J. Marschall, "Thermal Conductivity Characterization of Hafnium Diboride-Based Ultra-High-Temperature Ceramics", J. Am. Cerm. Soc. 91:1423, 2008
- <sup>10</sup>L. Zhang, D.A. Pejakovic, J. Marschall and M. Gasch, "Thermal and electrical transport properties of spark plasma-sintered  $HfB_2$  and  $ZrB_2$  ceramics", J. Am. Cerm. Soc., in press, 2011
- <sup>11</sup>H. Kinoshita, S. Otani, S. Kamiyama, H. Amano, I. Akasaki, J. Suda and H. Matsunami, "Zirconium Diboride (0001) as an Electrically Conductive Lattice-Matched Substrate for Gallium Nitride", Jpn. J. Appl. Phys. 40:L1280, 2001
- $^{12}$ W. Hayami, R. Souda, T. Aizawa and T. Tanaka, "Structural analysis of the  $HfB_2(0001)$  surface by impact-collision ion scattering spectroscopy", Surf. Sci. 415:433, 1998
- <sup>13</sup>E. Wuchina, M. Opeka, S. Causey, K. Buesking, J. Spain, A. Cull, J. Routbort and F. Guitierrez-Mora, "Designing for ultrahigh-temperature applications: The mechanical and thermal properties of  $HfB_2$ ,  $HfC_x$ ,  $HfN_x$  and  $\alpha Hf(N)$ ", J. Mat. Sci. 39:5939, 2004
- <sup>14</sup>S. Plimpton, "Fast Parallel Algorithms for Short-Range Molecular Dynamics", J Comp Phys, 117:1, 1995
- <sup>15</sup>P.K. Schelling, S.R. Phillpot and P. Keblinshki, "Comparison of atomic-level simulation methods for computing thermal conductivity", Phys. Rev. B 65:144306, 2002
- <sup>16</sup>J. Che, T. Cagin, W. Deng and W.A. Goddard, "Thermal conductivity of diamond and related materials from molecular dynamics simulations", J. Phys. Chem. 113:6888, 2000

	$\rho(g/cm^3)$	$T_{melt}(K)$	$T_D(K)$	$C(J/(mol\cdot K))$	E(GPa)	$v_s(km/s)$	$\lambda_{ph}(nm)$	$\bar{\kappa}_{ph}(W/m \cdot K)$
$ZrB_2$ Exp.	6.119	3518	750	48.2	215	5.16	11.3	51
MD					240	5.45	11.4	54
$HfB_2$ Exp.	11.212	3653	565	49.5	212	3.78	N/A	N/A
MD					415	5.29	14.3	70

TABLE I. Room temperature properties for single crystal  $ZrB_2$  and  $HfB_2$  where  $\rho$  is the density,  $T_{melt}$  is the melting temperature,  $T_D$  is the Debye temperature,  $v_s$  is the velocity of sound calculated from  $v_s = 0.87\sqrt{E/\rho}$  where E is the bulk modulus,  $\lambda_{ph}$  is the phonon mean free path calculated from  $\bar{\kappa}_{ph} = \frac{1}{3}\rho C v_s \lambda_{ph}$  and  $\bar{\kappa}_{ph}$  is the isotropic lattice thermal conductivity.

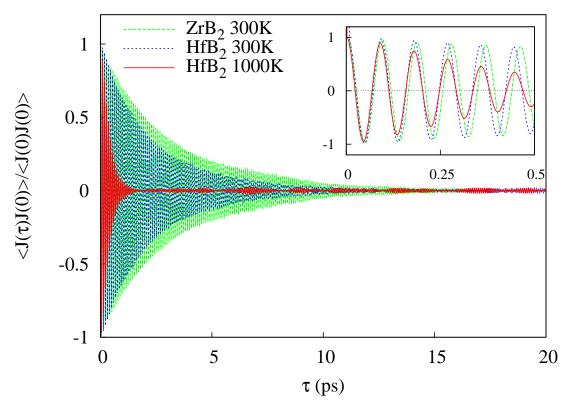


FIG. 1. Normalized heat current correlation function (HCCF) for  $C_{xx}(\tau)$  as a function of time. Unlike monoatomic systems, the HCCF for  $ZrB_2$  and  $HfB_2$  have rapid, regular oscillations.

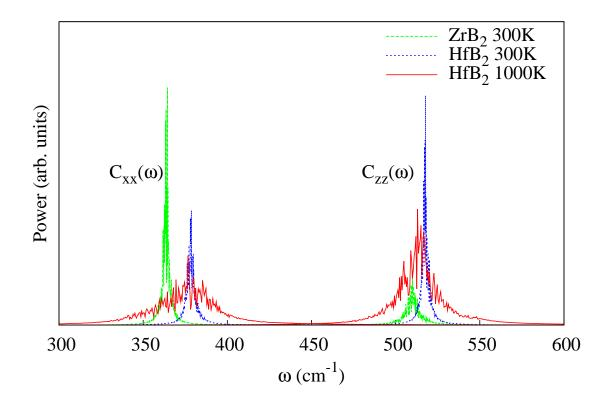


FIG. 2. Power spectra of six heat current correlation functions obtained from Fourier transformation. Low temperature spectra are peaked around a single frequency identified with mixed metal-Boron optical phonon modes.

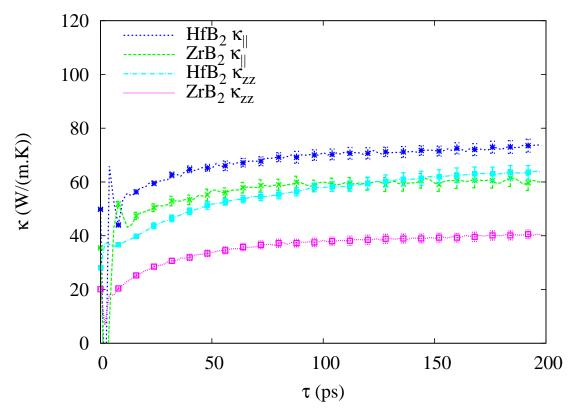


FIG. 3. Integrated *HCCF* as a function of the upper integration limit  $\tau$  giving both inplane (x-y plane)  $\kappa_{\parallel}$  and out-of-plane (z-direction)  $\kappa_{zz}$  conductivities at 300K for  $ZrB_2$ and  $HfB_2$ .

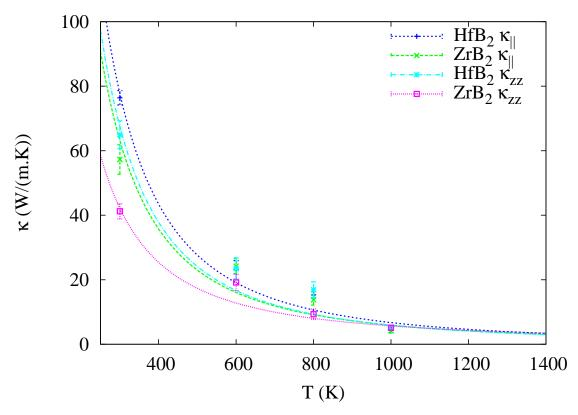


FIG. 4. In-plane  $\kappa_{||}$  and out-of-plane  $\kappa_{zz}$  lattice thermal conductivity as a function of temperature for  $ZrB_2$  and  $HfB_2$ . Curves are fits of the data to 1/T.