# Liverpool Telescope 2: a new robotic facility for rapid transient follow-up

C.M. Copperwheat · I.A. Steele · R.M. Barnsley · S.D. Bates · D. Bersier · M.F. Bode · D. Carter · N.R. Clay · C.A. Collins · M.J. Darnley · C.J. Davis · C.M. Gutierrez · D.J. Harman · P.A. James · J.H. Knapen · S. Kobayashi · J.M. Marchant · P.A. Mazzali · C.J. Mottram · C.G. Mundell · A. Newsam · A. Oscoz · E. Palle · A. Piascik · R. Rebolo · R.J. Smith

Received: date / Accepted: date

Abstract The Liverpool Telescope is one of the world's premier facilities for time domain astronomy. The time domain landscape is set to radically change in the coming decade, with synoptic all-sky surveys such as LSST providing huge numbers of transient detections on a nightly basis; transient detections across the electromagnetic spectrum from other major facilities such as SVOM, SKA and CTA; and the era of 'multi-messenger astronomy', wherein astrophysical events are detected via non-electromagnetic means, such as neutrino or gravitational wave emission. We describe here our plans for the Liverpool Telescope 2: a new robotic telescope designed to capitalise on this new era of time domain astronomy. LT2 will be a 4-metre class facility co-located with the Liverpool Telescope at the Observatorio del Roque de Los Muchachos on the Canary island of La Palma. The telescope will be designed for extremely

C.M. Copperwheat · I.A. Steele · R.M. Barnsley · S.D. Bates · D. Bersier · M.F. Bode · D. Carter · N.R. Clay · C.A. Collins · M.J. Darnley · C.J. Davis · D.J. Harman · P.A. James · S. Kobayashi · J.M. Marchant · P.A. Mazzali · C.J. Mottram · C.G. Mundell · A. Newsam · A. Piascik · R.J. Smith

Astrophysics Research Institute, Liverpool John Moores University, IC2, Liverpool Science Park, 146 Brownlow Hill, Liverpool, L3 5RF, UK E-mail: c.m.copperwheat@ljmu.ac.uk

C.M. Gutierrez · J.H. Knapen · A. Oscoz · E. Palle · R. Rebolo Instituto de Astrofísica de Canarias, E-38200 La Laguna, Tenerife, Spain Departamento de Astrofísica, Universidad de La Laguna, E-38205 La Laguna, Tenerife, Spain

rapid response: the aim is that the telescope will take data within 30 seconds of the receipt of a trigger from another facility. The motivation for this is twofold: firstly it will make it a world-leading facility for the study of fast fading transients and explosive phenomena discovered at early times. Secondly, it will enable large-scale programmes of low-to-intermediate resolution spectral classification of transients to be performed with great efficiency. In the target-rich environment of the LSST era, minimising acquisition overheads will be key to maximising the science gains from any follow-up programme. The telescope will have a diverse instrument suite which is simultaneously mounted for automatic changes, but it is envisaged that the primary instrument will be an intermediate resolution, optical/infrared spectrograph for scientific exploitation of transients discovered with the next generation of synoptic survey facilities. In this paper we outline the core science drivers for the telescope, and the requirements for the optical and mechanical design.

**Keywords** Telescopes · Robotic · Spectrographs · Supernovae · Gamma-ray bursts · Gravitational waves

#### 1 Introduction

The Liverpool Telescope (LT; Steele et al 2004) is a 2.0 metre robotic telescope owned and operated by the Astrophysics Research Institute (ARI) at Liverpool John Moores University (LJMU). It is located at the Observatorio del Roque de Los Muchachos (ORM), on the Canary island of La Palma, Spain. LT's operation is supported by funding from LJMU, the UK Science and Technology Facilities Council, and several other partners. The telescope is managed remotely from the ARI in Liverpool but is completely autonomous throughout the night; the robotic control software is responsible for safe operation of the telescope and chooses what and when to observe from a user-defined list of targets. Science operations began in 2004, and the telescope is now in a mature phase of operation with a diverse and stable instrument suite<sup>1</sup>. It is expected the telescope will remain scientifically competitive until at least the beginning of the next decade.

Robotic telescopes are a particularly powerful tool for probing the time domain. Variable objects can be monitored on timescales from seconds to years with minimal user intervention, and the task of coordinating simultaneous observations with other ground and space based facilities is greatly simplified. Another key advantage of limiting human involvement is a very rapid reaction to unpredictable transient phenomena. This has proven to be a particular strength of the LT: as well as being robotic, the telescope is fast-slewing and features a novel clamshell design enclosure, which means on average the telescope can take data within 180 seconds of the receipt of a transient alert. The commencement of LT science operations in 2004 coincided somewhat serendipitously with the launch of the *Swift* Gamma Ray Burst (GRB) Mission

http://telescope.livjm.ac.uk/

(Gehrels et al, 2004). The rapidly-fading nature of GRB counterparts means that rapid reaction is essential for follow-up, and this is an area in which the LT has been particularly productive, contributing to many high-impact papers (e.g. Mundell et al 2007; Racusin et al 2008; Steele et al 2009; Abdo et al 2010; Thöne et al 2011; Mundell et al 2013). The operational life of the LT has also coincided with a rapid advancement in supernova (SN) studies. Wide field synoptic surveys such as the Palomar Transient Factory (PTF; Rau et al 2009) have enabled increasingly earlier discovery of large numbers of SNe. The LT has provided early-time photometric and spectroscopic follow-up of many such events (e.g. Pastorello et al 2007; Mazzali et al 2008; Valenti et al 2009; Perets et al 2010; Nugent et al 2011).

Wide field synoptic surveys have been extremely productive for transient science. The next decade will see upgrades to existing surveys as well as construction of the next generation of facilities. The most ambitious is the Large Synoptic Survey Telescope (LSST: Ivezic et al 2008), which is expected to see scientific first-light in 2021. LSST will image the entire Southern sky every three nights on average, and will release of order 10<sup>6</sup> alerts per night. This new era will require a new approach to follow-up: there will be huge numbers of supernovae discovered at early times and close to statistically complete samples of rare subtypes. At the same time, many of the photometric monitoring observations currently provided by follow-up facilities (such as the LT) will be provided 'for free' by the surveys themselves, however follow-up facilities will still be vital for spectroscopic classification and higher cadence photometric monitoring.

The profile of time domain astronomy will be further enhanced in the coming decade with a slew of new missions which will probe temporal variability and detect transient phenomena across the electromagnetic spectrum. These include major new facilities such as the Square Kilometre Array (SKA; Carilli and Rawlings 2004) and the Cherenkov Telescope Array (CTA: Actis et al 2011). Proposed space based missions such as the Swift successor SVOM (Paul et al, 2011) will detect high energy transients and provide triggers for rapid ground based follow-up. The next decade will also see the beginning of the era of 'multi-messenger' astronomy, in which astrophysical events are detected by non-electromagnetic means, such as via their neutrino emission using the IceCube detector (Karle et al, 2003). Advanced LIGO (Harry and LIGO Scientific Collaboration, 2010) will begin science operations in 2015, followed by Advanced Virgo (Degallaix et al, 2013) soon after. The array will reach full sensitivity in 2020, and is anticipated to make the first detections of gravitational wave emission. Detection of optical counterparts to gravitational wave events will be key for both verification and scientific exploitation of LIGO and Virgo detections.

This new era of time domain astronomy will require the next generation of robotic telescope for efficient follow-up. Therefore, in Autumn 2012, we began a feasibility study for a new facility, the 'Liverpool Telescope 2' (LT2), to come into operation around the beginning of the next decade. In this paper we provide an overall summary of the science drivers for this new telescope,

and the telescope design parameters which have been chosen to meet these science requirements.

#### 2 Main science drivers

#### 2.1 Supernovae

#### 2.1.1 Overview

Supernovae are of intrinsic interest as spectacular and catastrophic events which mark the end of the life of the star. They play a major role in the history of the Universe as end points of the evolution of different types of stars, as nuclear furnaces where heavy elements are produced and ejected into the interstellar medium, and as cosmographical beacons. The most well-known contemporary application is the use of SNe of Type Ia as standardizable candles to measure cosmic distances. Thanks to a relation between the intrinsic luminosity of SNe Ia and the width of their light curve, which is a directly observable quantity (Phillips, 1993; Phillips et al, 1999), SNe Ia have been instrumental in the discovery of dark energy (Riess et al, 1998; Perlmutter et al, 1999).

#### 2.1.2 Supernovae Ia

Despite their importance, we still know embarrassingly little about SNe Ia. The nature of the progenitor system is hotly debated, spurred by searches for surviving companions (Ruiz-Lapuente et al, 2004), traces of hydrogen from the companion (Mattila et al, 2005), or bumps in the light curves caused by interaction of the SN with the companion (Kasen et al., 2004), none of which seem to yield conclusive results. The classical single-degenerate (SD) scenario is now being challenged by the double-degenerate (DD) scenario (see, e.g. Schaefer and Pagnotta 2012); which was previously dismissed as it was thought to lead simply to an accretion-induced collapse of the white dwarf into a neutron star. The consistent light curves of SN Ia imply the masses of the progenitors are similar, and very close to the Chandrasekhar mass (Mazzali et al, 2007). However, in recent years a number of SNe have been observed in which the progenitor mass has been inferred to be significantly greater than the Chandrasekhar mass (e.g., SN2003fg, Astier et al 2006; Howell et al 2006; Scalzo et al 2010). The early-time spectra of these 'super-Chandrasekhar' SNe resemble those of other SNe Ia while their luminosity is about twice the average. This is difficult to reconcile with the SD paradigm, although attempts have been made (for example, a 'supermassive' white dwarf could be stabilised by rotation: see Hachisu et al 2012 and references therein). It is quite possible at this stage that there are multiple routes to a SN Ia explosion, which could have significant consequences for the use of SNe Ia as standard candles. For

recent discussions of SN Ia formation models see, e.g., Wang and Han (2012); Kushnir et al (2013); Maoz et al (2013).

Another key aspect which is not currently understood are the details of the explosion and the ensuing nucleosynthesis (e.g. the transition from deflagration to detonation). Turbulent deflagration models (Hillebrandt and Niemeyer, 2000; Röpke et al, 2007) of SNe Ia predict a large amount of unburned carbon and oxygen in the outer layers of the ejecta whereas delayed detonation models (Höflich et al, 2002; Kasen et al, 2009) predict that the carbon should be burned more completely and little or no C and O should be left at low velocities, which seems more in line with observations (Mazzali et al, 2007). The optimum time to probe for the carbon features is one week before maximum light (Parrent et al, 2011). SN2011fe was caught by PTF within hours of the explosion (Nugent et al, 2011), and the detection of unburned carbon and high velocity oxygen in the earliest spectrum (obtained with the LT) was the first decisive evidence that CO white dwarfs are SN Ia progenitors. Other high velocity features observed in early-time SN Ia spectra include Ca II and Si II. (Mazzali et al, 2005a). These features imply density enhancements due to a thick disc or high density companion wind surrounding the exploding white dwarf, which supports the SD models.

# 2.1.3 Core collapse supernovae

The population of core collapse SNe consists of a wide range of subclasses based on observed differences in the light curves or spectra of the aftermath of the explosion, which mostly reflect the size and degree of stripping of the progenitor at the time of explosion. It is important that we link these observed differences with differences in the physical parameters of the progenitors. One of the main heterogeneities is the presence or absence of hydrogen in the spectra. Type Ib/c SNe do not show hydrogen lines, (or strong silicon absorption, which distinguishes them from Type Ia), and this is attributed to the progenitor losing most of its hydrogen envelope prior to the core collapse. However, it now appears likely that a fraction of the envelope is lost in some of the subclasses of Type II SNe as well, with only those of Type IIP (the most common type; which show a plateau phase in their light curves) retaining most or all of their envelopes up until the explosion. There are likely many other parameters which affect the fate of the massive progenitor, such as the initial mass, metallicity, rotation rate, and the presence and properties of binary companions or magnetic fields. While there are many uncertainties, the study of core collapse SNe is more advanced than that of Type Ia SNe in one key aspect: stellar progenitors have been unambiguously discovered and identified (see Smartt 2009 and references therein). However, this has only been possible for the nearest SNe, and so has not provided any useful constraints on less common SN types. Also, no progenitor of any SNe Ic have been detected, despite their importance as hosts of GRBs in some cases, probably because these stars are intrinsically blue (Smartt, 2009). Studies of SNe environments have also been productive: Anderson and James (2008) showed that the positions of SNe Ib/c in late-type

galaxies correlate with  $H\alpha$  emission, but this is not true of Type II SNe. Since this emission requires a young population of massive stars, the implication is that Type Ib/c SNe come from a younger population of progenitors.

The connection with long-duration gamma-ray bursts has led to an increased interest in core collapse SNe (Galama et al, 1998; Stanek et al, 2003). The SNe connected with GRBs are all of Type Ic and are massive and energetic, and tend to be more aspherical (Mazzali et al, 2000; Maurer et al, 2010). Observations to date suggest that only  $\sim 0.1$  - 1 per cent of SNe Ib/c produce GRBs (Podsiadlowski et al, 2004), and GRB+SNe originate on average from more massive stars than SNe without GRBs (Mazzali et al, 2013): typical progenitor masses are greater than  $35M_{\odot}$  (see, e.g. Iwamoto et al 1998; Mazzali et al 2003, 2005b). Ejecta masses have also been determined for a small number of Type Ib/c SNe that have been associated with a GRB (see e.g, Mazzali et al 2006 and references therein). However, some nearby GRBs that could have shown a SN apparently did not (Gal-Yam et al, 2006). Possibly these explosions did not produce enough <sup>56</sup>Ni to power an optically bright SN, or there may be a difference in the stellar explosion mechanism such that a large fraction of GRB associated SNe are underluminous. SNe Ic are also seen in association with X-ray flashes (XRFs, Pian et al 2006). The mass and energy of these SNe seem to be smaller than for GRB/SNe, pointing to a magnetar origin of the XRF (Mazzali et al, 2006).

#### 2.1.4 Unusual transient phenomena

With the recent advent of the survey mode for SN searches (e.g. the Palomar Transient Factory, Pan-STARRS, SkyMapper), we have started to uncover a wealth of transient phenomena that would mostly be missed by the previous search mode, which was targeted mostly at bright galaxies and had cadences optimised mostly for SNe Ia. Among the most interesting discoveries are the long-lived superluminous SNe (SLSNe), which, as the name suggests, outshine both SNe Ia and GRB/SNe. SLSNe come in various flavours, including events identified as possible examples of Pair-Instability SNe (the thermonuclear explosion of  $> 100 M_{\odot}$  stars, Gal-Yam et al 2009), others that may be the product of magnetars (e.g. Nicholl et al 2013), or of interaction between a SN and circumstellar material (e.g. Smith et al 2007; Agnoletto et al 2009; Ofek et al 2010). The true nature of these transients is still the subject of heated discussion. Another interesting discovery are the transients of various subtypes which are collectively referred to as 'fast and faint'. These transients are best discovered by surveys with high cadence and good depth. An example are the Type Ib SNe away from galaxies (Perets et al. 2010), which are unlikely to be core-collapse events and are more easily linked with He explosions on the surface of white dwarfs ('.Ia SNe', Bildsten et al 2007) and are generally found in a luminosity-timescale space between Novae and SNe (Kasliwal et al, 2010). Several of these transients are grouped under the general name 'Ca-rich', which describes the prominence of the Ca emission lines which develop quite early, but does not necessarily mean a high Ca abundance. The properties of these

transients are rather varied, suggesting that they include explosions of different origin, and further data and deeper analyses are required if we are to make sense of them. As the survey mode becomes the standard approach for transient science, more of these transients are being observed, but events of unknown nature are also expected to be discovered.

#### 2.1.5 SNe follow-up with the LT

Following discovery, other facilities are employed for detailed follow-up, and the flexible scheduling capabilities of the LT makes it ideal for this task. The robotic observer enables a rapid reaction to objects which require an immediate response such as SN2011fe. For targets requiring monitoring, a monitoring timescale ranging from fractions of a second to years can be chosen in order to match the rate of evolution of the transient emission. The task of obtaining well-sampled light curves for large numbers of targets can therefore be performed with minimal interaction by the human observer. Light curves are used to distinguish between some of the sub-types of core collapse SNe; and multi-colour light curves of SNe Ia can be used to construct a bolometric light curve, which can be interpreted in terms of the decay of Ni and Co via a fairly straightforward formalism.

Spectroscopic follow-up is also a productive area of investigation. Since April 2012, the Public ESO Spectroscopic Survey of Transient Objects (PESSTO) has shown that large scale spectroscopic classification of transients discovered by synoptic surveys can be very productive, since this provides large, unbiased samples of SNe. There are currently a number of programmes active on the LT which are dedicated to the monitoring of PESSTO transients. Large samples are necessary to track variations in the SNe population, such as the observed differences in the light curves of SNe Ia from young, star forming stellar populations compared to those from older, passive populations, and the change in the ratio of these two populations with redshift.

## 2.1.6 Supernova science in 2020

Type Ia SNe are mature cosmological probes, and in the next decade they will increasingly be used to test the temporal evolution of the dark energy equation of state (Howell et al, 2009). This is in spite of the biases potentially introduced by the unknown nature of the progenitors: for example, if there are multiple routes to a SN Ia explosion then the mix of progenitors could potentially change with time. The cosmological studies will usually require telescopes of 8-metre class or larger. The role for smaller aperture facilities is to help remove the biases through an increased understanding of the nature of the SNe themselves, in particular elucidating the nature (or the mix) of the progenitors. The difficulty is establishing a more statistically complete sample of SN Ia in nearby galaxies, in order to properly characterise rare subtypes, such as ultrabright events, intrinsically faint explosions, and SNe in unusual

environments. The same problem exists for core collapse SNe: it has been argued that we may be missing events as close as 10Mpc (Smartt et al, 2009; Thompson et al, 2009). The core collapse population is much more heterogeneous, and so the relative frequencies of the subtypes might be incorrectly determined with the current sample since some subtypes are much rarer than others, which would have implications for the parameters of the progenitor populations, such as the metallicity dependence of rates, as well as the models of the explosions.

As discussed in Section 2.1.5, there are many current projects dedicated to improving the completeness of the sample: synoptic surveys for discovery such as iPTF and Skymapper, and spectroscopic classification with spectroscopic surveys such as PESSTO. This work will continue into the next decade with the next generation of surveys, in particular LSST, which will publish of the order of 10<sup>6</sup> alerts per night. The majority of these alerts will be triggered by variable stars or near Earth objects, but 1 – 10 per cent being due to explosive transients is a reasonable assumption (Matheson et al, 2013). Currently a large proportion of follow-up time with telescopes such as the LT is spent on photometric monitoring of SNe with the aim of providing well-sampled light curves. However the next generation of synoptic surveys will cover larger sky areas with a high cadence: LSST for example will make two visits to a given field in the same night, covering enough fields such that the entire Southern sky is imaged every  $\sim 3$  nights. The need for follow-up photometry in 2020 to complement this survey will therefore be reduced. It will not be removed entirely: the best light curve for any individual SN will be achieved with a flexible monitoring strategy which produces a higher rate of sampling during the early rise and over the peak. Another point to make with respect to LSST photometry in particular is that each visit will potentially be made using a different filter: given that the survey will be conducted with 6 filters, the time between repeat observations in the same filter will be much longer than 3 nights. The deep multiband imaging of facilities such as LSST will however be excellent for studies of SN host galaxies and nearby environments.

For transient science, spectroscopic follow-up will be the key role for robotic telescopes in the next decade and beyond. Systematic spectroscopic classification and follow-up will be very challenging for the transient community: even today only ~10 per cent of PTF transients receive a classification. This is set to improve with the addition of the low resolution 'SED machine' spectrograph to the instrument suite on the Palomar 60-inch telescope (Ngeow et al, 2013) as well as the deployment of low resolution spectrographs on other follow-up facilities, such as SPRAT on the LT (Piascik et al, 2014), but the problem will be orders of magnitude greater in the LSST era. If the potential of this next generation of synoptic surveys is to be fully realised, then a huge amount of telescope time will need to be spent on spectroscopic follow-up. For classification this might see the large-scale deployment of low resolution spectrographs in order to solve the main difficulty: identification of the rarest and most interesting targets, as well as those which have been caught closest in time to the initial explosion. The primary problem is one of efficiency. In a target-rich

environment one would aim to obtain a spectral classification of as many targets as possible: using a 4-metre class telescope this would call for an  $R{\sim}100$  spectrograph and exposure times of only a few minutes. This is comparable to the acquisition overhead of most existing telescopes and so is a very inefficient use of telescope time. The combination of a robotic observer and a fast-slewing telescope is required for efficient follow-up in the next phase of the survey era.

Following classification, scientific exploitation will require higher resolution spectrographs on telescopes of 4-metre aperture and larger. While LSST will probe deeper than the feasible limit for 4-metre class spectroscopic follow-up, there will still be thousands of potential targets per night at the bright end of the parameter space. PESSTO has demonstrated that dedicating large amounts of 4-metre time to spectroscopic follow-up can be extremely productive. Note that over the coming decades many facilities of 4-metre class and larger will be dedicating some or all of their time to highly multiplexed spectroscopic surveys using the next generation of multi-object spectrographs (e.g. WEAVE, Dalton et al 2012, and 4MOST, de Jong et al 2012). However, the design constraints of such surveys are not driven by transient science, and so the response time and monitoring cadence (if any) will not compare favourably with a single object spectrograph mounted on a telescope dedicated to targets of opportunity.

The rapid reaction capability of robotic telescopes is not just important in the LSST era for reasons of efficiency: there will also be substantial numbers of targets which demand a rapid response. The spectrum of SN2011fe was obtained by the LT 1.5 days after the explosion, and demonstrates the benefits of this capability for SNe studies. With the next generation of detection facilities the discovery of SNe very close in time to the explosion will become much more routine, and rapid follow-up will allow study of the shock breakout and the evolution over the course of the first day. The process by which the core collapse of the star produces the shock which leads to the ejection of the stellar envelope is not fully understood, although our understanding has been advanced by the detection of several shock breakout candidates (e.g. Campana et al 2006; Soderberg et al 2008; Gezari et al 2008b; Schawinski et al 2008; Modjaz et al 2009) in recent years. The current difficulty is that this phase is very short, lasting ~1 hour or less, although the duration can be extended to a day or longer if the star is surrounded by a thick wind due to mass loss prior to the explosion (Ofek et al, 2010; Chevalier and Irwin, 2011; Svirski et al, 2012).

#### 2.2 Gamma-ray bursts

#### 2.2.1 Overview

Gamma-ray bursts are the most energetic explosions to be detected in the Universe. The first GRBs were discovered serendipitously in the late 1960s using data from the Vela satellites (Klebesadel et al, 1973) and were later shown to be distributed isotropically over the sky (Briggs et al, 1996), pointing to

an extragalactic origin. GRBs can be divided into long/soft and short/hard events, depending on duration (with the cut at  $\sim 2$  sec) and spectral hardness. The former are thought to be associated with the death of massive stars (Woosley et al, 1993; MacFadyen and Woosley, 1999), as confirmed by observations of nearby events (e.g. Galama et al 1998; Stanek et al 2003; Hjorth et al 2003) and their interpretation (e.g. Iwamoto et al 1998; Mazzali et al 2003, 2005b), while the latter may be related to the merging of compact stars (Eichler et al, 1989; Gehrels et al, 2005).

In the 1990s the BeppoSAX observatory detected a fading X-ray afterglow to be coincident with the long GRB 970228 (Costa et al, 1997), shortly followed by a ground based optical detection (van Paradijs et al, 1997). The modern era of GRB astronomy began in 2004 with the launch of the Swift Gamma-Ray Burst Mission (Gehrels et al, 2004). Swift continually scans a large fraction of the sky for GRB events with the onboard Burst Alert Telescope (BAT) and rapidly and autonomously slews after a detection to measure any afterglow with the onboard X-ray and UV/optical telescopes. Since 2008 the Fermi Gamma Ray Space Telescope has provided an additional source of GRB detections and has been able to measure the gamma ray emission over a greater energy range. The afterglows of GRBs fade extremely rapidly, and so the successes of the Swift era of GRB science have been dependent on prompt follow-up of burst alerts by larger aperture ground- and space-based facilities. The rapid reaction capability of the LT has made it an extremely productive facility for GRB follow-up. The LT also benefits from a diverse suite of instrumentation, and a real-time pipeline which makes automated decisions as to the type of data to obtain (multicolour photometry, spectroscopy and/or polarimetry) based on the brightness of the afterglow (Guidorzi et al., 2006). Polarimetry is an area which has been uniquely productive for the LT, thanks to the novel RINGO series of polarimeters. RINGO has made the first successful measurements of the optical polarisation of GRBs, which show that GRBs contain magnetized baryonic jets with large-scale uniform fields that can survive long after the initial explosion (Mundell et al, 2007; Steele et al, 2009; Mundell et al., 2013). Figure 1 illustrates the importance of reaction times of  $\sim$ 100s or less to detect the rapidly-declining polarised emission.

# 2.2.2 GRB science in 2020

Thanks to Swift, Fermi, and comprehensive programmes of rapid follow-up, the first decade of the 21st century has seen a tremendous advance in our understanding of GRBs. As some of the most distant objects known, high redshift GRBs are powerful tools with which to investigate the early Universe. However, the number of GRBs discovered at these high redshifts is lower than was expected prior to the launch of Swift, partly due to the fact that only  $\sim 50$  per cent of GRBs currently receive a redshift determination. An important goal in the coming decades will be to improve this percentage, either by increased (and faster) spectroscopic follow up of GRB afterglows, or by calculating redshifts from luminosity indicators in the burst light curve, which will

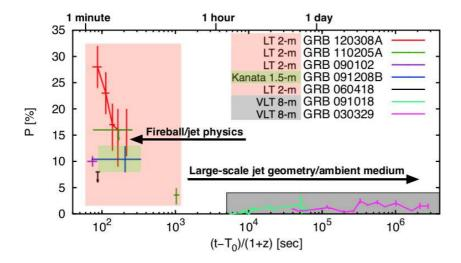


Fig. 1 Rest-frame optical polarisation properties of GRBs. The degree of optical polarisation P is plotted as a function of time after the burst in the cosmological rest frame,  $(t-T_0)/(1+z)$ , where z is redshift and  $(t-T_0)$  is the time after the burst in the observer frame. GRB 120308A, GRB 110205A, GRB 090102, GRB 091208B and GRB 060418 were measured at early time. The grey shaded area shows the typical polarisation levels of GRBs measured at late times; representative examples GRB 091018 and GRB 030329 are shown. Adapted from Mundell et al (2013)

require an advance in our understanding of the temporal evolution in order to be reliable. If the number of GRBs with high, well-determined redshifts could be increased, then GRBs could potentially be used to derive reliable determinations of cosmological parameters, as well as contribute to our understanding of reionisation and the star formation history of the Universe (Savaglio, 2006). One associated goal is direct detection of the first stars in the Universe, with the identification of GRBs with Population III progenitors. The optical counterparts of high redshift bursts rapidly fade to the point where they push the capabilities of 8-metre class telescopes to their limits. A powerful alternative is a smaller, robotic and fast-slewing telescope, which has the ability to observe the afterglow during its earlier and much brighter state.

The afterglows of GRBs of low to intermediate redshift remain accessible for longer durations, and even at this stage in the Swift era, many fundamental questions about these objects remain unanswered. About 70 per cent of GRBs are classified as long bursts in the Swift era, with burst durations in excess of 2 seconds (see Bromberg et al 2013 also for the short-long classification). The observational evidence strongly suggests that long GRBs are associated with the core collapse of massive stars (see, e.g., Galama et al 1998; Stanek et al 2003; Hjorth et al 2003). Detailed study of the associated SNe is critical to the advancement of our understanding of the physics (Cano et al, 2011), but the number of observed associations is currently small. There are also many open

questions regarding the physical processes at work during the initial, prompt phase of the GRB, in terms of particle acceleration and radiation processes. High time resolution spectra of the fast spikes observed in some GRB light curves would elucidate the internal shocks which lead to the prompt emission. The role of magnetic fields is also an important area. Polarisation measurements have shown that early-time observations of the reverse shock are a key diagnostic of the magnetic structure, but again, very few such measurements have been made.

Ten years after the launch of Swift, we continue to find unusual, and hotly debated phenomena within the GRB population. One example is the so-called ultra-long GRBs (ulGRBs). ulGRBs are characterised by unusually long-duration prompt emission: GRB 111209A, for example, was active in its prompt phase for  $\sim 25,000s$  (Gendre et al, 2013). It has been proposed that the progenitors of events such as this are extremely massive stars, such as blue and yellow supergiants, to produce a sufficiently large mass-energy reservoir to sustain the long-lived prompt emission (Gendre et al, 2013; Stratta et al, 2013; Levan et al, 2014; Boer et al, 2013). In contrast, using a detailed statistical comparison of the high energy emission from currently known ulGRBs with the wider Swift sample, Virgili et al (2013) suggest that the current data do not yet require introduction of a distinct new class of GRB and, instead, ulGRBs may represent the tail of the distribution of classical long GRBs, with the efficiency of kinetic-to-radiative energy conversion being a key parameter in the resultant observed prompt and afterglow properties. Extending the analysis to include X-ray light curves, Zhang et al (2014) reach a similar conclusion that the need for a new population is inconclusive. In any case, the physical mechanism behind the extreme energetics driving long-duration events is still poorly understood.

Compared to the long bursts, the origin of the short bursts, which have durations of less than 2 seconds and make up the remaining 30 per cent of the population, is less clear. The current evidence suggests they do not have a SN origin, but instead are associated with the mergers of two compact objects, such as neutron stars or stellar mass black holes. This uncertainty is mainly due to a paucity of good quality observations of short GRB afterglows, which limits the statistical analyses. While it is clear that sGRBs are not core collapse events, this binary merger model is not yet confirmed and the nature of the binary components is unknown. Additionally, it appears likely that the sGRB population is not homogeneous, with some small fraction produced by giant flares from soft gamma repeaters: a class of neutron star which emits irregular bursts of X- and gamma rays. The nucleosynthesis of these events, which is predicted to produce predominantly r-process elements (Kasen et al, 2013; Hotokezaka et al, 2013) may play an important role in the chemical evolution of galaxies.

### 2.2.3 GRB detection facilities in 2020

Swift was launched in 2004 and Fermi in 2008. Rapid follow-up of GRB afterglows in the next decade is predicated on the assumption that there will be a replacement for Swift and Fermi which will be capable of detecting the gamma ray prompt emission and providing alerts. Currently the most promising successor is the joint French-Chinese mission SVOM (Götz et al, 2009). SVOM's scientific payload consists of the ECLAIRs 2D coded mask imager for the detection and localisation of gamma ray transients, and like Swift, optical and X-ray instruments for afterglow follow-up. One of the advantages of ECLAIRs over the BAT instrument on Swift is a greater sensitivity over a wider energy range, down to a peak energy of 4keV, which is much softer than the 10keV limit of BAT. Additionally, there is a possible ground component incorporated into the mission: an array of optical cameras and two 1-metre robotic telescopes. The purpose of the ground component is (i) to improve on the positional information in the burst alert, (ii) to provide a quick estimate of the photometric redshift, and (iii) provide panchromatic optical to near-infrared light curves of the afterglow.

LSST is expected to begin science operations in 2021, and will have the capability to be externally triggered by satellites such as SVOM. It is however likely that the main LSST survey will only be interrupted in this way for the highest redshift bursts, which are candidate probes of cosmological parameters and dark energy, and the telescope will not react as rapidly as robotic facilities such as LT2. LSST does have the potential to provide its own GRB triggers, with the planned observing strategy consisting of pairs of 15 second exposures covering a 9.6 deg<sup>2</sup> field of view for transient detection close to real-time. Some fraction of these will potentially be orphan afterglows: gamma ray bursts observed off axis, so the tightly collimated prompt emission could not be detected. One potential complication will be distinguishing GRBs from other fast-fading transients in the absence of a detection of the high energy emission.

## 2.2.4 GRB follow-up with LT2

The rapid reaction capability of the LT is its core strength for GRB science. Response times of 2–3 min are possible because of a robotic operator, a fast-slewing telescope, a clamshell enclosure and a rapid response software pipeline. For a new facility the most productive improvement would be to design the telescope such that this response time could be reduced further. From a mechanical point of view the challenge of meeting this requirement increases with aperture. While a larger aperture is of course always desirable, fast-fading transients represent a case, unusual in astronomy, in which it is not the most important parameter. Depending on the decay rate of the transient a smaller aperture telescope can collect more photons if it can reach the target sooner. The early-time photons may also be more scientifically interesting: for example polarimetric observations of the rapidly fading, reverse shock emission with

the LT have opened windows onto the nature of the relativistic fireball which are not available at later times (Figure 1).

Although not currently mounted on a fully robotic telescope, the 7-channel optical/NIR GROND imager on the MPI/ESO 2.2m telescope on La Silla, Chile (Greiner et al, 2008) is a powerful instrument for obtaining simultaneous multicolour light curves and accurate photometric redshift determination. The ideal instrument for LT2 would have a high time resolution in order to properly characterise the highly time variable initial stages of the afterglow (Monfardini et al, 2006; Greiner et al, 2009; Virgili et al, 2013), and would cover optical/infrared bands from at least Sloan r to K. The infrared bands are important for SED modelling so as to properly characterise the extinction. Spectroscopic and polarimetric follow-up of afterglows is feasible on a 4-metre class telescope, provided the telescope is capable of extremely rapid reaction. Polarimetry of the early afterglow in particular has been a productive area for the LT (Mundell et al, 2007; Steele et al, 2009; Mundell et al, 2013); very rapid polarisation observations with LT2 would open the currently unexplored prompt phases.

#### 2.3 Multi-messenger astronomy

An exciting prospect for the next decade is the beginning of the era of 'multimessenger astronomy', in which the detection of astrophysical sources will be made via non-electromagnetic means. Both neutrino and gravitational wave astronomy are expected to come to maturity and open new windows of observation on the universe. The discovery of the electromagnetic counterparts to these detections will be important for their verification and scientific exploitation, although this is complicated by a number of factors, primarily that the sky localisation of any detections is likely to be poor, and the signature of the electromagnetic counterpart is somewhat unclear.

### 2.3.1 Gravitational wave astronomy

It is likely that the prospect of gravitational wave astronomy will become a reality with the advent of the advanced versions of the LIGO (Abbott et al, 2009; Harry and LIGO Scientific Collaboration, 2010) and Virgo (Degallaix et al, 2013) detectors. Operations are expected to commence in 2015, with a gradual increase in sensitivity and run duration until the completion of the network in  $\sim\!2022$ , with the addition of the third LIGO station. The sensitivity of the Advanced LIGO and Virgo network improves on the previous versions by a factor of  $\sim\!10$ , with the best sensitivities for GW signal frequencies of  $\sim\!100-200$  Hz (The LIGO Scientific Collaboration et al, 2013). It is thought that the most likely detections in this frequency range will be coalescing binary systems with neutron star or black hole components. Other possibilities include 'bursts' from Galactic asymmetric core-collapse SNe, and signals from the crust realignment of rapidly rotating and strongly magnetic single neutron stars (observed in the

electromagnetic regime as the Soft Gamma Repeater phenomenon). The cosmic GW background is unlikely to be detected, but an upper limit could be determined in this frequency range.

# 2.3.2 Electromagnetic counterparts of LIGO/Virgo sources

The nature of the electromagnetic counterpart to the GW detection of a BNS merger is not well understood. It may be the case that most BNS mergers are not accompanied by short GRBs. Even for those that are, the prompt emission will only be detected for the small fraction in which the opening angle of the jet encompasses the line of sight. However, the majority of counterparts will be comparable to the as-yet undetected 'orphan' afterglows, in which the detected emission is entirely due to the interaction of the relativistic outflow with the surrounding medium. As the observer moves further off-axis, the emission becomes much fainter and rises to peak on a longer timescale (van Eerten and MacFadyen, 2011). Metzger and Berger (2012) find that the optical emission from an on-axis event at a distance of 200Mpc decays rapidly from an initially bright  $r\sim10-15$  (depending on the jet energy). For an off-axis event the peak of the optical emission is a day to a few days after the GW detection, and can be  $r\sim18$  or fainter. They also note that if the majority of events occur in low density environments, produce low-energy jets or are not accompanied by short GRBs, then the optical afterglows will be too faint to detect. A potentially more viable counterpart in these circumstances is the redder transient powered by the radioactive decay of heavy nuclei synthesised in the neutron-rich merger ejecta: the so-called 'kilonova' (Metzger et al, 2010). This component rises over the course of a few days, reaching an apparent magnitude of 19.5 to 23.5 at peak for an event at 200 Mpc. Kasen et al (2013) used different opacities in their models and predict kilonovae are dimmer (21 < r < 25.5at 200Mpc), redder and longer. Strong evidence for a kilonova was detected in the aftermath of GRB 130603B. A near-infrared component to the afterglow was detected approximately 10 days after the Swift detection, with a colour and magnitude that are consistent with the kilonova models (Berger et al, 2013; Tanvir et al, 2013).

Successful detection of the counterpart will benefit from searches across the spectrum, since the interaction of the outflow with the surrounding medium will potentially produce a detectable counterpart at other wavelengths. X-ray afterglows lasting a few hours have been observed for many short GRBs. For off-axis detections van Eerten and MacFadyen (2011) predict the X-ray emission will peak ~10 days after the event. There are also predictions of radio emission on a variety of timescales, from an initial radio flare due to the excitation of the post-merger plasma (van Eerten and MacFadyen, 2011), through weak radio afterglows on timescales of days, to radio flares which could persist for weeks or years due to the interaction of ejecta with the ISM (Nakar and Piran, 2011).

As well as the gravitational wave sources the possibility exists that there are as-yet undetected astrophysical phenomena with gravitational wave emission in excess of the detection threshold of the LIGO and Virgo detectors. The signature of any electromagnetic counterpart to such an event is of course unknown.

#### 2.3.3 Challenges for optical/infrared follow-up

Observations to date with the previous generation of the LIGO and Virgo detectors have made no detections of GW emission. They have however provided upper limits on the emission from objects such as the Crab and Vela pulsars (Abbott et al, 2010; Abadie et al, 2011), and ruled out a merging binary neutron star progenitor for the short GRB 051103 in M81 (Abadie et al, 2012b). Nine event candidates were followed-up by electromagnetic facilities (Abadie et al, 2012a; The LIGO Scientific Collaboration et al, 2013). The LT was part of the follow-up programme for candidate event G23004 and demonstrated the benefits of a large aperture robotic telescope for work of this nature: the images obtained with the RATCam instrument 0.35 days after the event provided the first real constraints on any kilonova emission from the event. Simultaneous observations were made with the wide-field 'SkyCamZ' telescope which parallel points with the LT. These data were not as deep ( $R\sim17$  compared to  $\sim20$ ) but covered a wider field (1° vs. 4.6′).

The uncertain signature of the electromagnetic counterpart complicates detection and follow-up, particularly when combined with the large positional uncertainty of the GW signal (Nissanke et al, 2013). The median localisation of a GW detection is extremely poor ( $\sim 100 \text{ deg}^2$ ) at the commencement of aLIGO operations and will still present an enormous observational challenge at full sensitivity. In 2022, it is predicted that the median localisation will be 11 deg<sup>2</sup>, with 19 per cent of BNS mergers localised to within 5 deg<sup>2</sup> (LIGO Scientific Collaboration et al, 2013). A field of this size will contain large numbers of contaminating transients, such as near Earth objects and variable stars. These localisation estimates are made based only on the timing information, and it is possible some improvement could be made by incorporating measurements of amplitude and phase consistency between the detectors. It should also be noted that in the early years of operation the median localisation of any event varies significantly with sky position, due to the location of the detectors. Detections directly over some observing sites (La Palma, Australia) will be considerably better localised than others (Chile, South Africa). The shape of the localisation contours can also complicate follow-up: very elongated regions and detached 'islands' of equal uncertainty will be commonplace. The addition of the Indian detector in 2022 will improve things, and make the median localisation relatively homogeneous with sky position.

Efficient coverage of the sky probability map will require the use of wide field survey facilities, such as ZTF (Zwicky Transient Facility, the successor to iPTF; Bellm 2014) or LSST, or bespoke arrays of small telescopes which can adapt the footprint of their coverage appropriately<sup>2</sup>. The number of pointings

required for conventional telescopes (with typical fields-of-view  $\sim 10'$  or less) to cover the probability map will limit their contribution to counterpart discovery, although a less time intensive approach than tiling the entire error box is to target the galaxies in the region. The success of this method will depend on the availability of galaxy catalogues which are reasonably complete up to the detection threshold. White et al (2011) provides a catalogue which is complete up to  $\sim 40 \mathrm{Mpc}$  and 70 per cent complete at 100 Mpc. The downside of this method is that it incorporates prior assumptions about the nature of the GW source. The role of conventional telescopes is more likely to be focused on scientific exploitation of the counterpart once it is discovered by wide field facilities.

Since this is a science topic of great interest, follow-up will be very competitive and it is to be expected telescopes with aperture 8 metres and larger will play an active role. The GRB follow-up programme with the LT has demonstrated that the rapid response of robotic telescopes enables them to explore a region of the parameter space which is beyond the capabilities of these larger aperture facilities, and given our current uncertainty as to the electromagnetic signature of any gravitational wave counterpart it may be useful here as well. Certainly the flexible scheduling capabilities of robotic telescopes make them ideal for any responsive follow-up, as evidenced by the LT's previous contributions to the gravitational wave programme. However if the counterparts are detected via a kilonova emission which rises in brightness on timescales of hours to days, the very rapid response crucial for many of our other objectives will not be as important here. Rapid follow-up is also complicated by the time for the alert to be issued by the LIGO-Virgo Collaboration. The typical latency from the event to the point where sky position information can be determined is 3–6 minutes. However, at least for the initial phases of the programme there will be an additional human validation process which will add 15–30 minutes. Whether this stage will be a prerequisite for alerts in 2022 and beyond is currently undecided. The detection of any electromagnetic counterpart with the wide field facilities will also be a significantly slower process than the identification of GRB afterglows with Swift. The role for robotic telescopes may be in the counterpart discovery phase. The large positional uncertainty means each gravitational wave detection will produce a long list of candidate counterparts, most of which will be more conventional transients: supernovae, outbursting cataclysmic variables, and so on. As we discussed in Section 2.1.6, a fast-slewing robotic telescope with a low resolution spectrograph can address this classification problem with a high degree of efficiency.

# 2.3.4 Neutrino astronomy

Neutrino astronomy elucidates the nature and origins of high-energy charged cosmic rays. Determination of the origins of cosmic rays directly is complicated by the fact that the paths of the charged particles are perturbed by magnetic fields, in contrast to the straight paths of the neutrinos produced at the acceleration sites. Potential candidates for the particle accelerators include

SN remnants, pulsars and microquasars for the lower energy rays, and active galaxies and GRBs for energies greater that  $10^{19}$ eV (Blümer et al, 2009).

The IceCube neutrino detector at the South Pole (Karle et al, 2003; IceCube Collaboration et al, 2006) began full operations with the completion of the DeepCore array in late 2010. In 2014 construction of KM3NeT (Katz, 2006; Ulrich F. Katz for the KM3NeT Collaboration, 2014) began. This is an equivalent km³-scale detector for the Northern hemisphere, based in the Mediterranean sea and building on the work of the existing ANTARES detector (Ageron et al, 2011). These facilities aim to detect the signatures of muons generated in charged current muon neutrino interactions. The main background for extraterrestrial neutrino events is neutrinos generated by cosmic ray interactions in the Earth's atmosphere, and so while these detectors effectively survey the entire sky, the best sensitivity is achieved for events over the opposite hemisphere where the Earth can act as a filter for atmospheric events (Katz and Spiering, 2012).

The results of an all-sky search which ran for the two years up to May 2012 were published in IceCube Collaboration (2013). This search found 28 neutrino events consistent with an astrophysical origin. There is an active programme of electromagnetic follow-up of neutrino events with ground- and space-based detectors, but no counterparts have been reported to date. The challenges for electromagnetic follow-up of neutrino detections are comparable to gravitational wave follow-up, in that the expected signature of any counterpart is not clearly understood, and the uncertainty on the position is high: the angular resolution for IceCube is estimated to be around a degree (Katz and Spiering, 2012). Rapid follow-up is important, given some of the likely sources of any events. Currently triggers are issued to follow-up facilities such as the Robotic Optical Transient Search Experiment (ROTSE, Akerlof et al 2003). within minutes of any detection. A larger aperture robotic facility would be an important addition to this programme.

#### 2.4 Time domain astronomy across the electromagnetic spectrum

In this section we give a brief overview of other facilities and surveys that will be concurrent with LT2, and will detect transient or time variable objects which will be candidates for follow-up or simultaneous observing at optical/infrared wavelengths. We also discuss in this section tidal disruption events and fast radio bursts. These phenomena have generated much interest in recent years, and for future detections rapid follow-up with robotic telescopes could be very important.

### 2.4.1 The Cherenkov Telescope Array

The Cherenkov Telescope Array (CTA: Actis et al 2011) will open a temporal window on the very high energy Universe. The array will consist of three types of telescope, 4-6, 10-12 and 24 metres in aperture, covering the energy range from  $\sim 10 \, \text{GeV}$  to  $> 10 \, \text{TeV}$ . These telescopes will be situated at both a

Northern and a Southern hemisphere site, with the composition of the northern array optimised for extragalactic astronomy, and the southern array for Galactic sources. The Canary Islands are a candidate site for the northern array. The sensitivity of CTA will represent a factor 5–10 improvement over contemporary Cherenkov telescopes.

The TeV sky contains a variety of different sources (see, e.g., Fig. 1 of Hinton and Hofmann 2009) and so the science case for CTA is diverse (Actis et al, 2011), with many classes of object which would benefit from multiwavelength follow-up. GRBs are one example. CTA will only detect the brightest GRBs and so the expected rate of detection is modest (~few per year, Inoue et al 2013). However, extending the SED of GRBs into the CTA energy range would provide insights into the intrinsic spectrum and the particle acceleration mechanisms of GRBs which are not currently available. The CTA design plan calls for the issuing of real-time transient alerts to complementary follow-up facilities within 30 seconds of detection, and work is underway on a real-time analysis pipeline to realise that goal (Bulgarelli et al, 2013). This capability will also be valuable for the discovery of newly flaring Active Galactic Nuclei, notably blazars. The LT currently monitors a sample of MAGIC and Fermidetected blazars, in quiescence and in outburst, providing long-term optical light curve and polarisation monitoring for multiwavelength comparisons, the study of relativistic jet physics and particle acceleration (Abramowski et al, 2012; de Caneva et al, 2014). CTA and LT2 are therefore well matched. Another example is binary stars: there are now several X-ray binaries which are known to emit radiation beyond the 100GeV range (see Dubus 2013 for a recent review). Binaries detected in gamma rays provide new opportunities for the study of particle acceleration, magnetised relativistic outflows, and accretion-ejection physics. A key probe will be the variability of the gamma ray emission with spectral state changes of the binary at lower energies, for which simultaneous multiwavelength campaigns will be required. Novae are now also recognised as potential sources of gamma rays, following the Fermi detection of V407 Cyg in 2010 (Martin and Dubus, 2013) and four further novae in 2012 and 2013 (Cheung et al, 2014). For V407 Cyg the gamma rays were thought to arise in shocks associated with the nova ejecta interacting with the pre-existing circumstellar wind of the evolved late-type secondary star. However, the circumstellar environments of some of the other novae are very different, and the origin of the emission is in these cases unclear.

# 2.4.2 The next generation of exoplanet facilities

The study of extrasolar planets (exoplanets) is one of the most rapidly advancing areas of modern astronomy. In particular, the transit method of exoplanet detection provides a great deal of scope for follow-up using instruments such as the high cadence photometer RISE (Steele et al, 2008) on the LT. The shape of the transiting light curve allows the determination of the orbital inclination and the relative sizes of the star and planet components. Our understanding of the structure, composition and evolution of the exoplanet population

is based on the resulting mass-radius relation. A recent and productive area of investigation has been the measurement of the spectral dependence of the transit depth, which provides insights into the atmospheric composition of exoplanets (e.g. Charbonneau et al 2002; Knutson et al 2007; Pont et al 2008; Sing et al 2011). At longer wavelengths detection of the secondary eclipse (e.g. Deming et al 2005, 2006) provides a probe of the thermal structure of the planet, as well as constraints on the orbital eccentricity.

Exoplanet science has been considerably advanced by the Kepler mission (Borucki et al, 2010), which to date has detected 961 confirmed planets and 3,601 candidates. Kepler has detected hundreds of planets of Neptune size and smaller, and has demonstrated the ubiquity of both planets and planetary systems. Analyses of the Kepler results imply that in our Galaxy there are 17-40 billion Earth sized planets lying within the habitable zones of Sun-like or red dwarf stars (Petigura et al, 2013). However, one of the main limitations of Kepler was that the typical visual magnitude of the host stars in the field was 13.5 - 14.5. This is somewhat faint when compared to the discoveries of wider field transit surveys such as SuperWASP (Pollacco et al, 2006), and so has limited the follow-up potential of ground based telescopes by comparison. The next generation of planet finding missions will seek to rectify this. For example, the Next Generation Transit Survey (NGTS), the successor to SuperWASP, will begin operations in 2014 (Wheatley et al, 2013). This facility consists of twelve 20cm telescopes based at the ESO Paranal Observatory, and will survey a sky area sixteen times the size of the Kepler field. Simulated candidate populations for NGTS and Kepler confirm the increased follow-up potential of NGTS: assuming 10h of HARPS time per candidate, NGTS should yield 37 Neptunes for every 7 from Kepler. The deployment of next generation spectrographs such as ESPRESSO (Pepe et al, 2010) for follow-up will further increase this yield. Precise radial velocity measurements are a significant bottleneck in the confirmation and characterization of a wealth of newly discovered worlds, and 4-metre facilities such as LT2 can contribute to these efforts by including a high-dispersion visible or near-infrared echelle spectrograph amongst its instrumental suite.

Further into the future, NASA's Transiting Exoplanet Survey Satellite (TESS: Ricker et al 2010) is scheduled for launch in 2017, followed by ESA's PLAnetary Transits and Oscillations of Stars (PLATO: Catala et al 2010; Rauer 2013) mission in 2022 – 2024. TESS will focus on G- and K-type stars with visual magnitudes less than 12, and in M-type stars with visual magnitudes less than 13, and is expected to discover 1,000-10,000 planets of Earth size or larger. The aims of the PLATO mission are similar, with a target list consisting of cool dwarfs and subgiants with  $m_V < 12$ , including a large sample of very bright ( $m_V < 8$ ) stars. In addition the expected noise level of PLATO is three times lower than Kepler. The expected yield is thousands of Neptunesized planets and hundreds of Earths and super-Earths. The number of stars surveyed, combined with the increased sensitivity, also suggests that phenomena such as exomoons, planetary rings, binary and Trojan planets could be detected for the first time. The high cadence of PLATO data will also enable

detailed seismic analyses of the host stars, providing precise radii (to within 2 per cent), masses (4–10 per cent) and ages (10 per cent). The degeneracies involved in modelling transit light curves mean that this precise characterisation of the stars is essential for a detailed understanding of the properties of the planets.

Most of the atmospheric characterisation of these bright new targets will be conducted with 8 meter class telescopes or larger, or space instrumentation such as the JWST. However there is a competitive role for 4m class telescopes, particularly for imaging bright targets which would saturate larger aperture telescopes. Polarimetry allows for the direct detection of an exoplanet's reflected light, and is potentially a very productive area. This requires a very accurate polarimeter and a large number of photons from the target, which can be gathered in relatively short exposure times from targets in the upcoming bright planet populations provided by Kepler's K2 survey, NGTS, TESS and PLATO. Nowadays polarimetric precision down to  $1 \times 10^{-5}$  can be routinely archived in 3m class telescopes over a few hours, simultaneously in several bands (Berdyugina et al 2008, 2011; Piirola et al. in prep., 2014). The advantages of polarimetric programmes are that they are not time critical and can be applied to non-transiting planets. The goal is to measure variations in the polarimetric signal along the orbital phase of the planet, meaning that one can observe for a few minutes to a few hours on different dates in windows between rapid-response programmes, and interuptions due to high priority targets-of-opportunity do not result in data losses. Programmes of this nature are therefore well suited to a telescope such as LT2 in contrast to transmission spectroscopy, for which a fixed and uninterrupted observing window of several hours is required.

# 2.4.3 Variable and binary stars with Gaia

The Gaia mission (Perryman et al, 2001), was launched in December 2013, and began its five year mission in July 2014, during which it will make precise astrometric measurements of one billion stars, down to a broadband ( $\Delta \lambda = 440 \text{nm}$ ) magnitude limit of G = 20. Additional CCDs in the image plane are dedicated to two low resolution prism spectrophotometers, enabling construction of an SED for all targets in the range 3200 - 10000Å; and high resolution ( $R \sim 11500$ ) spectroscopy over the wavelength range 8470–8740Å. The expected yield of time variable objects from this programme is extremely high: 10,000 – 50,000 exoplanets, ~400,000 eclipsing binaries, and a similar number of near Earth objects and other minor planets. In addition Gaia will image each patch of sky  $\sim$ 50–200 times over the course of its mission, and will issue daily transient alerts, with an expected yield of 3–4 SNe per day (Wyrzykowski et al, 2012). LT2 will arrive too late to participate in the alerts follow-up programme (although we anticipate LT will play an active role) but the final Gaia catalogue will be published in 2020. This catalogue will be an extremely useful resource for the elimination of contaminating variable objects during optical transient

searches in the next decade, and will also contain large numbers of interesting objects for exploitation with follow-up facilities.

A systematic approach to Gaia follow-up will inevitably be limited by the sheer number of objects in the catalogue, and so the onboard instrumentation has been chosen to enable classification and parameter determination without complementary observations. However, follow-up will still be required for objects which are identified to be of particular interest, such as rare binary subclasses. Gaia parameter precision will be somewhat reduced for fainter objects: for example Bailer-Jones (2010) showed that  $T_{\rm eff}$  estimations made via the spectrophotometric data are reduced in precision from 0.3 per cent at G = 15 to 4 per cent at G = 20. The on-board high-resolution spectroscopy is also very limited in terms of both wavelength range and depth. The wavelength range was chosen primarily to enable radial velocity determinations using the Ca triplet. It was predicted that mission-averaged radial velocities would be determined for all objects down to G = 17, with singlevisit radial velocity measurements only available down to G = 15 (de Bruijne, 2012), which limits the applications to time variable objects such as spectroscopic binaries. These magnitude limits may be decreased further following the scattered light issues discovered post-launch. Similarly the cadences of Gaia photometric monitoring will be sufficient to identify eclipsing binaries and extrasolar planets (Zwitter, 2003), but detailed modelling (e.g. Littlefair et al 2008; Copperwheat et al 2010, 2011) will require high-cadence follow-up observations.

#### 2.4.4 Tidal Disruption Events

The phenomena of tidal disruption events (TDEs), in which a star is disrupted by tidal forces as it passes close to a supermassive black hole, has been of intense interest since the discovery of the transient source Swift J164449.3+573451 (Levan et al, 2011; Burrows et al, 2011; Zauderer et al, 2011). The duration of the event was long compared to a GRB, with the gamma-ray and X-ray/IR emission detectable for two days and some months, respectively. The confidence in the classification of this event compared to previous tidal disruption flare candidates (e.g. Renzini et al 1995; Bade et al 1996; Donley et al 2002) is due to the evidence for a newly born relativistic jet (Bloom et al, 2011). A second event, Swift J2058.4+0516, has since been discovered which shares many of the same properties (Cenko et al, 2012). Additionally there have been recent claims of non-nuclear transients with TDE-like emission, (e.g. Donato et al 2014) which may be due to the disruption of a star by an intermediate mass black hole: a class of object which has thus far proved difficult to probe.

The brightest TDEs are predicted to peak at  $M_V = -19$  (Ulmer, 1999), comparable to a Type Ia SN, and so it is expected that the next generation of synoptic surveys will detect large numbers of these events. It is estimated that LSST for example will detect at least 130 events per year (Abell et al, 2009; Gezari et al, 2008a, 2009). These surveys will also catch and identify these events in their early stages, enabling rapid spectroscopic and multiwavelength

follow-up to characterise, for example, the gas motions of the tidally disrupted object (Abell et al, 2009). Simulations predict that the line profiles should vary on timescales of hours to days, requiring rapid and time-resolved follow-up (Bogdanović et al, 2004). TDEs are also predicted to be strong gravitational wave sources at the moment of disruption (Kobayashi et al, 2004), however, the frequency of the gravitational wave signal from such an event is likely to require a space-based detector.

#### 2.4.5 Radio transients

The Square Kilometre Array (SKA: Carilli and Rawlings 2004) will be able to survey the sky at a rate faster than any survey telescope that has ever existed. Pathfinder facilities such as LOFAR (van Haarlem et al, 2013) are already monitoring large fractions of the sky on a regular basis. One of the main science objectives of these facilities is a census of known radio transients and time variable objects such as pulsars (Stappers et al, 2011), as well as the discovery of new variable radio phenomena.

A radio phenomenon of recent interest are the fast radio bursts (Lorimer et al, 2007; Thornton et al, 2013). These millisecond events are generally thought to have an extragalactic origin, with redshifts  $z\sim0.5-1$ , although this is still not entirely settled (Loeb et al 2014 for example, proposed that they originate in nearby flare stars). The radio luminosity and short duration of these bursts implies a violent event, and it has been proposed that they are associated with neutron star – neutron star mergers (Pshirkov and Postnov, 2010), in which case these bursts might be an electromagnetic counterpart to gravitational wave events detectable by LIGO. Other possible causes are magnetic reconnection in a neutron star magnetosphere (Somov, 2011) or SNe explosions in a binary system impacting a neutron star magnetosphere, Egorov and Postnov (2009), and recently Falcke and Rezzolla (2014) proposed that these bursts might be evidence of a new formation channel for stellar mass black holes that are not seen as GRBs, via the collapse of massive rotating neutron stars. To date there has been no detection of a counterpart to these bursts at wavelengths shortwards of the radio. Optical follow-up will be important for the elucidation of these sources: if they are caused by a neutron star - neutron star merger then they should be detectable as an 'orphan' GRB. For their neutron star collapse model Falcke and Rezzolla (2014) propose that optical and X-ray data could constrain the emission process, baryon load and delay of the collapse. The flexible scheduling capabilities of robotic telescopes provides scope for frequent and efficient programmes of simultaneous optical and radio observations.

#### 2.4.6 Minor Planets and Comets

A key goal of current and future synoptic surveys is to provide a census of solar system objects. The detection of potentially hazardous objects is the primary purpose of Pan-STARRS for example, and is a key driver of the telescope

design and observing cadences of the LSST project (Ivezić et al, 2007). ESA also has a mandate to pursue a Space Situational Awareness Programme in order to safeguard European commercial activities in Earth orbit<sup>3</sup>. The LT has been a popular tool for observation of minor planets and comets, with the database of the IAU's Minor Planet Centre<sup>4</sup> recording over 500 LT observations since January 2009. One science highlight is the first detection of the Yarkovsky-O'Keefe-Radzievskii-Paddack (YORP) effect: a torque caused by solar radiation pressure and the recoil effect from anistropic emission of thermal photons (Lowry et al, 2007), which can modify the rotation rate of minor planets. As our synoptic survey capability improves, interest is increasing in small (< 100m) objects. Objects of this size still present a significant hazard: it is estimated that the asteroid which caused the 1908 Tunguska event was  $\sim$ 30m in size for example (Chyba et al, 1993), but it is believed only 1 – 2 per cent of this population has been observed (Brown et al, 2013). These objects are only detected in surveys while they are close, and usually don't spend much time (~days) in near-Earth space. They therefore require timely follow-up to extend the observation arc before they are too far away to observe: perturbations mean many observations are needed within about the first week otherwise the asteroid is not found again. The LT is capable of tracking targets moving at non-sidereal rates of more than 2 arcminutes per minute, and we anticipate LT2 will have a similar capability. Fast non-sidereal tracking allows spectroscopic observations of solar system objects, which is an important tool for taxonomy (see, e.g., Bus and Binzel 2002; Lazzarin et al 2004; Urakawa et al 2013). Interest in the physical and chemical properties of comets in particular is likely to be enhanced by ESA's ROSETTA mission (Glassmeier et al, 2007), which began its close-up study of comet 67P/Churyumov-Gerasimenko in 2014.

# 2.5 The unknown

The next decade will see a vast increase in the capabilities of survey facilities, in terms of sky coverage, cadence and wavelength, revealing new transient and variable objects at an unprecedented rate. As well as the transient classes we already know of and have discussed in the previous sections, the expectation is that these surveys will uncover new and exotic time variable phenomena. This is due to the opening of the time domain window on new electromagnetic and non-electromagnetic regimes, and also the exploration of the faint/fast region of the transient magnitude / timescale phase space (Figure 2, adapted from the version of the Rau et al 2009 figure which appeared in the LSST Science Book). The transient phenomena in these unexplored regions of parameter space are potentially as plentiful and diverse as the array of subtypes displayed on the right-hand side of this figure, and it is generally the case that when

 $<sup>^3</sup>$  http://www.esa.int/Our\_Activities/Operations/ Space\_Situational\_Awareness

<sup>&</sup>lt;sup>4</sup> http://www.minorplanetcenter.net

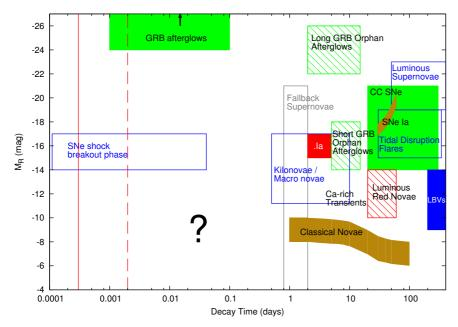


Fig. 2 Explosive transient phase space. This is a modified version of a figure which appears in the LSST Science Book (Abell et al, 2009), which in turn was a version of the original figure in Rau et al 2009 modified to show the unexplored sub-day phase space which will be probed by the next generation of synoptic surveys. We include here the SNe shock breakout phase as the example of a phenomenon which will continue to be of great interest and will require a sub-hour follow-up response. The vertical red lines denote for reference the typical response time of the LT (dashed) and LT2 (solid).

a new window is opened on the Universe, it is the unanticipated phenomena which provide the greatest scientific impact. As with the transients of known type, there will be a pressing need for follow-up facilities, in particular follow-up spectroscopy, to classify and exploit these new discoveries. LT2, planned to be the largest aperture robotic telescope in operation, provides a uniquely powerful capability with which to pursue targets in the faint/fast regime. We note that LT2 is well placed to coordinate with LSST for rapid response follow-up, since both LT2 partner institutions intend to join the LSST project (LJMU as part of the UK membership, and the IAC as an individual institute).

#### 2.6 Summary of science requirements

The study of the time domain has fundamental importance in a wide range of astrophysical contexts, and we are on the brink of a new era of discovery with many major new facilities close to deployment. In this section we have sought to explore the role for a new robotic telescope by examining the science topics and facilities which would benefit from complementary robotic observations. The LT has been a very successful facility for time domain astronomy

and we intend LT2 to build on this success by identifying and improving the capabilities which have made the LT such an effective tool.

#### 2.6.1 Main scientific objectives

- 1. The key advantage of robotic observing is the rapid response capability for targets of opportunity. It is therefore no surprise that many of the LT's most important scientific findings have been in the field of transient science: Novae, SNe and GRBs. The first ten years of LT operations coincided with the birth of the survey mode for transient astronomy. The yield of the next generation of survey facilities such as LSST promises to be enormous, and the most pressing need will be follow-up spectroscopy for classification and exploitation. Maximally exploiting this target-rich environment in order to uncover the rare subclasses of objects requires extensive and efficient follow-up by dedicated telescopes.
- 2. GRB science has been one of the cornerstones of the last decade of time domain astronomy, thanks to the influence of the Swift and Fermi satellites. The fast-fading nature of the afterglows means robotic telescopes are ideal tools for follow-up observations, since a telescope with a rapid reaction capability can collect more photons than a slower-slewing telescope of much larger aperture (e.g. Mundell et al 2013). The LT has been very successful in this field: to build on this success with LT2 requires not just an increased aperture, but also a more rapid response in order to probe even closer in time to the initial explosion. GRB science in the next decade is predicated on the existence of a Swift successor in orbit to provide alerts, but it is not the only science case requiring a rapid response. Many new survey facilities will provide near real-time alerts with rapid follow-up in mind. Facilities such as CTA and SKA will also open the temporal window on previously unexplored wavelengths.
- 3. The detection and follow-up of counterparts to gravitational wave sources is a major goal for the time domain community in the coming decade. The nature of the counterpart is unclear, and while the rise time of any kilonova emission will not warrant the very rapid response demanded by some of our other objectives, the advantages of robotic telescopes for gravitational wave follow-up have been demonstrated by the historic contributions of the LT to the LIGO programme. Given the huge positional uncertainty in any detection the list of candidate counterparts will be large, and the problem of efficient classification of those candidates is similar to the challenge of maximising LSST exploitation.
- 4. As well as rapid reaction, a key strength of robotic telescopes is their flexible scheduling capabilities. It is a simple task for a remote observer to match the cadence of monitoring observations to the variability timescale of the object of interest, be it fractions of a second or years. This makes robotic telescopes powerful tools for the study of periodically variable objects, such as binary stars and transiting exoplanets. Facilities such as Gaia and the next generation of planet finders will provide huge numbers of potential tar-

**Table 1** Summary of some of the different transient phenomena we intend to pursue with LT2, and the typical response time we would aim to achieve

Response time	Transient phenomena
< 1 min after trigger	GRB afterglows (inc. orphan afterglows
	and on-axis GW counterpart)
	Fast radio phenomena
	SNe shock breakout
	Neutrino events
	High energy (CTA) transients
< 1 hr after trigger	Early time SNe
$\sim$ hours	Novae
	SNe detected closer to peak
$\sim$ day – days	GW kilonova emission
	Tidal disruption events

gets for follow-up. The remote scheduling capabilities of robotic telescopes means large follow-up programmes of such objects can easily be combined with a programme of rapid response to transient alerts. Of particular interest are programmes consisting of relatively short ( $\sim$ 1h) observations, such as polarimetric measurements of exoplanets (as described in Section 2.4.2), since they can be easily interrupted by targets-of-opportunity.

### 2.6.2 Key technical drivers

The objectives enumerated in Section 2.6.1 provide three key drivers for the telescope design, which we list here.

Rapid reaction: LT2 will be a fully robotic telescope, as the LT has demonstrated the power of robotic operations for the study of temporal variability and targets of opportunity. The LT has shown that the rapid reaction provided by robotic operations can be crucial for the study of fast-fading transients such as GRB afterglows. Indeed, for advancing our GRB followup programme reaction time is more important than anything else: even an increased aperture. The next decade will see more classes of transients which demand a rapid response: we list some of these in Table 1, along with the typical response times we would aim for with LT2. In some cases our response will be limited by the capabilities of the triggering facilities. In other cases (such as for gravitational wave counterparts) the optimum response time is unclear due to the uncertain signature of the electromagnetic counterpart. Rapid response also maximises our ability to catch the unknown, which is potentially of great importance as we probe the time variable sky at shorter cadences and new wavelengths. We note again that the LT was not originally designed with GRB science in mind, but with the launch of Swift its response capability proved most serendipitous. There is a second aspect to the case for rapid reaction, which is arguably even more important. The target-rich environment of the LSST era rep-

resents a fundamental change to the field of transient astronomy. Even

today the rate of detections is far too great for spectroscopic classification programmes to keep up: in the next decade this problem will be orders of magnitude greater. Without large scale programmes of follow-up the majority of the most rare and unusual objects observed by LSST will not be picked out and much of the potential of the survey for the time domain community will be squandered. Automated brokers will provide some help with preliminary classifications but the list of targets worthy of a spectrum will still be extremely large. Existing spectrographs such as SPRAT have shown that short exposures and low resolutions are all that is required for this work, but with the typical telescope overhead for changing target means a programme like this will be extremely inefficient on existing telescopes. A large scale programme of transient follow-up therefore demands an extremely fast slewing telescope to maximise the science gain, even when the targets themselves are varying on longer timescales.

Aperture: The transients discovered by the next generation of synoptic surveys and the optical/infrared counterparts will be significantly fainter than those typically observed by the LT today, and since the primary observing mode of the new telescope will be spectroscopic rather than photometric, a larger aperture than LT will be required. The LSST camera for example saturates at a magnitude of ~16 and so there will be very limited opportunities for spectroscopic follow-up with 2-metre class telescopes. The aperture requirement has to be balanced with our requirement for rapid reaction since what can be achieved in terms of slew speed is dependent on the telescope mass, which is heavily influenced by the size of the primary mirror.

Instrumentation: The cadences of future synoptic surveys means that the role for photometric follow-up will be somewhat diminished, but follow-up telescopes with a spectroscopic capability will be very much in demand. A low resolution ( $R\sim100$ ) for rapid classification will be required, as well as higher resolutions ( $R\sim1000$  or greater) for exploitation of the targets which need it. However, much of the success of the LT has been due to its diverse and flexible instrument payload, and a number of our science goals require polarimetry or high cadence imaging. We therefore consider the capability to simultaneously mount and automatically change between a number of different instruments a key driver for the project.

# 3 Telescope design

In Section 2.6.2 we identified the three main technical drivers of the project: a very rapid response capability, a increased aperture compared to LT and a diverse instrument suite with a focus on spectroscopy. In this section we discuss these three drivers in more detail and present some results from the preliminary design studies which we are currently undertaking.

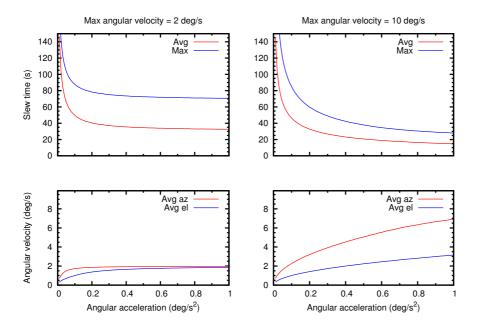


Fig. 3 Simple slew models for an alt-az telescope. These plots are the results of a Monte Carlo simulation in which a telescope with a fixed maximum angular velocity slews from a random position on the sky to a second random position. The telescope accelerates and decelerates at the same, constant angular acceleration. Top: Slew time is plotted against angular acceleration. The red line denotes the average slew time and the blue line denotes the longest possible slew time. Bottom: Angular acceleration plotted against the average maximum angular velocity of the slew. The red line denotes the velocity of the azimuthal axis and the blue line the velocity of the altitude axis. Both: The maximum angular velocity is fixed at 2deg/s in the left panels and and 10deg/s in the right panels.

#### 3.1 Rapid response capability

The science case for LT2 calls for a world-leading response capability. In this section we explore this requirement. As well as discussing the telescope slew time, we also consider pointing accuracy and the enclosure, both of which can be the limiting factor in target acquisition time.

# 3.1.1 Telescope slew time

Our target for response time is that the telescope would be on average, able to start obtaining data within 30 seconds of receipt of an electronically transmitted alert from another facility. This time incorporates the telescope blind pointing time, the mirror settling time and any mechanical movement of the enclosure (Section 3.1.3). This response time is significantly in advance of what is achievable with current facilities. We have made some simple calculations to investigate the feasibility of this goal, and in Figure 3 we plot the results of some Monte Carlo simulations which assume a simple model of a telescope

slewing to random points in the visible sky, in which the telescope accelerates at a constant rate to a maximum angular velocity, and then decelerates at the same rate. The plots show the results for different values of angular acceleration for two cases of maximum angular velocity: 2 deg/s and 10 deg/s. For each velocity there are two plots: one showing the average and maximum slew time, and one showing the average top speed of the slews in the azimuth and elevation axes.

The case where the maximum angular velocity is 2 deg/s approximates the existing LT. The angular acceleration of the LT is approximately 0.2 deg/s<sup>2</sup> and we see that most slews reach the maximum velocity: in other words, the slew time of the LT is limited by the maximum angular velocity parameter, and increasing the acceleration would provide little improvement. However, in the case when the maximum angular velocity is large, the reverse is true: slews are never long enough to reach this maximum velocity, and so slew time is dominated by the acceleration parameter. For this simple model the maximum velocity can be relatively modest at around 4 deg/s as long as the acceleration is at least 0.4 deg/s<sup>2</sup>. Our estimation is that this is physically achievable, although the ease at which it will be achieved is dependent on the moment of inertia of the telescope. The fast slewing requirement therefore is the main driver for the telescope design, influencing the choice of primary and secondary mirror construction and the focal ratio (Section 3.2), the choice of materials for the telescope structure, and the location of the focal stations (Section 3.3).

# 3.1.2 Pointing and tracking

The response capability is also dependent on the accuracy and precision of telescope pointing. Our pointing accuracy is driven by the need to robotically acquire a target for spectroscopic follow-up. It is currently undecided as to whether the LT2 spectrograph will use a long slit or integral field unit, but here we assume a slit as this imposes the strongest constraint. We derive a baseline requirement for pointing precision in operation of 0.3" RMS by assuming a long slit spectrograph with a 1.0" slit, a point source with FWHM 0.8", and then calculating the maximum offset between the slit centre and the point source at which 70 per cent of the light still passes through the slit. This level of precision will be extremely difficult to achieve with the initial blind pointing, and so we choose to impose this precision requirement for a telescope movement of the size of the field of view, providing the initial slew places the object within the field of view. With respect to our target of a 30 second response time, our aim therefore is to put the target within the field of view for photometric measurement within this time. The time to position the target for spectroscopic observation will be additional to this, and will largely depend on the integration time for the acquisition image. Of course any acquisition images would potentially be useful science data themselves.

One of the larger components of the overhead budget for current observations is guide star acquisition. We therefore consider excellent open loop

tracking to be an important component of the design, to give observers the flexibility to obtain unguided exposures when the most rapid response is required. Our design requirement is that the tracking must allow for a monochromatic exposure of at least ten minutes with an image elongation of no greater than 0.2". The closed loop tracking must allow for a guided monochromatic exposure of one hour with an image elongation of no greater than 0.2".

#### 3.1.3 Enclosure

The acquisition time of contemporary telescopes is often limited by the rate of rotation of the dome, rather than the slew time of the telescope itself. The novel clamshell design of the LT enclosure negates this problem by giving the telescope an unencumbered view of the entire sky, and has the additional benefit of eliminating the phenomenon of dome seeing. We would anticipate the enclosure for LT2 will be of a similar design.

# 3.2 Optics

We wrote a simple signal-to-noise calculator for a long slit spectrograph, and made some reasonable assumptions for instrumental throughput and observing conditions. We then estimated the signal-to-noise in various bands for different combinations of telescope aperture and spectrograph resolving power, using some reasonable assumptions. Based on our science case we anticipate our typical spectroscopic targets will have visual magnitudes of 18 or more: LSST for example will report transient detections over the magnitude range r=1624.5. We find an effective aperture of at least 4-metres is required for efficient follow-up. In Figures 4 and 5 we plot predictions of signal-to-noise for this aperture. Figure 4 assumes a short exposure time of 180s and grating resolving powers of R = 100 and R = 300. This resolution is sufficient for a transient classification spectrograph: for example the SED machine (Ngeow et al, 2013) and SPRAT (Piascik et al. 2014) have resolving powers  $R\sim100$  and  $R\sim350$ . respectively. Figure 4 assumes an exposure time of 1800s and grating resolving powers of R = 2000 and R = 5000, which is a resolution which is generally sufficient for the scientific exploitation of our targets of interest.

As we noted in Section 3.1.1, the optical design of the telescope is driven by our fast-slewing requirement. Our preliminary studies recommend a Ritchey Chrétien design, with an f/1.0 or f/1.5 primary mirror. The recommended final focal ratios would be f/6.5 - f/8 for the f/1.5 primary, or f/7 - f/10 for the f/1.0 primary. These two alternatives take a different approach to the problem of minimising the moment of inertia of the telescope: in the first case the overall length of the system is reduced, and in the second the longer final focal length allows for a comparatively smaller and less massive secondary mirror.

Reducing the mass of the primary mirror is potentially key to meeting our fast-slewing requirement. A monolithic meniscus with a 4-metre diameter would weigh  $\sim 5500$ kg. We are therefore considering segmented solutions for

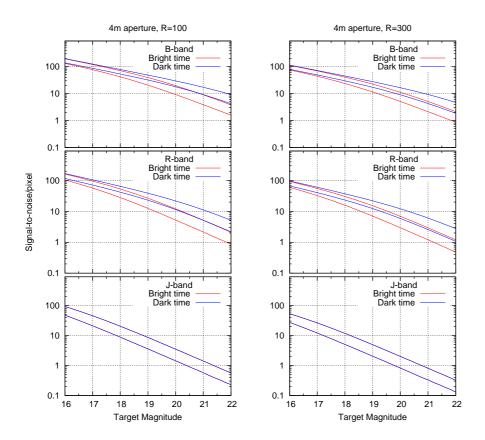


Fig. 4 S/N estimates for an 180s integration using a typical long slit spectrograph mounted on a 4-metre aperture telescope, in the B- R- and J-bands. We assume typical sky brightnesses for La Palma (by using values in the ING SIGNAL calculator; http://catserver.ing.iac.es/signal/), a throughput (comprising atmosphere, telescope, instrument and grating) of 20 per cent, a chip quantum efficiency of 80 per cent, a read noise of 4 electrons, a plate scale of  $0.4''/\rm px$  and a slit width of 1.0''. The blue and red lines show the S/N in bright and dark time respectively, for object point spread functions of 0.5'' (upper) and 1.5'' (lower). The left and right panels are for grating resolving powers of R=100 and R=300, being representative of the typical resolutions which would be employed for transient classification.

LT2, and it seems highly likely at this stage that this will be preferred. In Figure 6 we plot the projected mirror apertures for primary mirrors consisting of different numbers of hexagonal segments. As the number of segments is increased the overall weight of the mirror goes down. A 6 segment mirror would have a total mass of  $\sim\!2000\rm kg$  for example, which is reduced to  $\sim\!850\rm kg$  for a 36 segment mirror: this is lighter than the LT's 2-metre diameter monolithic mirror. The reduction in mirror mass is compensated to some extent by the mirror support structure and systems, which increase in complexity and mass

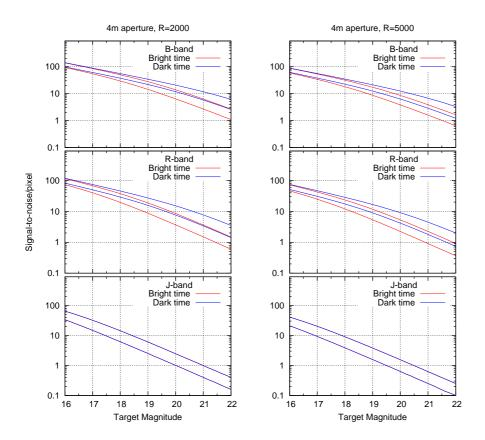


Fig. 5 S/N estimates using a typical long slit spectrograph mounted on a 4-metre aperture telescope, as in Figure 4, but for a longer 1800s integration with grating resolving powers of R=2000 (left) and R=5000 (right). This exposure time and resolution is more typical of what might be used for a science spectrum of a source of known type.

with the number of segments. The problem of segment alignment also becomes much more difficult with more segments. Of fundamental importance is the impact the different segmented designs will have on image quality, which we are currently investigating. We discuss the various segmented options for the LT2 mirror in more detail in Section 4 of Copperwheat et al (2014).

### 3.3 Instrumentation

As discussed in Section 2, the most pressing need in the next decade will be for spectroscopic classification and follow-up. We therefore intend the main LT2 instrument to be an optical/infrared spectrograph capable of low to intermediate dispersions (up to  $R\sim$ few thousand). The wavelength range of the

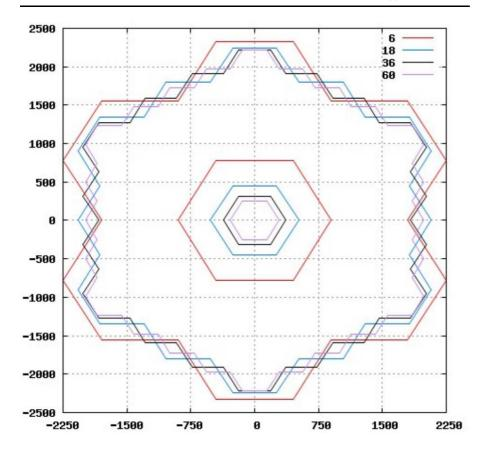


Fig. 6 Projected mirror apertures for segmented primary mirrors with 6, 18, 36 and 60 hexagonal tiles. All four apertures have the same area:  $4\pi m^2$ .

spectrograph is to be decided, although we would aim to push as far into the infrared as possible to facilitate the study of extragalactic transients. Our design specification for the telescope itself imposes an effective wavelength range of at least 350nm to  $2.0\mu \rm m$ , covering the optical B-band to the infrared H-band. The choice of a slit or integral field unit (IFU) for the spectrograph will be determined by throughput: a high throughput is generally more straightforward to achieve for a long-slit spectrograph, although a slit imposes a tougher constraint on pointing precision than an IFU (Section 3.1.2), since the reliability of automatic acquisition routines is of course vital for robotic operation. However, science operations with SPRAT (Piascik et al, 2014) on the LT in late 2014 have demonstrated that reliable acquisition is possible with a robotic long-slit spectrograph.

As well as spectroscopy, a number of our intended goals would be facilitated by other instrumental capabilities, such as high-cadence imaging or polarimetry. The diverse instrument suite of the LT is one of its core strengths:

all instruments are mounted simultaneously, and instrument changes can be made in the middle of a night with a typical overhead of 30s. LT instrumentation can therefore also be fairly specialised and relatively simple, which means the lead time from instrument concept to science operations is quite low. This has enabled the LT to respond quickly to new and evolving scientific needs. We would like LT2 to have these same strengths, and therefore a requirement of the telescope design is the ability to mount up to five instruments simultaneously, with the capability for automatic changes.

#### 4 Site

Our preference is to co-locate LT2 with the LT at the Observatorio del Roque de Los Muchachos on the Canary island of La Palma, Spain; and LJMU is developing this option in partnership with the Instituto de Astrofísica de Canarias (IAC). The ORM is one of the best observing sites in the world, with low levels of light pollution, median seeing of  $0.76''^5$ , and more than 80 per cent of nights are photometric. There are obvious logistical advantages to choosing the ORM for LT2: it is a familiar environment and a relatively short trip for Liverpool-based staff in the event of an equipment malfunction. However, the most important consideration for the site choice is how well it matches our science requirements. In particular, given that LT2 is designed for the scientific exploitation of new transients discovered by survey facilities, the distribution on the sky of those transient detections is crucial. Space-based facilities such as SVOM will detect potential targets over the entire sky, and so do not constrain site choice. This is also true of gravitational wave triggers from aLIGO, although the sensitivity and localisation will vary somewhat with sky position. At extreme high energies, CTA will have both northern and southern sites, with the composition of the northern array optimised for extragalactic work, and the southern array optimised for the study of Galactic sources. Given that one of our primary synergies with CTA is the study of GRBs, we would prefer a northern site for CTA follow-up with LT2.

It is anticipated that the majority of LT2 time will be spent following up SNe discovered with all-sky surveys. This science requirement does not strongly favour one hemisphere over the other. From the Canaries a telescope can cover the whole Northern hemisphere and an important part of the Southern hemisphere, which means that collaborations with most of the new state-of-the-art Southern facilities are feasible. Currently there are large survey facilities operational in both hemispheres (e.g. iPTF, Skymapper), and SNe are of sufficient interest that this will certainly still be true in the next decade. Indeed, the era of gravitational wave astronomy is likely to bring new synoptic facilities into operation since counterpart detection will require high cadence wide field imaging: examples of proposed facilities include BlackGEM in the south and GOTO in the north. However, it is undeniable that the most

<sup>&</sup>lt;sup>5</sup> http://www.iac.es/proyecto/site-testing/index.php

important survey facility of the next decade will be LSST, situated at Cerro Pachòn, Chile. The majority of LSST time will be expended on the primary 'wide-field-deep' survey, which will image the entire visible sky with an airmass less than 1.4 every three nights on average. This airmass limit, chosen to fulfil the image quality requirement, means that the declination range of the survey will be -75 to +15 degrees. The latitude of La Palma is +28.8degrees, so there is still significant overlap with the LSST field, even from a northern site. For the purposes of illustration, a target with a declination of -30 degrees is visible from La Palma for over 1.5 hours at an airmass of 2 or better. A target with a declination of -10 degrees is visible from La Palma for over 6.5 hours at an airmass of 2 or better, and 4 hours at an airmass of 1.5 or better. There is therefore considerable scope for follow-up of LSST transients from La Palma. This is reinforced by the sheer number of alerts it is expected the LSST project will issue. The majority of these will be near-Earth objects and variable stars, and many of the remaining transients will be too faint for 4-metre class spectroscopic follow-up, but a pessimistic estimate of the number of potential targets is still of the order of  $\sim 100$ s per night. The challenge, even for northern facilities, will be selecting the targets with the most scientific potential from a very long list of candidates.

#### 5 Future of the LT

Locating LT2 on La Palma offers a couple of possibilities for the future of the LT. We would ideally like to keep the LT in use, but since the majority of staff effort will shift to the new telescope, we would likely aim to simplify LT operations by running it as a single instrument facility. Since we anticipate LT2 will focus on spectroscopic observations, an obvious role for the LT is to provide complementary and simultaneous photometry. As part of the LT2 project we are considering developing a new, prime focus imaging camera for LT, the field of view of which would be approximately  $2 \times 2^{\circ}$ . The LT could then serve as our own survey facility, and we would run the two telescopes together along the lines of the PTF model. Run as a discovery facility the LT could detect much fainter transients than the 1.2 metre Schmidt telescope at Palomar, due to both the increased aperture and the significantly better median seeing at the ORM, at the price of a much smaller field of view. By controlling our own survey telescope we reduce the time delay inherent in reliance on external triggers (which varies in importance dependent on the triggering facility). A 2 metre telescope with this field of view would also be able to make a contribution to the discovery of counterparts to poorly localised triggers, such as gravitational wave events (Section 2.3.1). Keeping the LT operational as a dedicated imaging facility would mean that it could continue to be used for the educational programme (Section 6), although the design of the new camera would need to account for the fact that the targets in this programme tend to be significantly brighter than typical science targets.

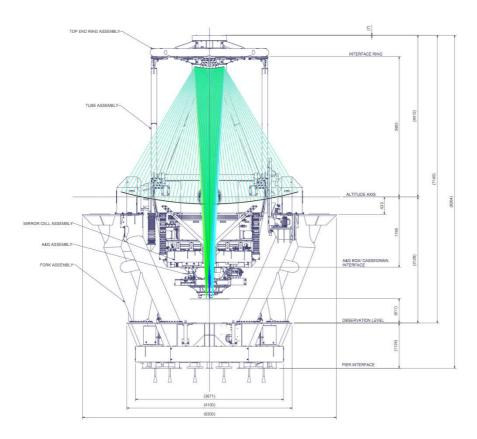


Fig. 7 The LT2 optical path, using a proposed f/8 design, superimposed on the LT at the same scale.

Our requirement for very fast slewing means the optical designs for LT2 are rather compact. An interesting consequence is that the space envelope required for the optics could conceivably fit within the current LT enclosure (Figure 7), and so alternatively we could decommission LT and reuse the existing infrastructure for LT2. A 36+ segment mirror with an effective aperture of 4 metres is comparable in mass to the monolithic mirror of the LT, which implies the existing telescope pier could also be reused, and perhaps even some of the telescope structure itself. Replacing the LT with LT2 in the same enclosure simplifies the project significantly, and so would potentially bring delivery forward in time. However this would of course preclude any future use of the LT, and there would be a period of time ( $\sim$ 1 year) in which neither telescope would be available, impacting existing scientific and educational programmes. The feasibility of this option is something we will continue to explore.

## 6 Education and outreach

It was decided from the outset that education and outreach would be a key part of the LT project (e.g., Bode 1995). To that end, the National Schools Observatory (NSO)<sup>6</sup> was founded, and through this organisation 5 per cent of LT observing time (recently increased to 10 per cent) was allocated to schools in the UK and Ireland. This has been an extremely successful programme, and over the past decade thousands of schools have been provided with tens of thousands of observations. We plan to maintain our commitment to the NSO with LT2. The nature of this commitment will depend to some extent on the future of the LT (Section 5). At the very least, a percentage of LT2 time will be available for schools observing. However, if the LT remains in operation then there is scope for a significant expansion of the time allocated to the NSO, since many existing science programmes will shift to the new telescope. This would potentially allow for expansion of the educational programme to schools across the European Union and beyond. A wider field-of-view LT, as proposed in Section 5, would also be of general benefit to such programmes.

## 7 Budget estimate

We estimate the total 5-year cost for delivery of the project is £16.7 million. Of this sum £10.4 million is the cost of design and construction of the telescope itself. This is based on a simple top-down approach and scaling law, derived from a manufacturer's estimate of the cost to supply the primary mirror segments. We note that this cost is in good agreement with the typical cost in the literature of a 4-metre telescope (Bely, 2003), which gives us confidence in the estimate. The remainder of the total budget incorporates staffing costs for the establishment of a project office, an instrument budget of 20 per cent of the telescope design and construction cost, and £1.5 million for the LT wide field upgrade. The cost of this last component of the project is based on a detailed optical design study.

## 8 Summary

We intend to lead the construction and subsequent operation and scientific exploitation of Liverpool Telescope 2: a 4-metre class robotic facility which will build on the success of the existing 2-metre Liverpool Telescope. We intend the telescope to be operational close to the beginning of the next decade, and it will be located at the Observatorio del Roque de Los Muchachos on the Canary island of La Palma. Robotic telescopes are ideal for time domain science, in particular rapid reaction to targets of opportunity. We are designing Liverpool Telescope 2 to be capable of extremely rapid response, typically taking data within tens of seconds of an alert. The main instrument will be

 $<sup>^6~{</sup>m http://www.schoolsobservatory.org.uk/}$ 

an intermediate resolution, high throughput, optical/infrared spectrograph; although we will provide multiple focal stations and the capability for rapid and automatic instrument changes during the night. The telescope will be a follow-up facility for transients discovered with the next generation of optical synoptic surveys such as LSST, as well as other discovery facilities operating across the electromagnetic spectrum such as CTA, SVOM and SKA, and 'multi-messenger' detectors such as aLIGO, aVirgo and IceCube.

Acknowledgements JHK acknowledges financial support to the DAGAL network from the People Programme (Marie Curie Actions) of the European Unions Seventh Framework Programme FP7/2007-2013/ under REA grant agreement number PITN-GA-2011-289313, and from the Spanish MINECO under grant number AYA2013-41243-P. DC is supported by a Leverhulme Emeritus Fellowship from the Leverhulme Trust. We thank the anonymous referee for their comments, which have led to a number of important improvements to this paper.

## References

- Abadie J, Abbott BP, Abbott R, Abernathy M, Accadia T, Acernese F, Adams C, Adhikari R, Affeldt C, Allen B, et al (2011) Beating the Spin-down Limit on Gravitational Wave Emission from the Vela Pulsar. ApJ737:93, DOI 10.1088/0004-637X/737/2/93, 1104.2712
- Abadie J, Abbott BP, Abbott R, Abbott TD, Abernathy M, Accadia T, Acernese F, Adams C, Adhikari R, Affeldt C, et al (2012a) First low-latency LIGO+Virgo search for binary inspirals and their electromagnetic counterparts. A&A541:A155, DOI 10.1051/0004-6361/201218860, 1112.6005
- Abadie J, Abbott BP, Abbott TD, Abbott R, Abernathy M, Adams C, Adhikari R, Affeldt C, Ajith P, Allen B, et al (2012b) Implications for the Origin of GRB 051103 from LIGO Observations. ApJ755:2, DOI 10.1088/0004-637X/755/1/2, 1201.4413
- Abbott BP, Abbott R, Adhikari R, Ajith P, Allen B, Allen G, Amin RS, Anderson SB, Anderson WG, Arain MA, et al (2009) LIGO: the Laser Interferometer Gravitational-Wave Observatory. Reports on Progress in Physics 72(7):076901, DOI 10.1088/0034-4885/72/7/076901, 0711.3041
- Abbott BP, Abbott R, Acernese F, Adhikari R, Ajith P, Allen B, Allen G, Alshourbagy M, Amin RS, Anderson SB, et al (2010) Searches for Gravitational Waves from Known Pulsars with Science Run 5 LIGO Data. ApJ713:671–685, DOI 10.1088/0004-637X/713/1/671, 0909.3583
- Abdo AA, Ackermann M, Ajello M, Axelsson M, Baldini L, Ballet J, Barbiellini G, Bastieri D, Baughman BM, Bechtol K, et al (2010) A change in the optical polarization associated with a  $\gamma$ -ray flare in the blazar 3C279. Nature463:919–923, DOI 10.1038/nature08841, 1004.3828
- Abell PA, Allison J, Anderson SF, Andrew JR, Angel JRP, Armus L, Arnett D, Asztalos SJ, Axelrod TS, et al (2009) LSST Science Book, Version 2.0. ArXiv e-print 09120201 0912.0201

- Abramowski A, Acero F, Aharonian F, Akhperjanian AG, Anton G, Balzer A, Barnacka A, Barres de Almeida U, Becherini Y, Becker J, et al (2012) The 2010 Very High Energy  $\gamma$ -Ray Flare and 10 Years of Multi-wavelength Observations of M 87. ApJ746:151, DOI 10.1088/0004-637X/746/2/151, 1111.5341
- Actis M, Agnetta G, Aharonian F, Akhperjanian A, Aleksić J, Aliu E, Allan D, Allekotte I, Antico F, Antonelli LA, et al (2011) Design concepts for the Cherenkov Telescope Array CTA: an advanced facility for ground-based high-energy gamma-ray astronomy. Experimental Astronomy 32:193–316, DOI 10.1007/s10686-011-9247-0, 1008.3703
- Ageron M, Aguilar JA, Al Samarai I, Albert A, Ameli F, André M, Anghinolfi M, Anton G, Anvar S, Ardid M, et al (2011) ANTARES: The first undersea neutrino telescope. Nuclear Instruments and Methods in Physics Research A 656:11–38, DOI 10.1016/j.nima.2011.06.103, 1104.1607
- Agnoletto I, Benetti S, Cappellaro E, Zampieri L, Turatto M, Mazzali P, Pastorello A, Della Valle M, Bufano F, Harutyunyan A, Navasardyan H, Elias-Rosa N, Taubenberger S, Spiro S, Valenti S (2009) SN 2006gy: Was it Really Extraordinary? ApJ691:1348–1359, DOI 10.1088/0004-637X/691/2/1348, 0810.0635
- Akerlof CW, Kehoe RL, McKay TA, Rykoff ES, Smith DA, Casperson DE, McGowan KE, Vestrand WT, Wozniak PR, Wren JA, Ashley MCB, Phillips MA, Marshall SL, Epps HW, Schier JA (2003) The ROTSE-III Robotic Telescope System. PASP115:132–140, DOI 10.1086/345490, astro-ph/0210238
- Anderson JP, James PA (2008) Constraints on core-collapse supernova progenitors from correlations with H $\alpha$  emission. MNRAS390:1527–1538, DOI 10.1111/j.1365-2966.2008.13843.x, 0809.0236
- Astier P, Guy J, Regnault N, Pain R, Aubourg E, Balam D, Basa S, Carlberg RG, Fabbro S, Fouchez D, Hook IM, Howell DA, Lafoux H, Neill JD, Palanque-Delabrouille (2006) The Supernova Legacy Survey: measurement of  $\Omega_M$ ,  $\Omega$  and w from the first year data set. A&A447:31–48, DOI 10.1051/0004-6361:20054185, arXiv:astro-ph/0510447
- Bade N, Komossa S, Dahlem M (1996) Detection of an extremely soft X-ray outburst in the HII-like nucleus of NGC 5905. A&A309:L35–L38
- Bailer-Jones CAL (2010) The ILIUM forward modelling algorithm for multivariate parameter estimation and its application to derive stellar parameters from Gaia spectrophotometry. MNRAS403:96–116, DOI 10.1111/j. 1365-2966.2009.16125.x, 0911.5242
- Bellm E (2014) The Zwicky Transient Facility. In: Wozniak PR, Graham MJ, Mahabal AA, Seaman R (eds) The Third Hot-wiring the Transient Universe Workshop, pp 27–33, 1410.8185
- Bely PY (2003) The Design and Construction of Large Optical Telescopes. Springer, DOI 10.1007/b97612
- Berdyugina SV, Berdyugin AV, Fluri DM, Piirola V (2008) First Detection of Polarized Scattered Light from an Exoplanetary Atmosphere. ApJL673:L83–L86, DOI 10.1086/527320, 0712.0193
- Berdyugina SV, Berdyugin AV, Fluri DM, Piirola V (2011) Polarized Reflected

- Light from the Exoplanet HD189733b: First Multicolor Observations and Confirmation of Detection. ApJL728:L6, DOI 10.1088/2041-8205/728/1/L6, 1101.0059
- Berger E, Fong W, Chornock R (2013) An r-process Kilonova Associated with the Short-hard GRB 130603B. ApJL774:L23, DOI 10.1088/2041-8205/774/  $2/\mathrm{L}23$ , 1306.3960
- Bildsten L, Shen KJ, Weinberg NN, Nelemans G (2007) Faint Thermonuclear Supernovae from AM Canum Venaticorum Binaries. ApJL662:L95–L98, DOI 10.1086/519489, astro-ph/0703578
- Bloom JS, Giannios D, Metzger BD, Cenko SB, Perley DA, Butler NR, Tanvir NR, Levan AJ, O'Brien PT, Strubbe LE, De Colle F, Ramirez-Ruiz E, Lee WH, Nayakshin S (2011) A Possible Relativistic Jetted Outburst from a Massive Black Hole Fed by a Tidally Disrupted Star. Science 333:203–, DOI 10.1126/science.1207150, 1104.3257
- Blümer J, Engel R, Hörandel JR (2009) Cosmic rays from the knee to the highest energies. Progress in Particle and Nuclear Physics 63:293–338, DOI 10.1016/j.ppnp.2009.05.002, 0904.0725
- Bode MF (1995) Robotic Observatories. In: Bode MF (ed) Robotic Observatories. Edited by Michael F. Bode. Wiley-Praxis Series in Astronomy and Astrophysics, Chichester, New York: Wiley, 1995, p 139
- Boer M, Gendre B, Stratta G (2013) Are Ultra-long Gamma-Ray Bursts different? ArXiv e-print 13104944 1310.4944
- Bogdanović T, Eracleous M, Mahadevan S, Sigurdsson S, Laguna P (2004) Tidal Disruption of a Star by a Black Hole: Observational Signature. ApJ610:707-721, DOI 10.1086/421758, astro-ph/0404256
- Borucki WJ, Koch D, Basri G, Batalha N, Brown T, Caldwell D, Caldwell J, Christensen-Dalsgaard J, Cochran WD, DeVore E, Dunham EW, Dupree AK, Gautier TN, Geary JC, Gilliland R (2010) Kepler Planet-Detection Mission: Introduction and First Results. Science 327:977–, DOI 10.1126/science.1185402
- Briggs MS, Paciesas WS, Pendleton GN, Meegan CA, Fishman GJ, Horack JM, Brock MN, Kouveliotou C, Hartmann DH, Hakkila J (1996) BATSE Observations of the Large-Scale Isotropy of Gamma-Ray Bursts. ApJ459:40, DOI 10.1086/176867, arXiv:astro-ph/9509078
- Bromberg O, Nakar E, Piran T, Sari R (2013) Short versus Long and Collapsars versus Non-collapsars: A Quantitative Classification of Gamma-Ray Bursts. ApJ764:179, DOI 10.1088/0004-637X/764/2/179, 1210.0068
- Brown PG, Assink JD, Astiz L, Blaauw R, Boslough MB, Borovička J, Brachet N, Brown D, Campbell-Brown M, Ceranna L, Cooke W, de Groot-Hedlin C, Drob DP, Edwards W, Evers LG, Garces M, Gill J, Hedlin M, Kingery A, Laske G, Le Pichon A, Mialle P, Moser DE, Saffer A, Silber E, Smets P, Spalding RE, Spurný P, Tagliaferri E, Uren D, Weryk RJ, Whitaker R, Krzeminski Z (2013) A 500-kiloton airburst over Chelyabinsk and an enhanced hazard from small impactors. Nature503:238–241, DOI 10.1038/
- Bulgarelli A, Fioretti V, Contreras JL, Lorca A, Aboudan A, Rodríguez-

- Vázquez JJ, Lombardi S, Maier G, Antonelli LA, Bastieri D, Boisson C, Borkowski J, Buson S, Carosi A (2013) The Real-Time Analysis of the Cherenkov Telescope Array Observatory. ArXiv e-print 13076489 1307.6489
- Burrows DN, Kennea JA, Ghisellini G, Mangano V, Zhang B, Page KL, Eracleous M, Romano P, Sakamoto T, Falcone AD, Osborne JP, Campana S, Beardmore AP, Breeveld AA (2011) Relativistic jet activity from the tidal disruption of a star by a massive black hole. Nature476:421–424, DOI 10.1038/nature10374, 1104.4787
- Bus SJ, Binzel RP (2002) Phase II of the Small Main-Belt Asteroid Spectroscopic Survey. A Feature-Based Taxonomy. Icarus 158:146–177, DOI 10.1006/icar.2002.6856
- Campana S, Mangano V, Blustin AJ, Brown P, Burrows DN, Chincarini G, Cummings JR, Cusumano G, Della Valle M, Malesani D, Mészáros P, Nousek JA, Page M (2006) The association of GRB 060218 with a supernova and the evolution of the shock wave. Nature442:1008–1010, DOI 10.1038/nature04892, astro-ph/0603279
- Cano Z, Bersier D, Guidorzi C, Kobayashi S, Levan AJ, Tanvir NR, Wiersema K, D'Avanzo P, Fruchter AS, Garnavich P, Gomboc A, Gorosabel J (2011) XRF 100316D/SN 2010bh and the Nature of Gamma-Ray Burst Supernovae. ApJ740:41, DOI 10.1088/0004-637X/740/1/41, 1104.5141
- Carilli CL, Rawlings S (2004) Science with the Square Kilometre Array. NewAR48:979–1606, DOI 10.1016/j.newar.2004.09.001
- Catala C, Arentoft T, Fridlund M, Lindberg R, Mas-Hesse JM, Micela G, Pollacco D, Poretti E, Rauer H, Roxburgh I, Stankov A, Udry S (2010) PLATO: PLAnetary Transits and Oscillations of Stars The Exoplanetary System Explorer. In: Coudé du Foresto V, Gelino DM, Ribas I (eds) Pathways Towards Habitable Planets, Astronomical Society of the Pacific Conference Series, vol 430, p 260
- Cenko SB, Krimm HA, Horesh A, Rau A, Frail DA, Kennea JA, Levan AJ, Holland ST, Butler NR, Quimby RM, Bloom JS, Filippenko AV (2012) Swift J2058.4+0516: Discovery of a Possible Second Relativistic Tidal Disruption Flare? ApJ753:77, DOI 10.1088/0004-637X/753/1/77, 1107.5307
- Charbonneau D, Brown TM, Noyes RW, Gilliland RL (2002) Detection of an Extrasolar Planet Atmosphere. ApJ568:377–384, DOI 10.1086/338770, arXiv:astro-ph/0111544
- Cheung CC, Shore SN, Jean P, on behalf of the Fermi-LAT Collaboration (2014) Fermi Discovers a New Population of Gamma-ray Novae. In: American Astronomical Society Meeting Abstracts, American Astronomical Society Meeting Abstracts, vol 223, p 113
- Chevalier RA, Irwin CM (2011) Shock Breakout in Dense Mass Loss: Luminous Supernovae. ApJL729:L6, DOI 10.1088/2041-8205/729/1/L6, 1101.1111
- Chyba CF, Thomas PJ, Zahnle KJ (1993) The 1908 Tunguska explosion Atmospheric disruption of a stony asteroid. Nature361:40–44, DOI 10.1038/361040a0
- Copperwheat CM, Marsh TR, Dhillon VS, Littlefair SP, Hickman R, Gänsicke BT, Southworth J (2010) Physical properties of IP Pegasi: an eclipsing dwarf

- nova with an unusually cool white dwarf. MNRAS402:1824–1840, DOI 10. 1111/j.1365-2966.2009.16010.x, 0911.1637
- Copperwheat CM, Marsh TR, Littlefair SP, Dhillon VS, Ramsay G, Drake AJ, Gänsicke BT, Groot PJ, Hakala P, Koester D, Nelemans G, Roelofs G, Southworth J, Steeghs D, Tulloch S (2011) SDSS J0926+3624: the shortest period eclipsing binary star. MNRAS410:1113–1129, DOI 10.1111/j. 1365-2966.2010.17508.x, 1008.1907
- Copperwheat CM, Steele IA, Bates SD, Smith RJ, Bode MF, Baker I, Peacocke T, Thomson K (2014) Liverpool Telescope 2: a new robotic facility for time domain astronomy in 2020+. ArXiv e-print 14081403 1408.1403
- Costa E, Frontera F, Heise J, Feroci M, in't Zand J, Fiore F, Cinti MN, Dal Fiume D, Nicastro L, Orlandini M, Palazzi E (1997) Discovery of an X-ray afterglow associated with the  $\gamma$ -ray burst of 28 February 1997. Nature 387:783–785, DOI 10.1038/42885, astro-ph/9706065
- Dalton G, Trager SC, Abrams DC, Carter D, Bonifacio P, Aguerri JAL, Mac-Intosh M, Evans C, Lewis I, Navarro R, Agocs T, Dee K, Rousset S, Tosh I, Middleton K (2012) WEAVE: the next generation wide-field spectroscopy facility for the William Herschel Telescope. In: Society of Photo-Optical Instrumentation Engineers (SPIE) Conference Series, Society of Photo-Optical Instrumentation Engineers (SPIE) Conference Series, vol 8446, DOI 10.1117/12.925950
- de Bruijne JHJ (2012) Science performance of Gaia, ESA's space-astrometry mission. Ap&SS341:31–41, DOI 10.1007/s10509-012-1019-4, 1201.3238
- de Caneva G, Barres de Almeida U, Lindfors E, Saito K, Schultz C, Sitarek J, Tavecchio F, Lucarelli F, Pittori C, Vercellone S, Verrecchia F, Buson S, D'Ammando F, Hayashida M, Lahteenmaki A, Tornikoski M, Hovatta T, Mundell C, Steele I, Nilsson K, Marscher A, Jorstad S (2014) The FS-RQs 3c 279 and PKS 1510-089: Magic Latest Results and Multiwavelength Observations. International Journal of Modern Physics Conference Series 28:1460176, DOI 10.1142/S2010194514601768
- de Jong RS, Bellido-Tirado O, Chiappini C, Depagne É, Haynes R, Johl D, Schnurr O, Schwope A, Walcher J, Dionies F, Haynes D, Kelz A, Kitaura FS, Lamer G, Minchev I (2012) 4MOST: 4-metre multi-object spectroscopic telescope. In: Society of Photo-Optical Instrumentation Engineers (SPIE) Conference Series, Society of Photo-Optical Instrumentation Engineers (SPIE) Conference Series, vol 8446, DOI 10.1117/12.926239, 1206.6885
- Degallaix J, Accadia T, Acernese F, Agathos M, Allocca A, Astone P, Ballardin G, Barone F, Bejger M, Beker MG, Bitossi M, Bizouard MA (2013) Advanced Virgo Status. In: Auger G, Binétruy P, Plagnol E (eds) 9th LISA Symposium, Astronomical Society of the Pacific Conference Series, vol 467, p 151
- Deming D, Seager S, Richardson LJ, Harrington J (2005) Infrared radiation from an extrasolar planet. Nature434:740–743, DOI 10.1038/nature03507, astro-ph/0503554
- Deming D, Harrington J, Seager S, Richardson LJ (2006) Strong Infrared Emission from the Extrasolar Planet HD 189733b. ApJ644:560–564, DOI

- 10.1086/503358, astro-ph/0602443
- Donato D, Cenko SB, Covino S, Troja E, Pursimo T, Cheung CC, Fox O, Kutyrev A, Campana S, Fugazza D, Landt H, Butler NR (2014) A Tidal Disruption Event in a nearby Galaxy Hosting an Intermediate Mass Black Hole. ApJ781:59, DOI 10.1088/0004-637X/781/2/59, 1311.6162
- Donley JL, Brandt WN, Eracleous M, Boller T (2002) Large-Amplitude X-Ray Outbursts from Galactic Nuclei: A Systematic Survey using ROSAT Archival Data. AJ124:1308–1321, DOI 10.1086/342280, astro-ph/0206291
- Dubus G (2013) Gamma-ray binaries and related systems. AAPR21:64, DOI 10.1007/s00159-013-0064-5, 1307.7083
- Egorov AE, Postnov KA (2009) On the possible observational manifestation of the impact of a supernova shock on the neutron star magnetosphere. Astronomy Letters 35:241–246, DOI 10.1134/S1063773709040033, 0810.2219
- Eichler D, Livio M, Piran T, Schramm DN (1989) Nucleosynthesis, neutrino bursts and gamma-rays from coalescing neutron stars. Nature340:126–128, DOI 10.1038/340126a0
- Falcke H, Rezzolla L (2014) Fast radio bursts: the last sign of supramassive neutron stars. A&A562:A137, DOI 10.1051/0004-6361/201321996, 1307.1409
- Gal-Yam A, Fox DB, Price PA, Ofek EO, Davis MR, Leonard DC, Soderberg AM, Schmidt BP, Lewis KM, Peterson BA, Kulkarni SR, Berger E, Cenko SB, Sari R (2006) A novel explosive process is required for the  $\gamma$ -ray burst GRB 060614. Nature444:1053–1055, DOI 10.1038/nature05373, astro-ph/0608257
- Gal-Yam A, Mazzali P, Ofek EO, Nugent PE, Kulkarni SR, Kasliwal MM, Quimby RM, Filippenko AV, Cenko SB, Chornock R, Waldman R, Kasen D, Sullivan M, Beshore EC (2009) Supernova 2007bi as a pair-instability explosion. Nature462:624–627, DOI 10.1038/nature08579, 1001.1156
- Galama TJ, Vreeswijk PM, van Paradijs J, Kouveliotou C, Augusteijn T, Böhnhardt H, Brewer JP, Doublier V, Gonzalez JF, Leibundgut B, Lidman C, Hainaut OR, Patat F (1998) An unusual supernova in the error box of the  $\gamma$ -ray burst of 25 April 1998. Nature395:670–672, DOI 10.1038/27150, astro-ph/9806175
- Gehrels N, Chincarini G, Giommi P, Mason KO, Nousek JA, Wells AA, White NE, Barthelmy SD, Burrows DN, Cominsky LR, Hurley KC, Marshall FE, Mészáros P, Roming PWA, Angelini L, Barbier LM, Belloni T (2004) The Swift Gamma-Ray Burst Mission. ApJ611:1005–1020, DOI 10.1086/422091
- Gehrels N, Sarazin CL, O'Brien PT, Zhang B, Barbier L, Barthelmy SD, Blustin A, Burrows DN, Cannizzo J, Cummings JR, Goad M, Holland ST, Hurkett CP, Kennea JA, Levan A, Markwardt CB, Mason KO, Meszaros P, Page M, Palmer DM, Rol E, Sakamoto T, Willingale R, Angelini L, Beardmore A, Boyd PT, Breeveld A, Campana S, Chester MM, Chincarini G, Cominsky LR, Cusumano G, de Pasquale M, Fenimore EE, Giommi P, Gronwall C, Grupe D, Hill JE, Hinshaw D, Hjorth J, Hullinger D, Hurley KC, Klose S, Kobayashi S, Kouveliotou C, Krimm HA, Mangano V, Marshall FE, McGowan K, Moretti A, Mushotzky RF, Nakazawa K, Norris JP,

- Nousek JA, Osborne JP, Page K, Parsons AM, Patel S, Perri M, Poole T, Romano P, Roming PWA, Rosen S, Sato G, Schady P, Smale AP, Sollerman J, Starling R, Still M, Suzuki M, Tagliaferri G, Takahashi T, Tashiro M, Tueller J, Wells AA, White NE, Wijers RAMJ (2005) A short  $\gamma$ -ray burst apparently associated with an elliptical galaxy at redshift z=0.225. Nature437:851–854, DOI 10.1038/nature04142, astro-ph/0505630
- Gendre B, Stratta G, Atteia JL, Basa S, Boër M, Coward DM, Cutini S, D'Elia V, Howell EJ, Klotz A, Piro L (2013) The Ultra-long Gamma-Ray Burst 111209A: The Collapse of a Blue Supergiant? ApJ766:30, DOI 10. 1088/0004-637X/766/1/30, 1212.2392
- Gezari S, Basa S, Martin DC, Bazin G, Forster K, Milliard B, Halpern JP, Friedman PG, Morrissey P, Neff SG, Schiminovich D, Seibert M, Small T, Wyder TK (2008a) UV/Optical Detections of Candidate Tidal Disruption Events by GALEX and CFHTLS. ApJ676:944–969, DOI 10.1086/529008, 0712.4149
- Gezari S, Dessart L, Basa S, Martin DC, Neill JD, Woosley SE, Hillier DJ, Bazin G, Forster K, Friedman PG, Le Du J, Mazure A, Morrissey P, Neff SG, Schiminovich D, Wyder TK (2008b) Probing Shock Breakout with Serendipitous GALEX Detections of Two SNLS Type II-P Supernovae. ApJL683:L131–L134, DOI 10.1086/591647, 0804.1123
- Gezari S, Strubbe L, Bloom JS, Grindlay JE, Soderberg A, Elvis M, Coppi P, Lawrence A, Ivezic Z, Merritt D, Komossa S, Halpern J, Eracleous M (2009) Probing Quiescent Massive Black Holes: Insights from Tidal Disruption Events. In: astro2010: The Astronomy and Astrophysics Decadal Survey, Astronomy, vol 2010, p 88, 0903.1107
- Glassmeier KH, Boehnhardt H, Koschny D, Kührt E, Richter I (2007) The Rosetta Mission: Flying Towards the Origin of the Solar System. SSR 128:1–21, DOI 10.1007/s11214-006-9140-8
- Götz D, Paul J, Basa S, Wei J, Zhang SN, Atteia JL, Barret D, Cordier B, Claret A, Deng J, Fan X, Hu JY, Huang M, Mandrou P, Mereghetti S, Qiu Y, Wu B (2009) SVOM: a new mission for Gamma-Ray Burst Studies. In: Meegan C, Kouveliotou C, Gehrels N (eds) American Institute of Physics Conference Series, American Institute of Physics Conference Series, vol 1133, pp 25–30, DOI 10.1063/1.3155898, 0906.4195
- Greiner J, Bornemann W, Clemens C, Deuter M, Hasinger G, Honsberg M, Huber H, Huber S, Krauss M, Krühler T, Küpcü Yoldaş A (2008) GROND a 7-Channel Imager. PASP120:405–424, DOI 10.1086/587032, 0801.4801
- Greiner J, Krühler T, McBreen S, Ajello M, Giannios D, Schwarz R, Savaglio S, Yoldaş AK, Clemens C, Stefanescu A, Sala G, Bertoldi F, Szokoly G, Klose S (2009) A Strong Optical Flare Before the Rising Afterglow of GRB 080129. ApJ693:1912–1919, DOI 10.1088/0004-637X/693/2/1912, 0811.4291
- Guidorzi C, Monfardini A, Gomboc A, Mottram CJ, Mundell CG, Steele IA, Carter D, Bode MF, Smith RJ, Fraser SN, Burgdorf MJ, Newsam AM (2006) The Automatic Real-Time Gamma-Ray Burst Pipeline of the 2 m Liverpool Telescope. PASP118:288–296, DOI 10.1086/499289, arXiv:astro-ph/0511032

- Hachisu I, Kato M, Saio H, Nomoto K (2012) A Single Degenerate Progenitor Model for Type Ia Supernovae Highly Exceeding the Chandrasekhar Mass Limit. ApJ744:69, DOI 10.1088/0004-637X/744/1/69, 1106.3510
- Harry GM, LIGO Scientific Collaboration (2010) Advanced LIGO: the next generation of gravitational wave detectors. Classical and Quantum Gravity 27(8):084006, DOI 10.1088/0264-9381/27/8/084006
- Hillebrandt W, Niemeyer JC (2000) Type IA Supernova Explosion Models. ARAA38:191–230, DOI 10.1146/annurev.astro.38.1.191, astro-ph/0006305
- Hinton JA, Hofmann W (2009) Teraelectronvolt Astronomy. ARAA47:523–565, DOI 10.1146/annurev-astro-082708-101816, 1006.5210
- Hjorth J, Sollerman J, Møller P, Fynbo JPU, Woosley SE, Kouveliotou C, Tanvir NR, Greiner J, Andersen MI, Castro-Tirado AJ (2003) A very energetic supernova associated with the γ-ray burst of 29 March 2003. Nature423:847–850, DOI 10.1038/nature01750, arXiv:astro-ph/0306347
- Höflich P, Gerardy CL, Fesen RA, Sakai S (2002) Infrared Spectra of the Subluminous Type Ia Supernova SN 1999by. ApJ568:791–806, DOI 10.1086/339063, arXiv:astro-ph/0112126
- Hotokezaka K, Kyutoku K, Tanaka M, Kiuchi K, Sekiguchi Y, Shibata M, Wanajo S (2013) Progenitor Models of the Electromagnetic Transient Associated with the Short Gamma Ray Burst 130603B. ApJL778:L16, DOI 10.1088/2041-8205/778/1/L16, 1310.1623
- Howell DA, Sullivan M, Nugent PE, Ellis RS, Conley AJ, Le Borgne D, Carlberg RG, Guy J, Balam D, Basa S, Fouchez D, Hook IM, Hsiao EY, Neill JD, Pain R, Perrett KM, Pritchet CJ (2006) The type Ia supernova SNLS-03D3bb from a super-Chandrasekhar-mass white dwarf star. Nature443:308-311, DOI 10.1038/nature05103, arXiv:astro-ph/0609616
- Howell DA, Conley A, Della Valle M, Nugent PE, Perlmutter S, Marion GH,
  Krisciunas K, Badenes C, Mazzali P, Aldering G, Antilogus P, Baron E,
  Becker A, Baltay C, Benetti S, Blondin S, Branch D, Brown EF (2009)
  Type Ia supernova science 2010-2020. ArXiv e-print 09031086 0903.1086
- IceCube Collaboration (2013) Evidence for High-Energy Extraterrestrial Neutrinos at the IceCube Detector. Science 342, DOI 10.1126/science.1242856, 1311.5238
- IceCube Collaboration, Achterberg A, Ackermann M, Adams J, Ahrens J, Andeen K, Atlee DW, Baccus J, Bahcall JN, Bai X, et al (2006) First year performance of the IceCube neutrino telescope. Astroparticle Physics 26:155–173, DOI 10.1016/j.astropartphys.2006.06.007, astro-ph/0604450
- Inoue S, Granot J, O'Brien PT, Asano K, Bouvier A, Carosi A, Connaughton V, Garczarczyk M, Gilmore R, Hinton J, Inoue Y, Ioka K, Kakuwa J, Markoff S, Murase K, Osborne JP (2013) Gamma-ray burst science in the era of the Cherenkov Telescope Array. Astroparticle Physics 43:252–275, DOI 10.1016/j.astropartphys.2013.01.004, 1301.3014
- Ivezić Ž, Tyson JA, Jurić M, Kubica J, Connolly A, Pierfederici F, Harris AW, Bowell E, LSST Collaboration (2007) LSST: Comprehensive NEO detection, characterization, and orbits. In: Valsecchi GB, Vokrouhlický D, Milani A

- (eds) IAU Symposium, IAU Symposium, vol 236, pp 353-362, DOI 10.1017/S1743921307003420, astro-ph/0701506
- Ivezic Z, Tyson JA, Acosta E, Allsman R, Anderson SF, Andrew J, Angel R, Axelrod T, Barr JD, Becker AC, Becla J, Beldica C, Blandford RD, Bloom JS, Borne K, Brandt WN (2008) LSST: from Science Drivers to Reference Design and Anticipated Data Products. ArXiv e-print 08052366 0805.2366
- Iwamoto K, Mazzali PA, Nomoto K, Umeda H, Nakamura T, Patat F, Danziger IJ, Young TR, Suzuki T, Shigeyama T, Augusteijn T, Doublier V, Gonzalez JF, Boehnhardt H, Brewer J (1998) A hypernova model for the supernova associated with the  $\gamma$ -ray burst of 25 April 1998. Nature395:672–674, DOI 10.1038/27155, astro-ph/9806382
- Karle A, Ahrens J, Bahcall JN, Bai X, Becka T, Becker KH, Besson DZ, Berley D, Bernardini E, Bertrand D, Binon F, Biron A, Böser S, Bohm C, Botner O, Bouhali O (2003) IceCube the next generation neutrino telescope at the South Pole. Nuclear Physics B Proceedings Supplements 118:388–395, DOI 10.1016/S0920-5632(03)01337-9, arXiv:astro-ph/0209556
- Kasen D, Nugent P, Thomas RC, Wang L (2004) Could There Be a Hole in Type Ia Supernovae? ApJ610:876–887, DOI 10.1086/421699, astro-ph/0311009
- Kasen D, Röpke FK, Woosley SE (2009) The diversity of type Ia supernovae from broken symmetries. Nature460:869–872, DOI 10.1038/nature08256, 0907.0708
- Kasen D, Badnell NR, Barnes J (2013) Opacities and Spectra of the r-process Ejecta from Neutron Star Mergers. ApJ774:25, DOI 10.1088/0004-637X/774/1/25, 1303.5788
- Kasliwal MM, Kulkarni SR, Gal-Yam A, Yaron O, Quimby RM, Ofek EO, Nugent P, Poznanski D, Jacobsen J, Sternberg A, Arcavi I, Howell DA, Sullivan M, Rich DJ, Burke PF (2010) Rapidly Decaying Supernova 2010X: A Candidate ".Ia" Explosion. ApJL723:L98–L102, DOI 10.1088/2041-8205/723/1/L98, 1009.0960
- Katz UF (2006) KM3NeT: Towards a km<sup>3</sup> Mediterranean neutrino telescope. Nuclear Instruments and Methods in Physics Research A 567:457–461, DOI 10.1016/j.nima.2006.05.235, astro-ph/0606068
- Katz UF, Spiering C (2012) High-energy neutrino astrophysics: Status and perspectives. Progress in Particle and Nuclear Physics 67:651–704, DOI 10.1016/j.ppnp.2011.12.001, 1111.0507
- Klebesadel RW, Strong IB, Olson RA (1973) Observations of Gamma-Ray Bursts of Cosmic Origin. ApJL182:L85, DOI 10.1086/181225
- Knutson HA, Charbonneau D, Noyes RW, Brown TM, Gilliland RL (2007) Using Stellar Limb-Darkening to Refine the Properties of HD 209458b. ApJ655:564–575, DOI 10.1086/510111, arXiv:astro-ph/0603542
- Kobayashi S, Laguna P, Phinney ES, Mészáros P (2004) Gravitational Waves and X-Ray Signals from Stellar Disruption by a Massive Black Hole. ApJ615:855–865, DOI 10.1086/424684, astro-ph/0404173
- Kushnir D, Katz B, Dong S, Livne E, Fernández R (2013) Head-on Collisions of White Dwarfs in Triple Systems Could Explain Type Ia Supernovae.

- ApJL778:L37, DOI 10.1088/2041-8205/778/2/L37, 1303.1180
- Lazzarin M, Marchi S, Barucci MA, Di Martino M, Barbieri C (2004) Visible and near-infrared spectroscopic investigation of near-Earth objects at ESO: first results. Icarus 169:373–384, DOI 10.1016/j.icarus.2003.12.023
- Levan AJ, Tanvir NR, Cenko SB, Perley DA, Wiersema K, Bloom JS, Fruchter AS, Postigo AdU, O'Brien PT, Butler N, van der Horst AJ, Leloudas G, Morgan AN, Misra K, Bower GC, Farihi J, Tunnicliffe RL (2011) An Extremely Luminous Panchromatic Outburst from the Nucleus of a Distant Galaxy. Science 333:199–, DOI 10.1126/science.1207143, 1104.3356
- Levan AJ, Tanvir NR, Starling RLC, Wiersema K, Page KL, Perley DA, Schulze S, Wynn GA, Chornock R, Hjorth J, Cenko SB, Fruchter AS, O'Brien PT, Brown GC, Tunnicliffe RL, Malesani D, Jakobsson P (2014) A New Population of Ultra-long Duration Gamma-Ray Bursts. ApJ781:13, DOI 10.1088/0004-637X/781/1/13, 1302.2352
- LIGO Scientific Collaboration, Virgo Collaboration, Aasi J, Abadie J, Abbott BP, Abbott R, Abbott TD, Abernathy M, Accadia T, Acernese F, et al (2013) Prospects for Localization of Gravitational Wave Transients by the Advanced LIGO and Advanced Virgo Observatories. ArXiv e-print 13040670 1304.0670
- Littlefair SP, Dhillon VS, Marsh TR, Gänsicke BT, Southworth J, Baraffe I, Watson CA, Copperwheat C (2008) On the evolutionary status of short-period cataclysmic variables. MNRAS388:1582–1594, DOI 10.1111/j.1365-2966.2008.13539.x, 0806.1129
- Loeb A, Shvartzvald Y, Maoz D (2014) Fast radio bursts may originate from nearby flaring stars. MNRASDOI 10.1093/mnrasl/slt177, 1310.2419
- Lorimer DR, Bailes M, McLaughlin MA, Narkevic DJ, Crawford F (2007) A Bright Millisecond Radio Burst of Extragalactic Origin. Science 318:777–, DOI 10.1126/science.1147532, 0709.4301
- Lowry SC, Fitzsimmons A, Pravec P, Vokrouhlický D, Boehnhardt H, Taylor PA, Margot JL, Galád A, Irwin M, Irwin J, Kusnirák P (2007) Direct Detection of the Asteroidal YORP Effect. Science 316:272–, DOI 10.1126/science.1139040
- MacFadyen AI, Woosley SE (1999) Collapsars: Gamma-Ray Bursts and Explosions in "Failed Supernovae". ApJ524:262–289, DOI 10.1086/307790, astro-ph/9810274
- Maoz D, Mannucci F, Nelemans G (2013) Observational clues to the progenitors of Type-Ia supernovae. ArXiv e-print 13120628 1312.0628
- Martin P, Dubus G (2013) Particle acceleration and non-thermal emission during the V407 Cygni nova outburst. A&A551:A37, DOI 10.1051/0004-6361/201220289, 1209.0625
- Matheson T, Fan X, Green R, McConnachie A, Newman J, Olsen K, Szkody P, Wood-Vasey WM (2013) Spectroscopy in the Era of LSST. ArXiv e-print 13112496 1311.2496
- Mattila S, Lundqvist P, Sollerman J, Kozma C, Baron E, Fransson C, Leibundgut B, Nomoto K (2005) Early and late time VLT spectroscopy of SN 2001el progenitor constraints for a type Ia supernova. A&A443:649–662.

- DOI 10.1051/0004-6361:20052731, astro-ph/0501433
- Maurer JI, Mazzali PA, Deng J, Filippenko AV, Hamuy M, Kirshner RP, Matheson T, Modjaz M, Pian E, Stritzinger M, Taubenberger S, Valenti S (2010) Characteristic velocities of stripped-envelope core-collapse supernova cores. MNRAS402:161–172, DOI 10.1111/j.1365-2966.2009.15905.x, 0911.3774
- Mazzali PA, Iwamoto K, Nomoto K (2000) A Spectroscopic Analysis of the Energetic Type Ic Hypernova SN 1997EF. ApJ545:407–419, DOI 10.1086/317808, astro-ph/0007222
- Mazzali PA, Deng J, Tominaga N, Maeda K, Nomoto K, Matheson T, Kawabata KS, Stanek KZ, Garnavich PM (2003) The Type Ic Hypernova SN 2003dh/GRB 030329. ApJL599:L95–L98, DOI 10.1086/381259, astro-ph/0309555
- Mazzali PA, Benetti S, Altavilla G, Blanc G, Cappellaro E, Elias-Rosa N, Garavini G, Goobar A, Harutyunyan A, Kotak R, Leibundgut B, Lundqvist P, Mattila S, Mendez J (2005a) High-Velocity Features: A Ubiquitous Property of Type Ia Supernovae. ApJL623:L37–L40, DOI 10.1086/429874, arXiv:astro-ph/0502531
- Mazzali PA, Kawabata KS, Maeda K, Nomoto K, Filippenko AV, Ramirez-Ruiz E, Benetti S, Pian E, Deng J, Tominaga N, Ohyama Y, Iye M, Foley RJ, Matheson T, Wang L, Gal-Yam A (2005b) An Asymmetric Energetic Type Ic Supernova Viewed Off-Axis, and a Link to Gamma Ray Bursts. Science 308:1284–1287, DOI 10.1126/science.1111384, astro-ph/0505199
- Mazzali PA, Deng J, Nomoto K, Sauer DN, Pian E, Tominaga N, Tanaka M, Maeda K, Filippenko AV (2006) A neutron-star-driven X-ray flash associated with supernova SN 2006aj. Nature442:1018–1020, DOI 10.1038/nature05081, arXiv:astro-ph/0603567
- Mazzali PA, Röpke FK, Benetti S, Hillebrandt W (2007) A Common Explosion Mechanism for Type Ia Supernovae. Science 315:825–, DOI 10.1126/science. 1136259, astro-ph/0702351
- Mazzali PA, Valenti S, Della Valle M, Chincarini G, Sauer DN, Benetti S, Pian E, Piran T, D'Elia V, Elias-Rosa N, Margutti R, Pasotti F, Antonelli LA, Bufano F, Campana S (2008) The Metamorphosis of Supernova SN 2008D/XRF 080109: A Link Between Supernovae and GRBs/Hypernovae. Science 321:1185–, DOI 10.1126/science.1158088, 0807.1695
- Mazzali PA, Walker ES, Pian E, Tanaka M, Corsi A, Hattori T, Gal-Yam A (2013) The very energetic, broad-lined Type Ic supernova 2010ah (PTF10bzf) in the context of GRB/SNe. MNRAS432:2463-2473, DOI 10.1093/mnras/stt605, 1305.1801
- Metzger BD, Berger E (2012) What is the Most Promising Electromagnetic Counterpart of a Neutron Star Binary Merger? ApJ746:48, DOI 10.1088/0004-637X/746/1/48, 1108.6056
- Metzger BD, Martínez-Pinedo G, Darbha S, Quataert E, Arcones A, Kasen D, Thomas R, Nugent P, Panov IV, Zinner NT (2010) Electromagnetic counterparts of compact object mergers powered by the radioactive decay of r-process nuclei. MNRAS406:2650–2662, DOI 10.1111/j.1365-2966.2010. 16864.x, 1001.5029

- Modjaz M, Li W, Butler N, Chornock R, Perley D, Blondin S, Bloom JS, Filippenko AV, Kirshner RP, Kocevski D, Poznanski D, Hicken M, Foley RJ, Stringfellow GS, Berlind P, Barrado y Navascues D, Blake CH (2009) From Shock Breakout to Peak and Beyond: Extensive Panchromatic Observations of the Type Ib Supernova 2008D Associated with Swift X-ray Transient 080109. ApJ702:226–248, DOI 10.1088/0004-637X/702/1/226, 0805.2201
- Monfardini A, Kobayashi S, Guidorzi C, Carter D, Mundell CG, Bersier DF, Gomboc A, Melandri A, Mottram CJ, Smith RJ, Steele IA (2006) High-Quality Early-Time Light Curves of GRB 060206: Implications for Gamma-Ray Burst Environments and Energetics. ApJ648:1125–1131, DOI 10.1086/506170, astro-ph/0603181
- Mundell CG, Steele IA, Smith RJ, Kobayashi S, Melandri A, Guidorzi C, Gomboc A, Mottram CJ, Clarke D, Monfardini A, Carter D, Bersier D (2007) Early Optical Polarization of a Gamma-Ray Burst Afterglow. Science 315:1822-, DOI 10.1126/science.1138484, arXiv:astro-ph/0703654
- Mundell CG, Kopač D, Arnold DM, Steele IA, Gomboc A, Kobayashi S, Harrison RM, Smith RJ, Guidorzi C, Virgili FJ, Melandri A, Japelj J (2013) Highly polarized light from stable ordered magnetic fields in GRB120308A. Nature504:119–121, DOI 10.1038/nature12814
- Nakar E, Piran T (2011) Detectable radio flares following gravitational waves from mergers of binary neutron stars. Nature 478:82–84, DOI 10.1038/nature 10365, 1102.1020
- Ngeow CC, Konidaris N, Quimby R, Ritter A, Rudy AR, Lin E, Ben-Ami S (2013) The SED Machine: A Spectrograph to Efficiently Classify Transient Events Discovered by PTF. In: Zhang CM, Belloni T, Méndez M, Zhang SN (eds) IAU Symposium, IAU Symposium, vol 290, pp 281–282, DOI 10.1017/S1743921312020017, 1209.4699
- Nicholl M, Smartt SJ, Jerkstrand A, Inserra C, McCrum M, Kotak R, Fraser M, Wright D, Chen TW, Smith K, Young DR, Sim SA, Valenti S, Howell DA, Bresolin F, Kudritzki RP (2013) Slowly fading super-luminous supernovae that are not pair-instability explosions. Nature502:346–349, DOI 10.1038/nature12569, 1310.4446
- Nissanke S, Kasliwal M, Georgieva A (2013) Identifying Elusive Electromagnetic Counterparts to Gravitational Wave Mergers: An End-to-end Simulation. ApJ767:124, DOI 10.1088/0004-637X/767/2/124, 1210.6362
- Nugent PE, Sullivan M, Cenko SB, Thomas RC, Kasen D, Howell DA, Bersier D, Bloom JS, Kulkarni SR, Kandrashoff MT, Filippenko AV, Silverman JM, Marcy GW, Howard AW (2011) Supernova SN 2011fe from an exploding carbon-oxygen white dwarf star. Nature480:344–347, DOI 10.1038/nature10644, 1110.6201
- Ofek EO, Rabinak I, Neill JD, Arcavi I, Cenko SB, Waxman E, Kulkarni SR, Gal-Yam A, Nugent PE, Bildsten L, Bloom JS, Filippenko AV, Forster K, Howell DA, Jacobsen J, Kasliwal MM (2010) Supernova PTF 09UJ: A Possible Shock Breakout from a Dense Circumstellar Wind. ApJ724:1396–1401, DOI 10.1088/0004-637X/724/2/1396, 1009.5378
- Parrent JT, Thomas RC, Fesen RA, Marion GH, Challis P, Garnavich PM,

- Milisavljevic D, Vinkò J, Wheeler JC (2011) A Study of Carbon Features in Type Ia Supernova Spectra. ApJ732:30, DOI 10.1088/0004-637X/732/1/30, 1103.1671
- Pastorello A, Smartt SJ, Mattila S, Eldridge JJ, Young D, Itagaki K, Yamaoka H, Navasardyan H, Valenti S, Patat F, Agnoletto I, Augusteijn T (2007) A giant outburst two years before the core-collapse of a massive star. Nature447:829–832, DOI 10.1038/nature05825, arXiv:astro-ph/0703663
- Paul J, Wei J, Basa S, Zhang SN (2011) The Chinese-French SVOM mission for gamma-ray burst studies. Comptes Rendus Physique 12:298–308, DOI 10.1016/j.crhy.2011.01.009, 1104.0606
- Pepe FA, Cristiani S, Rebolo Lopez R, Santos NC, Amorim A, Avila G, Benz W, Bonifacio P, Cabral A, Carvas P, Cirami R, Coelho J, Comari M, Coretti I, de Caprio V (2010) ESPRESSO: the Echelle spectrograph for rocky exoplanets and stable spectroscopic observations. In: Society of Photo-Optical Instrumentation Engineers (SPIE) Conference Series, Society of Photo-Optical Instrumentation Engineers (SPIE) Conference Series, vol 7735, DOI 10.1117/12.857122
- Perets HB, Gal-Yam A, Mazzali PA, Arnett D, Kagan D, Filippenko AV, Li W, Arcavi I, Cenko SB, Fox DB, Leonard DC, Moon DS, Sand DJ, Soderberg AM, Anderson JP (2010) A faint type of supernova from a white dwarf with a helium-rich companion. Nature465:322–325, DOI 10.1038/nature09056, 0906.2003
- Perlmutter S, Aldering G, Goldhaber G, Knop RA, Nugent P, Castro PG, Deustua S, Fabbro S, Goobar A, Groom DE, Hook IM, Kim AG, Kim MY, Lee JC, Nunes NJ (1999) Measurements of Omega and Lambda from 42 High-Redshift Supernovae. ApJ517:565–586, DOI 10.1086/307221, astro-ph/9812133
- Perryman MAC, de Boer KS, Gilmore G, Høg E, Lattanzi MG, Lindegren L, Luri X, Mignard F, Pace O, de Zeeuw PT (2001) GAIA: Composition, formation and evolution of the Galaxy. A&A369:339–363, DOI 10.1051/0004-6361:20010085, astro-ph/0101235
- Petigura EA, Howard AW, Marcy GW (2013) Prevalence of Earth-size planets orbiting Sun-like stars. Proceedings of the National Academy of Science 110:19,273–19,278, 1311.6806
- Phillips MM (1993) The absolute magnitudes of Type IA supernovae. ApJL413:L105–L108, DOI 10.1086/186970
- Phillips MM, Lira P, Suntzeff NB, Schommer RA, Hamuy M, Maza J (1999) The Reddening-Free Decline Rate Versus Luminosity Relationship for Type IA Supernovae. AJ118:1766–1776, DOI 10.1086/301032, arXiv:astro-ph/9907052
- Pian E, Mazzali PA, Masetti N, Ferrero P, Klose S, Palazzi E, Ramirez-Ruiz E, Woosley SE, Kouveliotou C, Deng J, Filippenko AV, Foley RJ, Fynbo JPU, Kann DA, Li W, Hjorth J, Nomoto K, Patat F, Sauer DN (2006) An optical supernova associated with the X-ray flash XRF 060218. Nature442:1011–1013, DOI 10.1038/nature05082, astro-ph/0603530
- Piascik AS, Steele IA, Bates SD, Mottram CJ, Smith RJ, Barnsley RM, Bolton

- B (2014) SPRAT: Spectrograph for the Rapid Acquisition of Transients. In: Society of Photo-Optical Instrumentation Engineers (SPIE) Conference Series, Society of Photo-Optical Instrumentation Engineers (SPIE) Conference Series, vol 9147, p 8, DOI 10.1117/12.2055117
- Podsiadlowski P, Mazzali PA, Nomoto K, Lazzati D, Cappellaro E (2004) The Rates of Hypernovae and Gamma-Ray Bursts: Implications for Their Progenitors. ApJL607:L17–L20, DOI 10.1086/421347, astro-ph/0403399
- Pollacco DL, Skillen I, Collier Cameron A, Christian DJ, Hellier C, Irwin J, Lister TA, Street RA, West RG, Anderson DR, Clarkson WI, Deeg H, Enoch B, Evans A (2006) The WASP Project and the SuperWASP Cameras. PASP118:1407–1418, DOI 10.1086/508556, astro-ph/0608454
- Pont F, Knutson H, Gilliland RL, Moutou C, Charbonneau D (2008) Detection of atmospheric haze on an extrasolar planet: the 0.55-1.05  $\mu$ m transmission spectrum of HD 189733b with the HubbleSpaceTelescope. MNRAS385:109–118, DOI 10.1111/j.1365-2966.2008.12852.x, 0712.1374
- Pshirkov MS, Postnov KA (2010) Radio precursors to neutron star binary mergings. Ap&SS330:13–18, DOI 10.1007/s10509-010-0395-x, 1004.5115
- Racusin JL, Karpov SV, Sokolowski M, Granot J, Wu XF, Pal'Shin V, Covino S, van der Horst AJ, Oates SR, Schady P, Smith RJ, Cummings J, Starling RLC (2008) Broadband observations of the naked-eye  $\gamma$ -ray burst GRB080319B. Nature455:183–188, DOI 10.1038/nature07270, 0805.1557
- Rau A, Kulkarni SR, Law NM, Bloom JS, Ciardi D, Djorgovski GS, Fox DB, Gal-Yam A, Grillmair CC, Kasliwal MM, Nugent PE (2009) Exploring the Optical Transient Sky with the Palomar Transient Factory. PASP121:1334–1351, DOI 10.1086/605911, 0906.5355
- Rauer H (2013) The PLATO 2.0 mission. European Planetary Science Congress 2013, held 8-13 September in London, UK, idEPSC2013-707 8:EPSC2013, 1310.0696
- Renzini A, Greggio L, di Serego Alighieri S, Cappellari M, Burstein D, Bertola F (1995) An ultraviolet flare at the centre of the elliptical galaxy NGC4552. Nature378:39–41, DOI 10.1038/378039a0
- Ricker GR, Latham DW, Vanderspek RK, Ennico KA, Bakos G, Brown TM, Burgasser AJ, Charbonneau D, Clampin M, Deming LD, Doty JP, Dunham EW, Elliot JL, Holman MJ (2010) Transiting Exoplanet Survey Satellite (TESS). In: American Astronomical Society Meeting Abstracts 215, Bulletin of the American Astronomical Society, vol 42, p 450
- Riess AG, Filippenko AV, Challis P, Clocchiatti A, Diercks A, Garnavich PM, Gilliland RL, Hogan CJ, Jha S, Kirshner RP, Leibundgut B, Phillips MM, Reiss D, Schmidt BP (1998) Observational Evidence from Supernovae for an Accelerating Universe and a Cosmological Constant. AJ116:1009–1038, DOI 10.1086/300499, astro-ph/9805201
- Röpke FK, Hillebrandt W, Schmidt W, Niemeyer JC, Blinnikov SI, Mazzali PA (2007) A Three-Dimensional Deflagration Model for Type Ia Supernovae Compared with Observations. ApJ668:1132–1139, DOI 10.1086/521347, 0707.1024
- Ruiz-Lapuente P, Comeron F, Méndez J, Canal R, Smartt SJ, Filippenko AV,

- Kurucz RL, Chornock R, Foley RJ, Stanishev V, Ibata R (2004) The binary progenitor of Tycho Brahe's 1572 supernova. Nature431:1069–1072, DOI 10.1038/nature03006, astro-ph/0410673
- Savaglio S (2006) GRBs as cosmological probes cosmic chemical evolution. New Journal of Physics 8:195, DOI 10.1088/1367-2630/8/9/195, astro-ph/0609489
- Scalzo RA, Aldering G, Antilogus P, Aragon C, Bailey S, Baltay C, Bongard S, Buton C, Childress M, Chotard N, Copin Y, Fakhouri HK, Gal-Yam A, Gangler E, Hoyer S, Kasliwal M (2010) Nearby Supernova Factory Observations of SN 2007if: First Total Mass Measurement of a Super-Chandrasekhar-Mass Progenitor. ApJ713:1073–1094, DOI 10.1088/0004-637X/713/2/1073, 1003.2217
- Schaefer BE, Pagnotta A (2012) An absence of ex-companion stars in the type Ia supernova remnant SNR 0509-67.5. Nature481:164–166, DOI 10. 1038/nature10692
- Schawinski K, Justham S, Wolf C, Podsiadlowski P, Sullivan M, Steenbrugge KC, Bell T, Röser HJ, Walker ES, Astier P, Balam D, Balland C (2008) Supernova Shock Breakout from a Red Supergiant. Science 321:223–226, DOI 10.1126/science.1160456, 0803.3596
- Sing DK, Pont F, Aigrain S, Charbonneau D, Désert JM, Gibson N, Gilliland R, Hayek W, Henry G, Knutson H, Lecavelier Des Etangs A, Mazeh T, Shporer A (2011) Hubble Space Telescope transmission spectroscopy of the exoplanet HD 189733b: high-altitude atmospheric haze in the optical and near-ultraviolet with STIS. MNRAS416:1443–1455, DOI 10.1111/j. 1365-2966.2011.19142.x, 1103.0026
- Smartt SJ (2009) Progenitors of Core-Collapse Supernovae. ARAA47:63–106, DOI 10.1146/annurev-astro-082708-101737, 0908.0700
- Smartt SJ, Eldridge JJ, Crockett RM, Maund JR (2009) The death of massive stars I. Observational constraints on the progenitors of Type II-P supernovae. MNRAS395:1409–1437, DOI 10.1111/j.1365-2966.2009.14506.x, 0809.0403
- Smith N, Li W, Foley RJ, Wheeler JC, Pooley D, Chornock R, Filippenko AV, Silverman JM, Quimby R, Bloom JS, Hansen C (2007) SN 2006gy: Discovery of the Most Luminous Supernova Ever Recorded, Powered by the Death of an Extremely Massive Star like  $\eta$  Carinae. ApJ666:1116–1128, DOI 10.1086/519949, astro-ph/0612617
- Soderberg AM, Berger E, Page KL, Schady P, Parrent J, Pooley D, Wang XY, Ofek EO, Cucchiara A, Rau A, Waxman E, Simon JD (2008) An extremely luminous X-ray outburst at the birth of a supernova. Nature453:469–474, DOI 10.1038/nature06997, 0802.1712
- Somov BV (2011) Fast magnetic reconnection and particle acceleration in the non-equilibrium magnetosphere of a relativistic star. Astronomy Reports 55:962–977, DOI 10.1134/S1063772911110102
- Stanek KZ, Matheson T, Garnavich PM, Martini P, Berlind P, Caldwell N, Challis P, Brown WR, Schild R, Krisciunas K, Calkins ML, Lee JC, Hathi N, Jansen RA, Windhorst R (2003) Spectroscopic Discovery of the Su-

pernova 2003dh Associated with GRB 030329. ApJL591:L17-L20, DOI 10.1086/376976, astro-ph/0304173

- Stappers BW, Hessels JWT, Alexov A, Anderson K, Coenen T, Hassall T, Karastergiou A, Kondratiev VI, Kramer M, van Leeuwen J, Mol JD, Noutsos A, Romein JW, Weltevrede P, Fender R, Wijers RAMJ, Bähren L (2011) Observing pulsars and fast transients with LOFAR. A&A530:A80, DOI 10.1051/0004-6361/201116681, 1104.1577
- Steele IA, Smith RJ, Rees PC, Baker IP, Bates SD, Bode MF, Bowman MK, Carter D, Etherton J, Ford MJ, Fraser SN, Gomboc A, Lett RDJ, Mansfield AG, Marchant JM (2004) The Liverpool Telescope: performance and first results. In: Oschmann JM Jr (ed) Society of Photo-Optical Instrumentation Engineers (SPIE) Conference Series, Society of Photo-Optical Instrumentation Engineers (SPIE) Conference Series, vol 5489, pp 679–692, DOI 10.1117/12.551456
- Steele IA, Bates SD, Gibson N, Keenan F, Meaburn J, Mottram CJ, Pollacco D, Todd I (2008) RISE: a fast-readout imager for exoplanet transit timing.
  In: Society of Photo-Optical Instrumentation Engineers (SPIE) Conference Series, Society of Photo-Optical Instrumentation Engineers (SPIE) Conference Series, vol 7014, DOI 10.1117/12.787889, 0809.3351
- Steele IA, Mundell CG, Smith RJ, Kobayashi S, Guidorzi C (2009) Ten per cent polarized optical emission from GRB090102. Nature462:767–769, DOI 10.1038/nature08590, 1010.1255
- Stratta G, Gendre B, Atteia JL, Boër M, Coward DM, De Pasquale M, Howell E, Klotz A, Oates S, Piro L (2013) The Ultra-long GRB 111209A. II. Prompt to Afterglow and Afterglow Properties. ApJ779:66, DOI 10.1088/0004-637X/779/1/66, 1306.1699
- Svirski G, Nakar E, Sari R (2012) Optical to X-Ray Supernova Light Curves Following Shock Breakout through a Thick Wind. ApJ759:108, DOI 10. 1088/0004-637X/759/2/108, 1202.3437
- Tanvir NR, Levan AJ, Fruchter AS, Hjorth J, Hounsell RA, Wiersema K, Tunnicliffe RL (2013) A 'kilonova' associated with the short-duration  $\gamma$ -ray burst GRB130603B. Nature500:547–549, DOI 10.1038/nature12505, 1306.4971
- The LIGO Scientific Collaboration, the Virgo Collaboration, Aasi J, Abadie J, Abbott BP, Abbott R, Abbott T, Abernathy MR, Accadia T, Acernese F, et al (2013) First Searches for Optical Counterparts to Gravitational-wave Candidate Events. ArXiv e-print 13102314 1310.2314
- Thompson TA, Prieto JL, Stanek KZ, Kistler MD, Beacom JF, Kochanek CS (2009) A New Class of Luminous Transients and a First Census of their Massive Stellar Progenitors. ApJ705:1364–1384, DOI 10.1088/0004-637X/705/2/1364, 0809.0510
- Thöne CC, de Ugarte Postigo A, Fryer CL, Page KL, Gorosabel J, Aloy MA, Perley DA, Kouveliotou C, Janka HT, Mimica P, Racusin JL, Krimm H, Cummings J, Oates SR, Holland ST (2011) The unusual  $\gamma$ -ray burst GRB 101225A from a helium star/neutron star merger at redshift 0.33. Nature480:72–74, DOI 10.1038/nature10611, 1105.3015
- Thornton D, Stappers B, Bailes M, Barsdell B, Bates S, Bhat NDR, Burgay M,

- Burke-Spolaor S, Champion DJ, Coster P, D'Amico N, Jameson A, Johnston S, Keith M, Kramer M, Levin L (2013) A Population of Fast Radio Bursts at Cosmological Distances. Science 341:53–56, DOI 10.1126/science.1236789, 1307.1628
- Ulmer A (1999) Flares from the Tidal Disruption of Stars by Massive Black Holes. ApJ514:180–187, DOI 10.1086/306909
- Ulrich F Katz for the KM3NeT Collaboration (2014) News from KM3NeT. ArXiv e-print 14034065 1403.4065
- Urakawa S, Fujii M, Hanayama H, Takahashi J, Terai T, Ohshima O (2013) Visible Spectroscopic Observations of a Near-Earth Object, 2012 DA<sub>14</sub>. PASJ65:L9, DOI 10.1093/pasj/65.4.L9, 1306.2111
- Valenti S, Pastorello A, Cappellaro E, Benetti S, Mazzali PA, Manteca J, Taubenberger S, Elias-Rosa N, Ferrando R, Harutyunyan A, Hentunen VP, Nissinen M, Pian E, Turatto M, Zampieri L, Smartt SJ (2009) A low-energy core-collapse supernova without a hydrogen envelope. Nature459:674–677, DOI 10.1038/nature08023, 0901.2074
- van Eerten HJ, MacFadyen AI (2011) Synthetic Off-axis Light Curves for Lowenergy Gamma-Ray Bursts. ApJL733:L37, DOI 10.1088/2041-8205/733/2/ L37, 1102.4571
- van Haarlem MP, Wise MW, Gunst AW, Heald G, McKean JP, Hessels JWT, de Bruyn AG, Nijboer R, Swinbank J, Fallows R, Brentjens M, Nelles A, Beck R, Falcke H (2013) LOFAR: The LOw-Frequency ARray. A&A556:A2, DOI 10.1051/0004-6361/201220873, 1305.3550
- van Paradijs J, Groot PJ, Galama T, Kouveliotou C, Strom RG, Telting J, Rutten RGM, Fishman GJ, Meegan CA, Pettini M, Tanvir N (1997) Transient optical emission from the error box of the  $\gamma$ -ray burst of 28 February 1997. Nature386:686–689, DOI 10.1038/386686a0
- Virgili FJ, Mundell CG, Pal'shin V, Guidorzi C, Margutti R, Melandri A, Harrison R, Kobayashi S, Chornock R, Henden A, Updike AC (2013) GRB 091024A and the Nature of Ultra-long Gamma-Ray Bursts. ApJ778:54, DOI 10.1088/0004-637X/778/1/54, 1310.0313
- Wang B, Han Z (2012) Progenitors of type Ia supernovae. NewAR56:122–141, DOI 10.1016/j.newar.2012.04.001, 1204.1155
- Wheatley PJ, Pollacco DL, Queloz D, Rauer H, Watson CA, West RG, Chazelas B, Louden TM, Walker S, Bannister N, Bento J, Burleigh M, Cabrera J, Eigmüller P (2013) The Next Generation Transit Survey (NGTS). In: European Physical Journal Web of Conferences, European Physical Journal Web of Conferences, vol 47, p 13002, DOI 10.1051/epjconf/20134713002, 1302.6592
- White DJ, Daw EJ, Dhillon VS (2011) A list of galaxies for gravitational wave searches. Classical and Quantum Gravity 28(8):085016, DOI 10.1088/0264-9381/28/8/085016, 1103.0695
- Woosley SE, Langer N, Weaver TA (1993) The evolution of massive stars including mass loss Presupernova models and explosion. ApJ411:823–839, DOI 10.1086/172886
- Wyrzykowski L, Hodgkin S, Blogorodnova N, Koposov S, Burgon R (2012)

- Photometric Science Alerts from Gaia. ArXiv e-print 12105007 1210.5007 Zauderer BA, Berger E, Soderberg AM, Loeb A, Narayan R, Frail DA, Petitpas GR, Brunthaler A, Chornock R, Carpenter JM (2011) Birth of a relativistic outflow in the unusual  $\gamma$ -ray transient Swift J164449.3+573451. Nature476:425–428, DOI 10.1038/nature10366, 1106.3568
- Zhang BB, Zhang B, Murase K, Connaughton V, Briggs MS (2014) How Long does a Burst Burst? ApJ787:66, DOI 10.1088/0004-637X/787/1/66, 1310.2540
- Zwitter T (2003) Observational tests of the GAIA expected harvest on eclipsing binaries. In: Munari U (ed) GAIA Spectroscopy: Science and Technology, Astronomical Society of the Pacific Conference Series, vol 298, p 329, astro-ph/0301213