Published in final edited form as: *Cochrane Database Syst Rev.*; 9: CD006794. doi:10.1002/14651858.CD006794.pub3.

Early amniotomy and early oxytocin for prevention of, or therapy for, delay in first stage spontaneous labour compared with routine care

Shuqin Wei¹, Bi Lan Wo¹, Hui-Ping Qi², Hairong Xu¹, Zhong-Cheng Luo¹, Chantal Roy³, and William D Fraser¹

¹Département d'Obstétrique-Gynécologie, Université de Montréal, Montréal, Canada

²Department of Obstetrics and Gynecology, First Affiliated Hospital, Harbin Medical University, Harbin, China

³Unité de recherche clinique appliquée, CHU Ste-Justine, Montreal, Canada

Abstract

Background—Caesarean section rates are over 20% in many developed countries. The main diagnosis contributing to the high rate in nulliparae is dystocia or prolonged labour. The present review assesses the effects of a policy of early amniotomy with early oxytocin administration for the prevention of, or the therapy for, delay in labour progress.

Objectives—To estimate the effects of early augmentation with amniotomy and oxytocin for prevention of, or therapy for, delay in labour progress on the caesarean birth rate and on indicators of maternal and neonatal morbidity.

Search methods—We searched the Cochrane Pregnancy and Childbirth Group's Trials Register (15 February 2012), MEDLINE (1966 to 15 February 2012), EMBASE (1980 to 15 February 2012), CINAHL (1982 to 15 February 2012), MIDIRS (1985 to February 2012) and contacted authors for data from unpublished trials.

DECLARATIONS OF INTEREST

Copyright © 2012 The Cochrane Collaboration. Published by John Wiley & Sons, Ltd

Contact address: William D Fraser, Département d'Obstétrique-Gynécologie, Université de Montréal, Hôpital Sainte-Justine, Bureau 4986, 3175 Chemin de la côte Sainte-Catherine, Montréal, Province of Quebec, H3T 1C5, Canada. william.fraser@umontreal.ca. Editorial group: Cochrane Pregnancy and Childbirth Group.

Publication status and date: New search for studies and content updated (no change to conclusions), published in Issue 9, 2012. Review content assessed as up-to-date: 13 August 2012.

CONTRIBUTIONS OF AUTHORS

Shuqin Wei: assessed the studies for inclusion; evaluated the study quality; extracted the data; wrote the review; co-ordinated the review; finalized the review in response to the feedback.

Bi Lan Wo: assessed the studies for inclusion; extracted the data;and partially wrote the review.

Hui-Ping Qi: assessed the studies for inclusion; extracted the data; and evaluated the study quality.

Hairong Xu: assessed the studies for inclusion and evaluated the study quality.

Zhong-Cheng Luo: evaluated the study quality, extracted the data and revised the review.

Chantal Roy: collected the relevant publications on this subject and assessed the studies for inclusion.

William D Fraser: conceived the idea for the review; assessed the studies for inclusion; evaluated the study quality; revised the metaanalysis; and is the guarantor for this review.

William D Fraser is the principal investigator of one of the papers in the meta-analysis.

Selection criteria—Randomized and quasi-randomized controlled trials that compared oxytocin and amniotomy with expectant management.

Data collection and analysis—Three review authors extracted data independently. We stratified the analyses into 'Prevention Trials' and 'Therapy Trials' according to the status of the woman at the time of randomization. Participants in the 'Prevention Trials' were unselected women, without slow progress in labour, who were randomized to a policy of early augmentation or to routine care. In 'Treatment Trials' women were eligible if they had an established delay in labour progress.

Main results—For this update, we have included a further two new clinical trials. This updated review includes 14 trials, randomizing a total of 8033 women. The unstratified analysis found early intervention with amniotomy and oxytocin to be associated with a modest reduction in the risk of caesarean section; however, the confidence interval (CI) included the null effect (risk ratio (RR) 0.89; 95% CI 0.79 to 1.01; 14 trials; 8033 women). In prevention trials, early augmentation was associated with a modest reduction in the number of caesarean births (RR 0.87; 95% CI 0.77 to 0.99; 11 trials; 7753). A policy of early amniotomy and early oxytocin was associated with a shortened duration of labour (average mean difference (MD) -1.28 hours; 95% CI -1.97 to -0.59; eight trials; 4816 women). Sensitivity analyses excluding four trials with a full package of active management did not substantially affect the point estimate for risk of caesarean section (RR 0.87; 95% CI 0.73 to 1.05; 10 trials; 5165 women). We found no other significant effects for the other indicators of maternal or neonatal morbidity.

Authors' conclusions—In prevention trials, early intervention with amniotomy and oxytocin appears to be associated with a modest reduction in the rate of caesarean section over standard care.

Medical Subject Headings (MeSH)

*Labor Stage, First; Amnion [*surgery]; Cesarean Section [utilization]; Obstetric Labor Complications [prevention & control; *therapy]; Oxytocics [*administration & dosage]; Oxytocin [*administration & dosage]; Randomized Controlled Trials as Topic; Time Factors

MeSH check words

Female; Humans; Pregnancy

BACKGROUND

Caesarean section rates are over 20% in many developed countries (Betran 2007) and have increased nearly four-fold relative to the 5% rate observed in the early 1970s (NCCWCH 2004). The main diagnosis contributing to this increase is dystocia or prolonged labour (Anderson 1989; Liu 2004). Factors such as increasing maternal age appear to have contributed to the increase in the incidence of dystocia (Treacy 2006).

The 'active management' of labour is a clinical protocol that was designed to facilitate the organization of obstetric care in a busy labour ward. The active management of labour has been proposed as an alternative approach to the problem of dystocia, as well as a strategy to

reduce the high rate of caesarean sections (O'Driscoll 1984). Active management includes: selective admission to the labour ward; selective use of electronic fetal monitoring; early intervention with amniotomy and oxytocin for delay in labour progress; routine use of a simplified 1 cm/hour partogram to guide clinical decision making; and continuous professional support. Classically, the protocol has included restricted use of epidural analgesia. To date, there is no consensus with respect to the timing of amniotomy and oxytocin administration in the presence of a delay in labour.

Description of the condition

Dystocia is a term used for delay of labour progress and usually refers to abnormally slow cervical dilatation. O'Driscoll proposed a partogram that includes, as a diagnostic criterion, a 1 cm/hour line originating at admission (O'Driscoll 1984). In contrast, Philpott suggested that the intervention threshold for dystocia should be based on an action line which is parallel to that proposed by O'Driscoll, but four hours to the right (Philpott 1982). Peisner noted that a high proportion of nulliparous women enter active phase dilatation only after 4 cm (Peisner 1986). This would argue against early intervention prior to 4 cm dilatation. The World Health Organization has proposed a modified partogram that recommends that active phase be diagnosed only at 4 cm or more (WHO 2000).

Description of the intervention

Active management is a protocol that includes strict criteria for the diagnosis of labour, early amniotomy, prompt oxytocin with high-dose oxytocin in the event of inefficient uterine action, and continuous professional support during labour. A policy of combining early amniotomy with early oxytocin administration, which are applied sequentially in the active management of labour, are the key medical components of this approach to care. Several trials which have been labelled by the author as a trial of active management have only contrasted the used of early oxytocin and early amniotomy relative to routine care. Other studies of early amniotomy and early oxytocin, not labelled as active management trials, have been conducted. This review assessed the effects of early amniotomy and early oxytocin versus a more conservative form of management in the context of care.

How the intervention might work

Active management is based on the hypothesis that the most frequent cause of dystocia is inadequate uterine action: true cephalopelvic disproportion is assumed to be an infrequent cause of dystocia (O'Driscoll 1970). Amniotomy and oxytocin are performed with the purpose of increasing the frequency and intensity of contractions. Both the administration of oxytocin and amniotomy have been demonstrated to increase the frequency and intensity of uterine contractions (Blanks 2003). As dystocia is primarily a problem of women who are in their first labour, active management focuses on nulliparous women. Clearly, the active management protocol proposes a low threshold for intervention for delay in labour progress. Early intervention is not without its risks. Uterine hyperstimulation and fetal heart rate abnormalities may result from oxytocin and amniotomy. The frequency of such complications needs to be better quantified.

Why it is important to do this review

Early amniotomy and oxytocin influence the overall organization of intrapartum obstetric care; therefore, this review is relevant to clinicians, consumers, and policy makers. For clinicians and consumers, the key issues are the effect of early augmentation in labour on indicators of morbidity and satisfaction with care. For policy makers, the key issues are the impact on the organization of care, including the appropriate settings and technical support required for routine obstetric care and their costs.

OBJECTIVES

- 1. To estimate the effects, among unselected women, of a policy of early augmentation with amniotomy and oxytocin (prevention) on the caesarean birth rate and on indicators of maternal and neonatal morbidity.
- 2. To evaluate the effects, among women with established delay in labour progress, of early augmentation with amniotomy plus oxytocin (therapy) on the caesarean birth rate and on indicators of maternal and neonatal morbidity.

METHODS

Criteria for considering studies for this review

Types of studies—Randomized or quasi-randomized studies.

Types of participants—Pregnant women in spontaneous labour.

Types of participants are divided into two separate groups:

- 1. unselected pregnant women in spontaneous labour;
- 2. pregnant women in spontaneous labour where there is delay in the first stage.

Types of interventions—Early augmentation with amniotomy and oxytocin versus a more conservative form of management in the context of care. Trials where patients in both groups underwent amniotomy were excluded from this review.

Types of outcome measures

Primary outcomes: Caesarean section rate.

Secondary outcomes

Maternal: Related to delivery method and labour duration

- 1. Spontaneous vaginal delivery
- 2. Instrumental vaginal delivery (forceps or vacuum, or both)
- 3. Length of first stage of labour
- 4. Duration of labour (duration in hours from admission in labour)
- 5. Satisfied with labour experience

Related to pain

1. Use of epidural analgesia

Potential adverse effects

- 1. Hyperstimulation of labour
- 2. Postpartum haemorrhage (greater than 500 mL)
- 3. Maternal blood transfusion
- 4. Postpartum fever or infection

Fetal/infant

- 1. Apgar score less than seven at five minutes
- 2. Acidosis as defined abnormal arterial cord pH (pH less than 7.10 or 7.20)
- 3. Suboptimal or abnormal fetal heart tracing
- 4. Fetal distress
- 5. Admission to special care nursery
- 6. Seizure/neurological abnormalities
- 7. Jaundice or hyperbilirubinaemia

Some outcomes proposed in the protocol were not included in the review because there were no data available in the included trials. Future updates of this review will include these outcomes if data become available. These outcomes are:

- 1. women's use of non-epidural analgesia;
- 2. level of pain;
- 3. perineal trauma;
- 4. antepartum haemorrhage;
- 5. serious maternal morbidity or death;
- 6. maternal health service utilization (cost);
- 7. infant health service utilization (cost).

Future clinical trials are needed for these effects.

Search methods for identification of studies

Electronic searches—We searched the Cochrane Pregnancy and Childbirth Group's Trials Register by contacting the Trials Search Co-ordinator (15 February 2012).

The Cochrane Pregnancy and Childbirth Group's Trials Register is maintained by the Trials Search Co-ordinator and contains trials identified from:

- monthly searches of the Cochrane Central Register of Controlled Trials (CENTRAL);
- 2. weekly searches of MEDLINE;
- 3. weekly searches of EMBASE;
- 4. handsearches of 30 journals and the proceedings of major conferences;
- 5. weekly current awareness alerts for a further 44 journals plus monthly BioMed Central email alerts.

Details of the search strategies for CENTRAL, MEDLINE and EMBASE, the list of handsearched journals and conference proceedings, and the list of journals reviewed via the current awareness service can be found in the 'Specialized Register' section within the editorial information about the Cochrane Pregnancy and Childbirth Group.

Trials identified through the searching activities described above are each assigned to a review topic (or topics). The Trials Search Co-ordinator searches the register for each review using the topic list rather than keywords.

In addition, we searched MEDLINE (1966 to 15 February 2012), EMBASE (1980 to 15 February 2012), CINAHL (1982 to 15 February 2012) and MIDIRS (1985 to February 2012) (Appendix 1).

Searching other resources—We obtained data from any unpublished trials through direct communication with the authors.

We did not apply any language restrictions.

Data collection and analysis

For the methods used when assessing the trials identified in the previous version of this review, *see* Appendix 2.

For this update we used the following methods when assessing the reports identified by the updated search.

Selection of studies—Three review authors (SQ Wei, BL Wo and HP Qi) independently assessed for inclusion all the potential studies identified as a result of the search strategy. We excluded studies where women in both treatment groups underwent amniotomy. We resolved any disagreement through discussion or consulted a third author (WD Fraser).

Data extraction and management—We designed a form to extract data. For eligible studies, at least two review authors (SQW, BL Wo or HPQ) extracted the data independently. We resolved discrepancies through discussion or consulted a third author (WD Fraser). We entered data into Review Manager software (RevMan 2011) and checked them for accuracy. When information regarding any of the above was unclear, we attempted to contact authors of the original reports to provide further details.

Assessment of risk of bias in included studies—Three review authors (SQ Wei, HP Qi and HR Xu) independently assessed risk of bias for each study using the criteria outlined in the *Cochrane Handbook for Systematic Reviews of Interventions* (Higgins 2011). We resolved any disagreement by discussion or by involving a fourth author (WD Fraser).

(1) Random sequence generation (checking for possible selection bias): We have described for each included study the method used to generate the allocation sequence in sufficient detail to allow an assessment of whether it should produce comparable groups.

We assessed the method as:

- low risk of bias (any truly random process, e.g. random number table; computer random number generator);
- high risk of bias (any non-random process, e.g. odd or even date of birth; hospital or clinic record number);
- unclear risk of bias.

(2) Allocation concealment (checking for possible selection bias): We described for each included study the method used to conceal allocation to interventions prior to assignment and assessed whether intervention allocation could have been foreseen in advance of, or during recruitment, or changed after assignment. We assessed the methods as:

- low risk of bias (e.g. telephone or central randomization; consecutively numbered sealed opaque envelopes);
- high risk of bias (open random allocation; unsealed or non-opaque envelopes, alternation; date of birth);
- unclear risk of bias.

(3.1) Blinding of participants and personnel (checking for possible performance bias):

We described for each included study the methods used, if any, to blind study participants and personnel from knowledge of which intervention a participant received. We considered that studies were at low risk of bias if they were blinded, or if we judged that the lack of blinding would be unlikely to affect results. We assessed blinding separately for different outcomes or classes of outcomes.

We assessed the methods as:

- low, high or unclear risk of bias for participants;
- low, high or unclear risk of bias for personnel.

(3.2) Blinding of outcome assessment (checking for possible detection bias): We

described for each included study the methods used, if any, to blind outcome assessors from knowledge of which intervention a participant received. We assessed blinding separately for different outcomes or classes of outcomes.

We assessed methods used to blind outcome assessment as:

low, high or unclear risk of bias.

(4) Incomplete outcome data (checking for possible attrition bias due to the amount, nature and handling of incomplete outcome data): We described for each included study, and for each outcome or class of outcomes, the completeness of data including attrition and exclusions from the analysis. We stated whether attrition and exclusions were reported and the numbers included in the analysis at each stage (compared with the total randomized participants), reasons for attrition or exclusion where reported, and whether missing data were balanced across groups or were related to outcomes. Where sufficient information was reported, or can be supplied by the trial authors, we re-included missing data in the analyses which we have undertaken.

We assessed methods as:

- low risk of bias (e.g. where there was no missing data or low levels of missing data, and where reasons for missing data were balanced across groups);
- high risk of bias (e.g. where there were high levels of missing data or where attrition was not balanced across groups);
- unclear risk of bias.(e.g. where there was insufficient reporting of attrition or exclusions to permit a judgement to be made).

(For outcomes measured in labour, we would expect low levels of missing data to be no more than 10%.)

(5) Selective reporting (checking for reporting bias): We have described for each included study how we investigated the possibility of selective outcome reporting bias and what we found.

We assessed the methods as:

- low risk of bias (where it was clear that all of the study's pre-specified outcomes and all expected outcomes of interest to the review have been reported);
- high risk of bias (where not all the study's pre-specified outcomes have been reported; one or more reported primary outcomes were not pre-specified; outcomes of interest were reported incompletely and so could not be used; study failed to include results of a key outcome that would have been expected to have been reported);
- unclear risk of bias.

(6) Other bias (checking for bias due to problems not covered by (1) to (5) above): We have described for each included study any important concerns we had about other possible sources of bias. For example, where there was a potential source of bias related to the specific study design, where the protocol changed part-way through, where there was extreme baseline imbalance, or where the study had been claimed to be fraudulent.

We assessed whether each study was free of other problems that could put it at risk of bias:

- low risk of other bias;
- high risk of other bias;
- unclear whether there is risk of other bias.

(7) Overall risk of bias: We made explicit judgements about risk of bias for important outcomes both within and across studies. With reference to (1) to (6) above, we assessed the likely magnitude and direction of the bias and whether we considered it was likely to impact on findings. We set out assessments of bias for included studies in the 'Risk of bias' tables. We explored the impact of the level of bias through undertaking sensitivity analyses.

Measures of treatment effect

Dichotomous data: For dichotomous data, we presented results as summary risk ratio with 95% confidence intervals.

<u>Continuous data:</u> For continuous data, we used the mean difference if outcomes were measured in the same way between trials. We planned to use the standardized mean difference to combine trials that measured the same outcome, but used different methods.

Unit of analysis issues

<u>Cluster-randomized trials:</u> We did not identify any cluster-randomized trials on this topic.

Other unit of analysis issues: We excluded cross-over trials.

Dealing with missing data—For included studies, we noted levels of attrition.

We analyzed data on all participants with available data in the group to which they were allocated, regardless of whether or not they received the allocated intervention, on an intention-to-treat basis.

Assessment of heterogeneity—We applied tests of heterogeneity between trials, if appropriate, using T^2 , I^2 and Chi² statistics. We regarded heterogeneity as substantial if the I^2 was greater than 30% and either T^2 was greater than zero, or there was a low P value (less than 0.10) in the Chi² test for heterogeneity. If this was the case, then a random-effects meta-analysis was used as an overall summary.

Assessment of reporting biases—Where we suspected reporting bias or where missing data were thought to introduce serious bias, this has been reported.

Data synthesis—We carried out statistical analysis using the Review Manager software (RevMan 2011). We used fixed-effect inverse variance meta-analysis for combining data where trials were examining the same intervention, and the trials' populations and methods were judged sufficiently similar. Where we suspected clinical or methodological heterogeneity between studies sufficient to suggest that treatment effects may differ between trials, we used random-effects meta-analysis.

If substantial heterogeneity was identified in a fixed effect meta-analysis, the analysis was repeated using a random-effects method.

If we used random-effects analyses, the results were presented as the average treatment effect with 95% confidence intervals, and the estimates of T^2 and I^2 .

Subgroup analysis and investigation of heterogeneity—We conducted the following subgroup analyses.

- 1. 'Prevention Trials', which were defined as trials that included unselected women in early spontaneous labour who were allocated to either early amniotomy and oxytocin in the case of delay in progress, or to usual care.
- 2. 'Therapy Trials', which were defined as trials that only included women with an established delay in labour progress. In these trials, women had been allocated to either early amniotomy and oxytocin, or to routine care.

We conducted subgroup analyses on all outcomes.

We planned to assess differences between subgroups by interaction tests available in RevMan 2011.

Sensitivity analysis—We carried out a sensitivity analysis to explore the effects of a policy of early amniotomy and oxytocin alone, without the full package of co-interventions that are usually considered as constituting active management: continuous professional care, selective admission at the labour ward. Four such studies of active management (Frigoletto 1995; Rogers 1997; Snehlata 2011; Tabowei 2003) were excluded in the sensitivity analysis in order to assess the combined effect of early amniotomy and oxytocin on the primary outcome.

RESULTS

Description of studies

See: Characteristics of included studies; Characteristics of excluded studies.

Results of the search—We identified 23 studies. Nine were excluded.

Included studies—Fourteen trials including 8033 women in labour were analyzed. The characteristics of the women at the time of admission to the studies are shown in Table 1. Twelve randomized control trials (Blanch 1998; Bréart 1992; Cammu 1996; Cluett 2004; Frigoletto 1995; Lopez-Zeno 1992; Nachum 2010; Rogers 1997; Sadler 2000; Snehlata 2011; Somprasit 2005; Tabowei 2003) and two quasi-randomized trials (Cohen 1987; Serman 1995) were included in this review, *see* Characteristics of included studies. In one study (Frigoletto 1995), randomization was performed at the beginning of the third trimester and approximately one-third of the women were excluded from the analysis after randomization as they became ineligible for the intervention. Only caesarean section (CS) was reported by intention-to-treat. This study was only included for the CS outcome. Eleven trials the enrolled women who were in normal spontaneous labour at randomization,

allocating them either to early amniotomy and oxytocin if slow progress in labour ensued or to expectant management. These studies were termed 'prevention studies' (Bréart 1992; Cammu 1996; Cohen 1987; Frigoletto 1995; Lopez-Zeno 1992; Rogers 1997; Sadler 2000; Serman 1995; Snehlata 2011; Somprasit 2005; Tabowei 2003). Three trials (Blanch 1998; Cluett 2004; Nachum 2010) which included only women with an established abnormality in the progress of labour were grouped as 'therapy' trials. Twelve trials were conducted in nulliparous women (Bréart 1992; Cammu 1996; Cluett 2004; Cohen 1987; Frigoletto 1995; Lopez-Zeno 1992; Rogers 1997; Sadler 2000; Serman 1995; Snehlata 2011; Somprasit 2005; Tabowei 2003). Two trials were conducted in a mixed population of nulliparous and multiparous women (Blanch 1998; Nachum 2010). No studies were conducted solely in multiparous women. There were four trials of active management of labour (Frigoletto 1995; Rogers 1997; Snehlata 2011; Tabowei 2003) which, in the experimental intervention, included strict criteria for the diagnosis of labour, early amniotomy, prompt oxytocin with high-dose oxytocin in the event of inefficient uterine action and continuous professional support.

In all studies, the more interventionist policy consisted of early amniotomy if membranes were intact and early oxytocin infusion. Oxytocin was used in women in the control group if a more marked delay in labour progress ensued. The severity of delay which justified oxytocin augmentation in the control group varied from usual care to an eight-hour period of expectant management following randomization. Care of the amniotic membranes for women in control groups also varied across trials. There was either an attempt to avoid amniotomy in control group women (Bréart 1992; Cammu 1996; Lopez-Zeno 1992; Nachum 2010; Rogers 1997; Sadler 2000; Serman 1995) or membranes were managed according to usual care 'no attempt to modify care from what is usually given on the service' (Cluett 2004; Cohen 1987; Frigoletto 1995; Snehlata 2011; Somprasit 2005; Tabowei 2003). Studies varied in the degree of contrast achieved between groups with respect to the proportion undergoing the interventions (see Characteristics of included studies for details). In some trials, the proportion of women receiving oxytocin was similar in the two groups (Bréart 1992; Lopez-Zeno 1992; Rogers 1997; Serman 1995). However, in these studies, the groups contrasted in respect of the time between randomization and the initiation of oxytocin.

Excluded studies—The characteristics of the excluded studies are outlined in the Characteristics of excluded studies table. In the study by Rouse (Rouse 1994), study groups differed only with respect to the use of amniotomy. The trial by Cardozo 1990 was excluded as the groups differed only in the use of oxytocin. In Hogston 1993, the method of allocation depended on the labour ward policies of the woman's treating physician. One study (Ruiz Ortiz 1991), was a non-randomized trial. There was no control group in two other studies (Cummiskey 1989; Xenakis 1995). Two trials were for induction labour, not augmentation (Gagnon-Gervais 2011; Selo-Ojeme 2009). Finally, in one study (Verkuyl 1986), there was no information on the inclusion or exclusion characteristics of the women.

Risk of bias in included studies

See Figure 1 and Figure 2, for summaries of all 'Risk of bias' assessments.

We independently considered 14 trials for randomization method and attrition bias. Amniotomy is virtually impossible to mask, and oxytocin was not blinded in the trials. In one trial (Snehlata 2011), there is only abstract information available, we could not evaluate the risk of bias for allocation, outcome data, reporting and other potential sources of bias.

Allocation—In the majority of studies randomization was described as being performed using either a random number table or a computer-generated random number schedule (Blanch 1998; Bréart 1992; Cluett 2004; Frigoletto 1995; Lopez-Zeno 1992; Nachum 2010; Rogers 1997; Sadler 2000; Somprasit 2005; Tabowei 2003). In two studies the method of randomization was not reported (Cammu 1996; Snehlata 2011). In one study alternation was used (Cohen 1987) and in another study randomization was based on the last digit of the medical notes (Serman 1995). Randomization was concealed in 11 out of the 14 studies contributing data to the meta-analysis (Blanch 1998; Bréart 1992; Cammu 1996; Cluett 2004; Frigoletto 1995; Lopez-Zeno 1992; Nachum 2010; Rogers 1997; Sadler 2000; Somprasit 2005; Tabowei 2003). In one study (Serman 1995), the method of allocation was based on the woman's medical file number (odd or even numbers). In another study (Cohen 1987), women were allocated by alternate assignment. Allocation concealment, when performed, was achieved by telephone in one trial (Frigoletto 1995), and by sealed envelopes in the remaining studies.

Blinding—Amniotomy is virtually impossible to mask, and oxytocin was not blinded in the trials. Therefore, in all the studies, the participants and clinicians were not blinded to the treatment, the risks of bias were high.

Incomplete outcome data—Most studies were at low risk of bias. In the Frigoletto 1995 trial, one-third of the women became ineligible for the study between randomization and the onset of labour because they developed medical complications or their labour was induced with oxytocin. In one trial (Sadler 2000), the overall response rate to the maternal satisfaction questionnaire was 72% (28% attrition).

Selective reporting—Most studies reported the main outcomes. In the Frigoletto 1995 trial, one-third of the women became ineligible for the study between randomization and the onset of labour, since post-randomization attrition is likely to introduce bias, we only included the CS data from this study as it was the only outcome that was reported in an intention-to-treat analysis. In one trial (Snehlata 2011), there is only abstract information available; only CS and duration of labour were available.

Other potential sources of bias—In one study (Blanch 1998), the data on the number of women eligible for the trial were not available. The trial was stopped early with only half of the women recruited due to slow recruitment rate. In the Frigoletto 1995 trial, the protocol was changed during the study.

Effects of interventions

There was evidence of statistical heterogeneity for the following outcomes: the length of the first stage of labour ($I^2 = 79\%$), Analysis 1.4; the overall duration of labour ($I^2 = 94\%$),

Analysis 1.5; and use of epidural analgesia in the therapy ($I^2 = 52\%$), Analysis 1.6; test for subgroup differences in postpartum haemorrhage($I^2 = 49\%$), Analysis 1.8; maternal blood transfusion ($I^2 = 49\%$), Analysis 1.9. For the sensitivity analyses, length of first stage of labour ($I^2 = 75\%$), Analysis 2.4; duration of labour ($I^2 = 86\%$), Analysis 2.5; use of epidural analgesia in the therapy ($I^2 = 52\%$), Analysis 2.6; postpartum haemorrhage ($I^2 = 47\%$), Analysis 2.7; maternal blood transfusion ($I^2 = 49\%$), Analysis 2.8; postpartum fever or infection ($I^2 = 32\%$), Analysis 2.9; admission to special care nursery ($I^2 = 39\%$), Analysis 2.14.

Primary outcome—In the unstratified analysis, the point estimate for CS suggested a modest reduction with early amniotomy and oxytocin although the confidence interval (CI) included null effect (average risk ratio (RR) 0.89; 95% CI 0.79 to 1.01), Analysis 1.1. In the stratified analysis, for prevention trials early augmentation was associated with a modest reduction in the CS rate (average RR 0.87; 95% CI 0.77 to 0.99), Analysis 1.1.1. The difference in caesarean risk was 0.02. The number of women needed to treat (NNT) to prevent one CS was approximately 65. This conclusion is based on 11 randomized controlled trials involving 7653 women. In contrast, there was no statistical evidence of such an effect in therapy trials (average RR 1.47; 95% CI 0.73 to 2.96), Analysis 1.1.2. However, the number of therapy trials was small (three trials involving 280 women). An interaction test (Breslow -Day test) between prevention and therapy groups for CS, showed a Chi² value was 2.08, P = 0.15. Thus, there was no statistical evidence of an interaction between treatment effect and trial type (prevention versus therapy); however, the statistical power of this test was low. In a sensitivity analysis, we excluded the four prevention trials where the experimental intervention consisted of the full active management pack-age. Results revealed that the effect estimate was not modified by excluding these four trials (unstratified analysis: average RR 0.87; 95% CI 0.73 to 1.05; prevention trials: average RR 0.84; 95% CI 0.70 to 1.01), Analysis 2.1.

Secondary outcomes—The length of first stage of labour was shortened in the early amniotomy and oxytocin group compared with the expectant management group (average mean difference (MD) -1.57 hours; 95% CI -2.14 to -1.01; random effects, $T^2 = 0.32$, $I^2 = 79\%$), Analysis 1.4. In the stratified analysis, the effect of the study group on the duration of the first stage of labour was most marked in the prevention trials (average MD -1.57 hours; 95% CI -2.15 to -1.00; random effects, $T^2 = 0.26$, $I^2 = 82\%$), Analysis 1.4 1. There was also statistical evidence of such an effect in the therapy trials (average MD -1.58 hours; 95% CI -4.27 to 1.10; random effects, $T^2 = 3.21$, $I^2 = 85\%$), Analysis 1.4.2.

Eight trials reported duration of labour (admission to delivery interval) (mean±standard deviation). Overall, early amniotomy and oxytocin was associated with a reduction in the duration of labour (average MD -1.28 hours; 95% CI –1.97 to –0.59; random effects, $T^2 = 0.83$, $I^2 = 94\%$), Analysis 1.5. However, there was significant heterogeneity across the studies, even when using standardized mean difference instead of mean difference ($I^2 = 94\%$).

As for other maternal outcomes such as spontaneous delivery (RR 1.01; 95% CI 0.97 to 1.05), Analysis 1.2, instrumental vaginal delivery (RR 1.01; 95% CI 0.92 to 1.12), Analysis

1.3 and use of epidural analgesia (average RR 1.05; 95% CI 0.99 to 1.11), Analysis 1.6, there was no evidence of an effect on early amniotomy and oxytocin. Three trials (Bréart 1992; Cammu 1996; Lopez-Zeno 1992) reported on the frequency of requirement for maternal blood transfusion. A trend towards an increase in transfusion was noted (average RR 1.84; 95% CI 0.32 to 10.84), Analysis 1.9, in association with early intervention. This effect was mainly due to one study (Bréart 1992). There was no evidence of an effect of early intervention on a range of adverse maternal outcome indicators including hyperstimulation of labour, postpartum haemorrhage (greater than 500 ml), maternal blood transfusion, or postpartum fever or infection.

The relative risk for a number of indicators of fetal/infant morbidity and mortality (Apgar less than seven at five minutes; abnormal arterial blood cord pH (pH less than 7.10 or 7.20); suboptimal or abnormal fetal heart tracing; fetal distress; admission to special care nursery; seizure/neurological abnormalities; or jaundice or hyperbilirubinaemia) showed no evidence of differences between early amniotomy and oxytocin groups and control groups, Analysis 1.11; Analysis 1.12; Analysis 1.13; Analysis 1.14; Analysis 1.15; Analysis 1.16; Analysis 1.17.

Three studies assessed the effects of the policy of early amniotomy and oxytocin on subjective indicators. Three trials (Bréart 1992; Cluett 2004; Sadler 2000) asked women about their overall satisfaction with the care they received. In one study (Bréart 1992), a majority of mothers rated their experience of delivery as satisfactory or unsatisfactory, with similar levels of satisfaction reported in both groups (RR 1.01; 95% CI 0.99 to 1.04). In another trial (Cluett 2004), the proportion of women that indicated that they were satisfied with their labour experience was similar in two groups (RR 1.02; 95% CI 0.75 to 1.39). In the trial (Sadler 2000), the proportion of women reporting that they were very satisfied was also similar in the two groups (RR 1.04; 95% CI 0.94 to 1.15). However, there was a higher proportion of non-responders in the control group. When results were summarized across trials, there was no difference between groups in the proportion who indicated that they were satisfied with their labour experience (RR 1.02; 95% CI 0.99 to 1.04), Analysis 1.18.

In the sensitivity analyses, we excluded the four prevention trials where the experimental intervention consisted of the full active management package. Results revealed that the effects estimate of the secondary outcomes were not modified, Analysis 2.2 to Analysis 2.6; Analysis 2.7 to Analysis 2.17.

DISCUSSION

The main finding of this systematic review suggests that a policy of early intervention with amniotomy and oxytocin, when applied in the context of a prevention strategy for women in normal spontaneous labour with mild delays in progress, may result in a clinically modest reduction in the rate of caesarean section. A labour shortening effect was observed consistently across trials. In prevention trials, there was estimated 70-minute reduction in the duration of labour. While labour shortening could be viewed as a desirable effect, little information is available concerning women's views on this effect. More information is

required about women's perceptions of early intervention, and the effects of early intervention on pain during labour.

A major shortcoming of several of these studies was their difficulty in obtaining a contrast between treatment groups in the interventions provided. Obstetricians who have strong beliefs about the efficacy of routine methods of care may have difficulty in attaining the equipoise that is required to achieve the desired degree of contrast in the interventions administered (Klein 1995). With respect to outcomes, when a policy designed to reduce caesarean rates is implemented for women in the experimental arm of a trial, it is likely to impact on care providers attitudes concerning the use of caesarean in the control arm. Cluster-randomized designs, where centres are allocated either to the implementation of a new policy or to usual care, could provide a partial solution to these problems. This design would permit researchers to undertake efforts to optimise compliance while minimising contamination.

Active management of labour protocol (O'Driscoll 1970) consists of an accurate diagnosis of labour, early amniotomy, frequent vaginal examinations, high dose oxytocin augmentation for slow labour progress (cervical dilatation less than 1 cm/hour), and continuous professional social support. Early amniotomy and oxytocin are two key components of active management. This meta-analysis included four trials where the experimental intervention consisted of the full package of active management of labour (Frigoletto 1995; Rogers 1997; Snehlata 2011; Tabowei 2003).

Concerning other indicators of maternal and neonatal morbidity, we found no evidence of an effect.

We wanted to assess whether the observed effect on caesarean section would be altered when we excluded studies of the active management of labour that included the full package of components making up this intervention. To this end, we conducted a sensitivity analysis by excluding four such trials. The direction and the magnitude of the effect of the point estimates were similar, irrespective of whether these three trials were included or not.

Over the past several years, a number of randomized clinical trials have assessed the effectiveness of the components of active management, either alone or in combination. A Cochrane review assessing the effects of early amniotomy as an isolated intervention has been published (Smyth 2007). It found that amniotomy was associated with an increased risk of delivery by caesarean section compared with women in the control group, although the difference was not statistically significant. Few randomized studies have been designed to assess oxytocin as an isolated intervention (Bidgood 1987; Hinshaw 2008). We are unaware of any systematic review assessing this specific component of active management. Other aspects of active management have also been studied separately: continuous support in labour has been found to be associated with a small but statistically significant reduction in caesarean risk (Hodnett 2011). A recent Cochrane review examines the effect of active management (as a package of care) on the rate of caesarean (Brown 2008). It found that active management is associated with modest reductions in the caesarean section rate. Our review, which assessed early augmentation with amniotomy and oxytocin for women in

spontaneous labour, showed that early amniotomy and oxytocin applied in the context of a prevention strategy for women in normal spontaneous labour or with mild delays in progress, may result in a clinically modest reduction in the rate of caesarean section. It is of interest that when early amniotomy is performed alone, it seems to increase the risk of caesarean. When combined with oxytocin, it appears to have a protective effect. There is a need for better information about the effect of oxytocin alone.

In 1998, we published a systematic review of the effects of early augmentation of labour in nulliparous women (Fraser 1998). The direction and magnitude of the observed effect was similar to that in the current review: a small reduction in the risk of caesarean section was observed, but the 95% confidence interval included the null effect. The current review adds several new studies which results in narrower confidence intervals and a change in the conclusion of the meta-analysis. In the stratified analysis, for prevention trials, early augmentation was associated with a modest reduction in the caesarean section rate with the 95% confidence interval excluding the null effect. We believe that the stratified results can be considered separately from the overall results, in that we planned *a priori* to test our hypothesis in both the prevention and treatment strata. Furthermore, the context of care is somewhat different between prevention and treatment trials.

A limitation of this review is the lack of documentation from most trials relating to other aspects of care during childbirth, such as continuous professional support, mobility and positions during labour. It was difficult to determine how these co-interventions interact with the medical components of active management (early amniotomy and oxytocin) and their impact on clinical outcomes. Also, the degree of delay, that justified the use of oxytocin, varied across trials. Additionally, the criteria of 'treatment failure' (duration of cervical arrest following oxytocin treatment which justifies a caesarean section) were not standardized. It is highly plausible that standard diagnostic for 'treatment failure' could contribute to reducing the caesarean section rate.

In summary, data from the meta-analysis indicate that a policy of early routine augmentation for mild delay in labour progress results in a modest reduction of caesarean section rate. The severity of delay which is sufficient to justify intervention remains to be defined.

AUTHORS ' CONCLUSIONS

Implications for practice

These data suggest that early labour augmentation, when used in a context similar to that seen in prevention trials, results in a modest reduction in caesarean section rate in nulliparous women. These interventions are the main medical interventions included in the active management of labour: a complex protocol that traditionally included, in addition to amniotomy and oxytocin, the prospective diagnosis of labour, continuous professional social support, limited use of epidural anaesthesia, maternal ambulation in early labour, and the selective use of electronic fetal monitoring. The approach to these co-interventions are likely to impact on the overall effects of such a program. Centres that opt to implement a policy of early labour augmentation should carefully consider their policies concerning these other aspects of labour management. Given widespread concerns regarding increasing caesarean

section rates, women should be informed of the possible benefits of early intervention by amniotomy and oxytocin to reduce caesarean section, and of the apparent relative safety of the procedure.

Implications for research

Further studies are required to assess the risks and benefits of active management. Standardization of diagnostic criteria regarding the degree of delay following treatment that is sufficient to justify a caesarean section needs further consideration. A period of two hours of observation after oxytocin, as reported in the Lopez-Zeno study (Lopez-Zeno 1992) may not be sufficient to judge treatment response, particularly in the low-dose oxytocin group. Limited information is available on the mothers' views of the two approaches to treatment.

Subsequent studies should focus on the effects of early labour augmentation versus expectant management among two specific contexts of increased caesarean rate: (1) where risk status is based on an established delay in labour progress, or on other characteristics which place the women at an increased risk (cervical status at admission) (Turcot 1997); (2) where risk status is based on the practice patterns of the care providers. We suggest that a cluster-randomization design may be the best methodology to assess the benefits of early augmentation in the latter context of increased risk.

In most adequately resourced centres, oxytocin augmentation is accompanied by continuous electronic fetal monitoring. One study (Tabowei 2003), conducted in Nigeria, did not report on the approach to fetal monitoring that was used. The results of this review cannot be generalized to settings where electronic fetal monitoring is not available.

It would be important to undertake an economic analysis in order to compare costs between active management of labour versus standard treatment. Early oxytocin use without rupture of membranes should be the subject of another Cochrane review. An additional key issue is the recommendation to avoid early artifical rupture of the membranes among patients who are HIV positive in order to prevent viral transmission. This is especially important in developing countries where a high proportion of women are HIV positive.

Acknowledgments

During the study, Dr Fraser was supported by a Canada Research Chair in Perinatal Epidemiology, from the Canadian Institutes of Health Research (CIHR). Drs Shuqin Wei and Hairong Xu are supported by a Scholarship from the CIHR Strategic Training Initiative in Research in Reproductive Health Sciences (STIRRHS). Dr Luo is supported by a Junior Scholar award from the Quebec Foundation of Health Research (FRSQ).

SOURCES OF SUPPORT

Internal sources

• University of Montreal, Canada.

External sources

- Canadian Institutes of Health Research (CIHR), Canada.
 - Dr Fraser is supported by a Canada Research Chair in Perinatal Epidemiology, from the CIHR.
- CIHR Strategic Training Initiative in Research in Reproductive Health Sciences (STIRRHS), Canada.

Drs Shuqin Wei and Hairong Xu are supported by a Scholarship from the CIHR Strategic Training Initiative in Research in Reproductive Health Sciences (STIRRHS).

Quebec Foundation of Health Research (FRSQ), Canada.

Dr Luo is supported by a Junior Scholar award.

CHARACTERISTICS OF STUDIES

Characteristics of included studies [ordered by study ID]

Blanch 1998

Methods	RCT.	
Participants	40 women making slow progress in active phase of spontaneous labour with intact membranes ($r = 21$ in the amniotomy and oxytocin group, $n = 19$ in the control group) Inclusion criteria: cephalic presentation; gestation 37 or more weeks; full cervical effacement; cervical dilation 3 cm or more; regular uterine contractions at least every 5 minutes, lasting at least 20 seconds; no known contraindication to oxytocin; no evidence of fetal distress	
Interventions	Intervention group: amniotomy and oxytocin, oxytocin infusion was commenced immediately after amniotomy. The oxytocin infusion rate was doubled every 30 minutes, starting with 2 mU/ minute; continuous electronic fetal monitoring was mandatory in this group Control group: expectant management, intermittent auscultation was permitted	
Outcomes	Instrumental delivery; CS; cord pH	H; Apgar score; satisfaction score
Notes	Therapy trial. Mix of primiparous	and multiparous women.
Risk of bias		
Bias	Authors' judgement	Support for judgement
Random sequence generation (selection bias)	Low risk	Random number table.
Allocation concealment (selection bias)	Low risk	Sealed opaque envelopes.
Blinding of participants and personnel (performance bias) All outcomes	High risk	The participants were not blinded to the treatment.
Blinding of outcome assessment (detection bias) All outcomes	High risk	The clinicians were not blinded to the treatment.
Incomplete outcome data (attrition bias) All outcomes	Low risk	There were some missing data for the outcome of cord pH (10%)
Selective reporting (reporting bias)	Low risk	Main outcomes of interest to the review have been reported.
Other bias	High risk	The data on the number of women eligible for the trial were not available. The trial was stopped early with only half of the women recruited due to slow recruitment rate

Bréart 1992

Methods	RCT.	
Participants	1968 women (n = 989 in the early rupture group and n = 979 in the control group). Inclusion criteria: primiparous women, singleton birth, spontaneous labour, vertex presentation, full term, less than full dilatation, without conditions indicating a specific policy of management of labour, informed consent	
Interventions	Intervention group: early amniotomy and oxytocin; use oxytocin to induce a 1 cm/per hour dilatation; amniotomy had to take place as soon as possible and before 5 cm dilatation. Control group: conservative approach, amniotomy was to be done after 5 cm dilatation	
Outcomes	Mode of delivery; duration of labour; blood transfusion; Apgar scores; admission to special care unit; neurological anomalies; maternal perception; maternal characteristics; policies and type of rupture of membranes; economic consequences; jaundice; resuscitation	
Notes	Prevention trial. Nulliparous women. Only the data from France were included in the meta-analysis	
Risk of bias		
Bias	Authors' judgement	Support for judgement
Random sequence generation (selection bias)	Low risk	Computer-generated numbers.
Allocation concealment (selection bias)	Low risk	Sealed envelopes.
Blinding of participants and personnel (performance bias) All outcomes	High risk	The participants were not blinded to the treatment.
Blinding of outcome assessment (detection bias) All outcomes	High risk	The clinicians were not blinded to the treatment.
Incomplete outcome data (attrition bias) All outcomes	Low risk	No post-randomization exclusions.
Selective reporting (reporting bias)	Low risk	Main outcomes have been reported.

Cammu 1996

Methods	RCT.	
Participants	Study in a teaching hospital with mostly urban middle-class women. 306 women in spontaneous labour (n = 152 in the active management group and n = 154 in the conservative management group). Inclusion criteria: nulliparous in spontaneous labour at or over 37 weeks of gestation, with a singleton fetus in cephalic presentation with a normal admission cardiotocogram and clear amniotic fluid on admission, being 150 cm or more in height and seen at least once antenatally in the outpatient clinic	
Interventions	Intervention group: early amniotomy and early oxytocin; amniotomy within 1 hour after admission; oxytocin augmentation when cervical dilation was less than 1 cm/hour; Initial oxytocin infusion at 2 mU/minute.	

Control group: selective management; no routine amniotomy, amniotomy o dilatation; and use of oxytocin only if delay in progress > 2 hours		
Outcomes	Maternal characteristics; gestational age; cervical dilatation; intrapartum meconium; birthweight; breastfeeding; fetal scalp blood sampling; use of oxytocin and amniotomy; labour duration; instrumental and spontaneous vaginal deliveries; epidural; CS; Apgar < 7 at 5 minutes; umbilical arterial $pH = < 7.1$; admission to neonatal intensive care	
Notes	Prevention trial. Nulliparous wo	men.
Risk of bias		
Bias	Authors' judgement	Support for judgement
Random sequence generation (selection bias)	Unclear risk	No information provided.
Allocation concealment (selection bias)	Low risk	Sealed opaque envelopes.
Blinding of participants and personnel (performance bias) All outcomes	High risk	The participants were not blinded to the treatment.
Blinding of outcome assessment (detection bias) All outcomes	High risk	The outcome assessors were not blinded to the treatment.
Incomplete outcome data (attrition bias) All outcomes	Low risk	2% post-randomization exclusions.
Selective reporting (reporting bias)	Low risk	Main outcomes have been reported.
Other bias	Unclear risk	No information on the number of eligible women.

Cluett 2004

Methods	RCT.	
Participants	99 nulliparous women with dystocia (cervical dilation rate < 1 cm/hour in active labour) at low risk of complications; amniotomy and oxytocin group: n = 50; birth pool group: n = 49	
Interventions	Immersion in water in birth pool or standard augmentation for dystocia (amniotomy and intravenous oxytocin)	
Outcomes	Epidural analgesia and operative delivery rates; augmentation rates with amniotomy and oxytocin; length of labour; maternal and neonatal morbidity including infections, maternal pain score, and maternal satisfaction with care	
Notes	Therapy trial. Nulliparous women.	
Risk of bias		
Bias	Authors' judgement Support for judgement	
Random sequence generation (selection bias)	Low risk	Computer-generated randomization schedule in balanced block of 20

Allocation concealment (selection bias)	Low risk	Sequentially numbered, opaque, sealed envelopes.
Blinding of participants and personnel (performance bias) All outcomes	High risk	The participants were not blinded to the treatment.
Blinding of outcome assessment (detection bias) All outcomes	High risk	The clinicians were not blinded to the treatment.
Incomplete outcome data (attrition bias) All outcomes	Low risk	Post-randomization exclusions in postpartum interview (4%).
Selective reporting (reporting bias)	Low risk	Main outcomes have been reported.
Other bias	Unclear risk	Unclear.

Cohen 1987

Methods	Randomization was accomplished by alternating women to aggressive management or control groups	
Participants	150 women (n = 75 in each group). Inclusion criteria: 37-42 weeks' gestation; uterine contractions accompanied by cervical dilatation of 3 cm or ruptured membranes; less than 3 contractions lasting 40 seconds each in a 10-minute time period	
Interventions	Early aggressive management: amniotomy if required, and oxytocin infusion. This was accomplished within 30 minutes of the admission. Initial oxytocin infusion rate: 1 mU/ minute and increased by 1 mU/minute every 30 minutes until adequate contraction pattern was achieved. Control group: usual care.	
Outcomes	Maternal characteristics; cervical dilatation; effacement %; caesarean delivery; instrumental and spontaneous vaginal deliveries; duration of labour; Apgar score at 1 and 5 minutes; cord pH; birthweight	
Notes	Prevention trial. Nulliparous women.	
Risk of bias		
Bias	Authors' judgement	Support for judgement
Random sequence generation (selection bias)	High risk	Quasi-randomization by alternating women.
Allocation concealment (selection bias)	High risk	The women were allocated by alternate assignment.
Blinding of participants and personnel (performance bias) All outcomes	High risk	The participants were not blinded to the treatment.
Blinding of outcome assessment (detection bias) All outcomes	High risk	The clinicians were not blinded to the treatment.
Incomplete outcome data (attrition bias)	Unclear risk	No information on numbers of postpartum women followed up.

All outcomes

Selective reporting (reporting bias)	Low risk	Main outcomes reported.
Other bias	Unclear risk	No information on eligible women.

Frigoletto 1995

Methods	RCT (group assignments, stratified according to site).	
Participants	1915 women (n = 1009 in the active management group, n = 906 in the usual care group) from 17 prenatal care sites. Inclusion criteria: nulliparous; at least 18 years old; English-speaking. Exclusion criteria: women with conditions associated with an increased risk of preterm or caesarean delivery	
Interventions	Active management group: standardized criteria for the diagnosis of labour; amniotomy as soon as possible and oxytocin if cervical dilatation < 1 cm/hour. Initial oxytocin infusion rate at 4 mU/ minute and increased by 4 mU/minute every 15 minutes to a maximum rate of 40 mU/minute unless uterine hyperstimulation or non-reassuring fetal heart pattern; 1-to-1 nursing care. Control group: usual care. No standardized protocol.	
Outcomes	Instrumental and spontaneous vaginal deliveries; CS; epidural administration; duration of labour; cervical dilatation; complications and neonatal adverse events	
Notes	Prevention trial. Nulliparous women. One-third of women were post-randomization exclusions, outcome data for exclusions were only given for CS but not for the other outcomes. (Attrition rates: less than 1% for the CS outcome, 35% attrition between randomization and labour); this study has been included only for CS outcome	
Risk of bias		
Bias	Authors' judgement Support for judgement	
Random sequence generation (selection bias)	Low risk	Random numbers in permuted blocks.
Allocation concealment (selection bias)	Low risk	Randomization was through telephone calls by recruiters to the co-ordinating centre; sealed opaque, sequentially numbered envelopes
Blinding of participants and personnel (performance bias) All outcomes	High risk	The participants were not blinded to the treatment.
Blinding ofoutcome assessment (detection bias) All outcomes	High risk	The clinicians were not blinded to the treatment.
Incomplete outcome data (attrition bias) All outcomes	High risk	Large number of post-randomization exclusions. Outcome data for exclusions were only given for CS in intention-to-treat analysis. (Attrition rates: CS: less than 1%; the other outcomes: 35%.)
Selective reporting (reporting bias)	Unclear risk	Only CS reported for whole randomized sample.
Other bias	Unclear risk	Changed protocol during study.
		•

Lopez-Zeno 1992

Methods	RCT was based on a permuted-blocks design.	
Participants	705 women (n = 351 in the active management group, n = 354 in the traditional management group). Inclusion criteria: nulliparous women in spontaneous labour after 37 weeks of gestation. Exclusion criteria: multiple gestation; non-cephalic presentation; previous uterine surgery; if amniotomy was performed or augmentation of labour with oxytocin was begun before labour diagnosis	
Interventions	Active management group: amniotomy within 1 hour of the diagnosis of labour; oxytocin if rate of cervical dilatation < 1 cm/hour. Initial oxytocin infusion rate was 6mU/minute and increased by 6 mU/minute every 15 minutes until reaching 7 contractions per 15 minute or until maximum rate of 36 mU/minute. Traditional management group: care was left up to attending obstetrician, if cervical dilation was less than 1 cm per hour, oxytocin use at a lower dose	
Outcomes	CS; instrumental and spontaneous vaginal deliveries; length of first and second stage of labour; epidural; maternal and neonatal morbidities	
Notes	Prevention trial. Nulliparous women.	
Risk of bias		
Bias	Authors' judgement	Support for judgement
Random sequence generation (selection bias)	Low risk	Randomized assignment based on a permuted- block design.
Allocation concealment (selection bias)	Low risk	Sequentially numbered, opaque, sealed envelopes.
Blinding of participants and personnel (performance bias) All outcomes	High risk	The participants were not blinded to the treatment.
Blinding of outcome assessment (detection bias) All outcomes	High risk	The clinicians were not blinded to the treatment.
Incomplete outcome data (attrition bias) All outcomes	Low risk	Post-randomization exclusion was 2%.
Selective reporting (reporting bias)	Low risk	Main outcomes reported.
Other bias	Low risk	

Nachum 2010

Methods	RCT.
Participants	141 women (n = 71 in the active labour management group, n = 70 in the traditional labour management (controls) group) Inclusion criteria: gestational age of 37 weeks or more, with intact amniotic membranes and a singleton fetus in cephalic presentation, a spontaneous onset of labour, a cervical dilatation between 2 and 4 cm, vertex level of no more than 2 cm above the pelvic inlet, a prolonged latent phase of labour Exclusion criteria: a previous uterine scar, rupture of membranes, placental abruption, severe pre-eclampsia, suspected fetal macrosomia (greater than 4000 g), a non-reassuring fetal heart rate tracing or any contraindication for a trial of labour

Interventions	Active management group: oxytocin administration was one mU/min increased by 1 mU/min every 20 minutes until 5 concontractions in 10 minutes or cervical progress was documented Traditional management group: without intervention.	
Outcomes	CS, instrumental and spontaneous vaginal delivery, length of first stage of labour; duration of labour; postpartum hemorrhage; postpartum fever	
Notes	Therapy trial. Mix of primiparit	ty and multiparity.
Risk of bias		
Bias	Authors' judgement	Support for judgement
Random sequence generation (selection bias)	Low risk	Computer-generated random numbers.
Allocation concealment (selection bias)	Low risk	Sealed envelopes.
Blinding of participants and personnel (performance bias) All outcomes	High risk	The participants were not blinded to the treatment.
Blinding of outcome assessment (detection bias) All outcomes	High risk	The clinicians were not blinded to the treatment.
Incomplete outcome data (attrition bias) All outcomes	Low risk	No post-randomization exclusion.
Selective reporting (reporting bias)	Low risk	Primary outcomes reported.
Other bias	Unclear risk	No evidence of other biases.

Rogers 1997

Methods	RCT.
Participants	405 women (n = 200 for active management, n = 205 for usual care control protocol). Inclusion criteria: gestational age at or more than 37 weeks; low risk; term; nulliparous; cephalic presentation; no known maternal medical complications or fetal anomalies. Exclusion criteria: placenta praevia; abruptio placenta; twin gestation; prior uterine surgery; or any other obstetric or any medical complication of pregnancy
Interventions	Active management group: strict diagnosis of labour, amniotomy was performed within 2 hours of admission, and augmentation of labour with oxytocin was initiated if cervical dilatation of 1 cm/ hour in the first stage of labour or descent of 1 cm/hour in the second stage failed to occur. Initial oxytocin infusion rate at 6 mU/minute and increased every 15 minutes Control group: usual care; oxytocin if progression in labour was not made, defined as cervical change of 1.25 cm/hour once the women was in the active phase of labour. Initial oxytocin infusion rate at 1 mU/minute and increased by 1 mU/minute every 30 to 40 minutes
Outcomes	Maternal characteristics; cervical dilatation; thick meconium; internal fetal monitors; epidural; length of labour; instrumental and spontaneous vaginal deliveries; CS; Apgar score < 7 at 5 minutes; cord pH <7.1; admission to neonatal intensive care unit
Notes	Prevention trial. Nulliparous women.
Risk of bias	

Bias	Authors' judgement	Support for judgement
Random sequence generation (selection bias)	Low risk	Computer-generated random numbers.
Allocation concealment (selection bias)	Low risk	Sealed, opaque envelopes.
Blinding of participants and personnel (performance bias) All outcomes	High risk	The participants were not blinded to the treatment.
Blinding of outcome assessment (detection bias) All outcomes	High risk	The clinicians were not blinded to the treatment.
Incomplete outcome data (attrition bias) All outcomes	Low risk	Low numbers of post-randomization exclusions (0.5% attrition)
Selective reporting (reporting bias)	Low risk	
Other bias	Unclear risk	No information on the number of the eligible women.

Sadler 2000

Methods	RCT.	
Participants	651 women (n = 320 in the active management group, n = 331 in the routine care group) Inclusion criteria: nulliparity; singleton pregnancy; cephalic presentation; spontaneous labour. Exclusion criteria: non-cephalic presentation; uterine scar; severe cardiac disease; contracted pelvis; gestation < 37 completed weeks; fetal distress on admission to the labour ward; elective CS; intrauterine death; multiparity	
Interventions	Active management group: early amniotomy at diagnosis of labour, and early use of high-dose oxytocin for slow progress (less than 1 cm/hour cervical dilatation) in labour. Initial oxytocin infusion rate was 6 mU/minute and increased by 6 mU/minute every 15 minutes to a maximum rate of 36 mU/minute. Routine care: usual care. Initial oxytocin infusion rate was1 mU/minute and doubled the rate every 10 minutes to 8 mU/minutes, then increased by 2 mU/minutes to a maximum rate of 40 mU/minutes.	
Outcomes	CS; operative vaginal delivery; fetal distress; maternal and neonatal complications; duration of labour; maternal satisfaction with care	
Notes	Prevention trial. Nulliparity. Some aspects of the active management protocol were not respected in 127 (40%) women. The majority of these related to failure to initiate or follow the high-dose oxytocin augmentation protocol. A meta-analysis is included in the article	
Risk of bias		
Bias	Authors' judgement	Support for judgement
Random sequence generation (selection bias)	Low risk	Computer-generated random numbers.
Allocation concealment (selection bias)	Low risk	Sealed envelopes.

Blinding of participants and personnel (performance bias) All outcomes	High risk	The participants were not blinded to the treatment.
Blinding of outcome assessment (detection bias) All outcomes	High risk	The clinicians were not blinded to the treatment.
Incomplete outcome data (attrition bias) All outcomes	High risk	Postpartum (breastfeeding and maternal satisfaction) attrition rates were 24% in the intervention group, and control group attrition rates were 32% (overall attrition rates were 28%)
Selective reporting (reporting bias)	Low risk	Main outcomes reported.
Other bias	Unclear risk	No information for the eligible women. Postpartum data were missing

Serman 1995

Methods	Randomization was based on the woman's medical file number (odd or even numbers)	
Participants	145 women (n = 75 in the active labour management group, n = 70 in the traditional labour management (controls) group)	
Interventions	Active management group: amniotomy was performed and oxytocin given as soon as cervical dilatation was less than 1 cm/hour for the first 3 hours of labour. Traditional management group: routine care. Initial oxytocin infusion rate in both groups: 5 mU/minute and increased every 15 minutes up to a maximum rate of40 mU/minute. It was decreased if signs of fetal distress or uterine contractions < 2 minutes apart were present	
Outcomes	Mode of delivery; epidural; Apgar <= 6 at 1 minute and 5 minutes; length of labour; meconium; neonatal and maternal morbidity	
Notes	Prevention trial. Nulliparous women. Article written in Spanish.	
Risk of bias		
Bias	Authors' judgement	Support for judgement
Random sequence generation (selection bias)	High risk	Last digit hospital record number.
Allocation concealment (selection bias)	High risk	The method of allocation was based on the woman's medical file number (odd or even numbers)
Blinding of participants and personnel (performance bias) All outcomes	High risk	The participants were not blinded to the treatment.
Blinding of outcome assessment (detection bias) All outcomes	High risk	The clinicians were not blinded to the treatment.

Incomplete outcome data (attrition bias) All outcomes	Low risk	No post-randomization exclusions.
Selective reporting (reporting bias)	Low risk	Main outcomes reported.
Other bias	Unclear risk	No information on the number of eligible women.

Snehlata 2011

Methods	RCT.	
Participants	100 primigravidas at term were randomly assigned to 2 groups: active management (n = 50) and control group (n = 50)	
Interventions	Women in the intervention group were managed by early amniotomy and augmentation with oxytocin at 6 miu/mL. In the control group, women received conservative care, amniotomy after 6 cm dilatation and oxytocin at 1 miu/mL	
Outcomes	CS; length of labour; maternal and	neonatal morbidity and mortality
Notes	Prevention trial. Nulliparous wome	n.
Risk of bias		
Bias	Authors' judgement	Support for judgement
Random sequence generation (selection bias)	Unclear risk	Only abstract information available.
Allocation concealment (selection bias)	Unclear risk	Only abstract information available.
Blinding of participants and personnel (performance bias) All outcomes	High risk	The participants were not blinded to the treatment.
Blinding of outcome assessment (detection bias) All outcomes	High risk	The clinicians were not blinded to the treatment.
Incomplete outcome data (attrition bias) All outcomes	Unclear risk	Only abstract information available.
Selective reporting (reporting bias)	Unclear risk	Only abstract information available.
Other bias	Unclear risk	Only abstract information available.

Somprasit 2005

Methods	RCT.
Participants	960 women in Thailand. Inclusion criteria: nulliparous women at or more than 37 weeks' gestation; spontaneous labour; cephalic presentation; single fetus without fetal distress Exclusion criteria: thick meconium-stained amniotic fluid at admission; contraindications to vaginal delivery or oxytocin augmentation; medical or surgical complications

Interventions	Active management group: early amniotomy within 1 hour of admission, and high doses of oxytocin if cervical dilatation was less than 1 cm/hour in the first stage of labour. Initial oxytocin infusion rate was 6 mU/minute and increased by 2 mU/minute every 30 minut to a maximum rate of 40 mU/minute. Routine care: usual care, no standard protocol, there was variation among obstetricians	
Outcomes	CS; duration of labour; maternal	complications and neonatal outcomes
Notes	Prevention trial. Nulliparous won	ien.
Risk of bias		
Bias	Authors' judgement	Support for judgement
Random sequence generation (selection bias)	Low risk	Random number table.
Allocation concealment (selection bias)	Low risk	Numbered, opaque, sealed envelopes.
Blinding of participants and personnel (performance bias) All outcomes	High risk	It was impossible to blind the treatment (active management of labour) to patients
Blinding of outcome assessment (detection bias) All outcomes	High risk	The clinician was not blinded to the treatment.
Incomplete outcome data (attrition bias) All outcomes	Low risk	Some post-randomization exclusions (1.5%), but analysis by intention-to-treat
Selective reporting (reporting bias)	Low risk	Reported on main outcomes.
Other bias	Unclear risk	The management of the comparison group was not clearly described

Tabowei 2003

Methods	RCT.	
Participants	448 women in Nigeria. Inclusion criteria: nulliparous women in spontaneous labour, single fetus with cephalic presentation at term Exclusion criteria: contraindications to vaginal delivery or oxytocin augmentation, pregnancy or medical complications	
Interventions	Active management group: early amniotomy was performed when labour was diagnosed, high doses of oxytocin if cervical dilatation was less than 1 cm/hour in the first stage of labour or descent was not demonstrated for 1 hour or more in second stage. Initial oxytocin infusion rate was 6mU/minute and increased by 6 mU/minute every 15 minutes to a maximum rate of 36 mU/ minutes, separate labour room cared for by a nurse-midwife. Routine care: usual care, no standard protocol, there was variation among obstetricians	
Outcomes	Mode of delivery; duration of labour; maternal complications and neonatal outcomes	
Notes	Prevention trial. Nulliparous women.	
Risk of bias		
Bias	Authors' judgement Support for judgement	

Random sequence generation (selection bias)	Low risk	Computer-generated random schedule.
Allocation concealment (selection bias)	Low risk	Opaque, sealed envelopes.
Blinding of participants and personnel (performance bias) All outcomes	High risk	The participants were not blinded to the treatment.
Blinding of outcome assessment (detection bias) All outcomes	High risk	The clinicians were not blinded to the treatment.
Incomplete outcome data (attrition bias) All outcomes	Unclear risk	Some post-randomization exclusions (11.7%).
Selective reporting (reporting bias)	Low risk	Main outcomes were reported.
Other bias	Unclear risk	Number of women eligible for recruitment were not shown.

CS: caesarean section

RCT: randomized controlled trial

Characteristics of excluded studies [ordered by study ID]

Study	Reason for exclusion
Cardozo 1990	The trial was oxytocin only.
Cummiskey 1989	Data compare 2 methods of administration of the same medication. Women were randomized to the pulsatile-infusion group and the continuous-infusion group. No control group
Gagnon-Gervais 2011	It is for induction labour, not augmentation.
Hogston 1993	No randomization. Treatment depending on labour ward of the treating consultant
Rouse 1994	2 groups; 1 group was oxytocin and amniotomy, the other was oxytocin. There was no control group
Ruiz Ortiz 1991	Method of distribution between experimental group and control group are not mentioned. No randomization
Selo-Ojeme 2009	It is for induction labour, not augmentation.
Verkuyl 1986	No information on inclusion or exclusion criteria.
Xenakis 1995	Low-dose versus high-dose oxytocin augmentation of labour. No control group.

Comparison 1 Early amniotomy and early oxytocin versus routine care on spontaneous labour

Outcome or subgroup title	No. of studies	No. of participants	Statistical method	Effect size
1 Caesarean section rate	14	8033	Risk Ratio (M-H, Random, 95% CI)	0.89 [0.79, 1.01]
1.1 Prevention	11	7753	Risk Ratio (M-H, Random, 95% CI)	0.87 [0.77, 0.99]
1.2 Therapy	3	280	Risk Ratio (M-H, Random, 95% CI)	1.47 [0.73, 2.96]
2 Spontaneous vaginal delivery	12	6020	Risk Ratio (M-H, Fixed, 95% CI)	1.01 [0.97, 1.05]
2.1 Prevention	9	5738	Risk Ratio (M-H, Fixed, 95% CI)	1.01 [0.97, 1.05]
2.2 Therapy	3	282	Risk Ratio (M-H, Fixed, 95% CI)	0.96 [0.85, 1.08]
3 Instrumental vaginal delivery (forceps or vacuum, or both)	12	6018	Risk Ratio (M-H, Fixed, 95% CI)	1.01 [0.92, 1.12]
3.1 Prevention	9	5738	Risk Ratio (M-H, Fixed, 95% CI)	1.01 [0.92, 1.11]
3.2 Therapy	3	280	Risk Ratio (M-H, Fixed, 95% CI)	1.32 [0.55, 3.13]
4 Length of first stage of labour	6	2671	Mean Difference (IV, Random, 95% CI)	-1.57 [-2.14, -1.01]
4.1 Prevention	4	2431	Mean Difference (IV, Random, 95% CI)	-1.57 [-2.15, 1.00]
4.2 Therapy	2	240	Mean Difference (IV, Random, 95% CI)	-1.58 [-4.27, 1.10]
5 Duration of labour (duration in hours from admission in labour)	8	4816	Mean Difference (IV, Random, 95% CI)	-1.28 [-1.97,-0.59]
5.1 Prevention	7	4675	Mean Difference (IV, Random, 95% CI)	-1.11 [-1.82, -0.41]
5.2 Therapy	1	141	Mean Difference (IV, Random, 95% CI)	-3.10 [-4.63,-1.57]
6 Use of epidural analgesia	9	4460	Risk Ratio (M-H, Random, 95% CI)	1.05 [0.99, 1.11]
6.1 Prevention	6	4180	Risk Ratio (M-H, Random, 95% CI)	1.05 [0.99, 1.10]
6.2 Therapy	3	280	Risk Ratio (M-H, Random, 95% CI)	1.02 [0.66, 1.59]
7 Hyperstimulation of labour	2	853	Risk Ratio (M-H, Random, 95% CI)	1.37 [0.76, 2.46]
7.1 Prevention	2	853	Risk Ratio (M-H, Random, 95% CI)	1.37 [0.76, 2.46]
7.2 Therapy	0	0	Risk Ratio (M-H, Random, 95% CI)	0.0 [0.0, 0.0]
8 Postpartum haemorrhage (greater than 500 ml)	5	2815	Risk Ratio (M-H, Fixed, 95% CI)	0.86 [0.67, 1.11]

Outcome or subgroup title	No. of studies	No. of participants	Statistical method	Effect size
8.1 Prevention	4	2674	Risk Ratio (M-H, Fixed, 95% CI)	0.83 [0.65, 1.08]
8.2 Therapy	1	141	Risk Ratio (M-H, Fixed, 95% CI)	6.90 [0.36, 131.23]
9 Maternal blood transfusion	3	2977	Risk Ratio (M-H, Random, 95% CI)	1.84 [0.32, 10.48]
9.1 Prevention	3	2977	Risk Ratio (M-H, Random, 95% CI)	1.84 [0.32, 10.48]
9.2 Therapy	0	0	Risk Ratio (M-H, Random, 95% CI)	0.0 [0.0, 0.0]
10 Postpartum fever or infection	6	2923	Risk Ratio (M-H, Random, 95% CI)	0.90 [0.69, 1.17]
10.1 Prevention	5	2824	Risk Ratio (M-H, Random, 95% CI)	0.88 [0.66, 1.16]
10.2 Therapy	1	99	Risk Ratio (M-H, Random, 95% CI)	1.63 [0.41, 6.47]
11 Apgar score less than seven at five minutes	7	4519	Risk Ratio (M-H, Fixed, 95% CI)	1.11 [0.78, 1.57]
11.1 Prevention	6	4479	Risk Ratio (M-H, Fixed, 95% CI)	1.10 [0.77, 1.55]
11.2 Therapy	1	40	Risk Ratio (M-H, Fixed, 95% CI)	2.73 [0.12, 63.19]
12 Acidosis as defined abnormal arterial cord pH (pH less than 7.10 or 7.20)	3	1416	Risk Ratio (M-H, Fixed, 95% CI)	1.11 [0.61, 2.02]
12.1 Prevention	3	1416	Risk Ratio (M-H, Fixed, 95% CI)	1.11 [0.61, 2.02]
12.2 Therapy	0	0	Risk Ratio (M-H, Fixed, 95% CI)	0.0 [0.0, 0.0]
13 Suboptimal or abnormal fetal heart tracing	1	705	Risk Ratio (M-H, Random, 95% CI)	0.50 [0.13, 2.00]
13.1 Prevention	1	705	Risk Ratio (M-H, Random, 95% CI)	0.50 [0.13, 2.00]
13.2 Therapy	0	0	Risk Ratio (M-H, Random, 95% CI)	0.0 [0.0, 0.0]
14 Fetal distress	2	1099	Risk Ratio (M-H, Fixed, 95% CI)	1.22 [0.55, 2.69]
14.1 Prevention	2	1099	Risk Ratio (M-H, Fixed, 95% CI)	1.22 [0.55, 2.69]
14.2 Therapy	0	0	Risk Ratio (M-H, Fixed, 95% CI)	0.0 [0.0, 0.0]
15 Admission to special care nursery	7	4578	Risk Ratio (M-H, Random, 95% CI)	1.05 [0.77, 1.43]
15.1 Prevention	6	4479	Risk Ratio (M-H, Random, 95% CI)	1.13 [0.91, 1.41]
15.2 Therapy	1	99	Risk Ratio (M-H, Random, 95% CI)	0.08 [0.00, 1.30]
16 Seizure/neurological abnormalities	2	2666	Risk Ratio (M-H, Fixed, 95% CI)	0.83 [0.25, 2.71]
16.1 Prevention	2	2666	Risk Ratio (M-H, Fixed, 95% CI)	0.83 [0.25, 2.71]
16.2 Therapy	0	0	Risk Ratio (M-H, Fixed, 95% CI)	0.0 [0.0, 0.0]

Outcome or subgroup title	No. of studies	No. of participants	Statistical method	Effect size
17 Jaundice or hyperbilirubinemia	2	2219	Risk Ratio (M-H, Fixed, 95% CI)	1.10 [0.68, 1.77]
17.1 Prevention	2	2219	Risk Ratio (M-H, Fixed, 95% CI)	1.10 [0.68, 1.77]
17.2 Therapy	0	0	Risk Ratio (M-H, Fixed, 95% CI)	0.0 [0.0, 0.0]
18 Satisfied with labour experience	3	2618	Risk Ratio (M-H, Fixed, 95% CI)	1.02 [0.99, 1.04]
18.1 Prevention	2	2436	Risk Ratio (M-H, Fixed, 95% CI)	1.02 [0.99, 1.04]
18.2 Therapy	1	182	Risk Ratio (M-H, Fixed, 95% CI)	1.02 [0.75, 1.39]

Comparison 2 Early amniotomy and early oxytocin versus routine care on spontaneous labour (Sensitivity analyses: active management trials excluded)

Outcome or subgroup title	No. of studies	No. of participants	Statistical method	Effect size
1 Caesarean section rate	10	5165	Risk Ratio (M-H, Random, 95% CI)	0.87 [0.73, 1.05]
1.1 Prevention	7	4885	Risk Ratio (M-H, Random, 95% CI)	0.84 [0.70, 1.01]
1.2 Therapy	3	280	Risk Ratio (M-H, Random, 95% CI)	1.47 [0.73, 2.96]
2 Spontaneous vaginal delivery	10	5167	Risk Ratio (M-H, Fixed, 95% CI)	1.02 [0.98, 1.05]
2.1 Prevention	7	4885	Risk Ratio (M-H, Fixed, 95% CI)	1.02 [0.98, 1.06]
2.2 Therapy	3	282	Risk Ratio (M-H, Fixed, 95% CI)	0.96 [0.85, 1.08]
3 Instrumental vaginal delivery (forceps or vacuum, or both)	10	5165	Risk Ratio (M-H, Fixed, 95% CI)	1.01 [0.91, 1.12]
3.1 Prevention	7	4885	Risk Ratio (M-H, Fixed, 95% CI)	1.00 [0.90, 1.11]
3.2 Therapy	3	280	Risk Ratio (M-H, Fixed, 95% CI)	1.32 [0.55, 3.13]
4 Length of first stage of labour	4	1818	Mean Difference (IV, Random, 95% CI)	-1.38 [-2.20, -0.56]
4.1 Prevention	2	1578	Mean Difference (IV, Random, 95% CI)	-1.27 [-2.08, -0.47]
4.2 Therapy	2	240	Mean Difference (IV, Random, 95% CI)	-1.58 [-4.27, 1.10]
5 Duration of labour (duration in hours from admission in labour)	6	3963	Mean Difference (IV, Random, 95% CI)	-1.02 [-1.62, -0.41]
5.1 Prevention	5	3822	Mean Difference (IV, Random, 95% CI)	-0.81 [-1.36, -0.25]

Outcome or subgroup title	No. of studies	No. of participants	Statistical method	Effect size
5.2 Therapy	1	141	Mean Difference (IV, Random, 95% CI)	-3.10 [-4.63,-1.57
6 Use of epidural analgesia	8	4055	Risk Ratio (M-H, Random, 95% CI)	1.04 [0.97, 1.11]
6.1 Prevention	5	3775	Risk Ratio (M-H, Random, 95% CI)	1.04 [0.98, 1.10]
6.2 Therapy	3	280	Risk Ratio (M-H, Random, 95% CI)	1.02 [0.66, 1.59]
7 Postpartum haemorrhage (greater than 500 ml)	3	1962	Risk Ratio (M-H, Random, 95% CI)	0.92 [0.59, 1.43]
7.1 Prevention	2	1821	Risk Ratio (M-H, Random, 95% CI)	0.88 [0.60, 1.28]
7.2 Therapy	1	141	Risk Ratio (M-H, Random, 95% CI)	6.90 [0.36, 131.23]
8 Maternal blood transfusion	3	2977	Risk Ratio (M-H, Random, 95% CI)	1.84 [0.32, 10.48]
8.1 Prevention	3	2977	Risk Ratio (M-H, Random, 95% CI)	1.84 [0.32, 10.48]
8.2 Therapy	0	0	Risk Ratio (M-H, Random, 95% CI)	0.0 [0.0, 0.0]
9 Postpartum fever or infection	4	2070	Risk Ratio (M-H, Random, 95% CI)	0.93 [0.56, 1.55]
9.1 Prevention	3	1971	Risk Ratio (M-H, Random, 95% CI)	0.87 [0.48, 1.58]
9.2 Therapy	1	99	Risk Ratio (M-H, Random, 95% CI)	1.63 [0.41, 6.47]
10 Apgar score less than seven after five minutes	5	3666	Risk Ratio (M-H, Fixed, 95% CI)	1.18 [0.61, 2.29]
10.1 Prevention	4	3626	Risk Ratio (M-H, Fixed, 95% CI)	1.13 [0.57, 2.22]
10.2 Blanch	1	40	Risk Ratio (M-H, Fixed, 95% CI)	2.73 [0.12, 63.19]
11 Acidosis as defined abnormal arterial cord pH (pH less than 7.10 or 7.20)	2	1011	Risk Ratio (M-H, Fixed, 95% CI)	1.12 [0.60, 2.10]
11.1 Prevention	2	1011	Risk Ratio (M-H, Fixed, 95% CI)	1.12 [0.60, 2.10]
11.2 Therapy	0	0	Risk Ratio (M-H, Fixed, 95% CI)	0.0 [0.0, 0.0]
12 Suboptimal or abnormal fetal heart	1	705	Risk Ratio (M-H, Fixed, 95% CI)	0.50 [0.13, 2.00]
13 Fetal distress	1	651	Risk Ratio (M-H, Fixed, 95% CI)	1.03 [0.26, 4.10]
14 Admission to special care nursery	5	3725	Risk Ratio (M-H, Random, 95% CI)	1.01 [0.65, 1.57]
14.1 Prevention	4	3626	Risk Ratio (M-H, Random, 95% CI)	1.15 [0.89, 1.50]
14.2 Therapy	1	99	Risk Ratio (M-H, Random, 95% CI)	0.08 [0.00, 1.30]
15 Seizure/neurological abnormalities	2	2666	Risk Ratio (M-H, Fixed, 95% CI)	0.83 [0.25, 2.71]
16 Jaundice or hyperbilirubinemia	2	2219	Risk Ratio (M-H, Fixed, 95% CI)	1.10 [0.68, 1.77]

Outcome or subgroup title	No. of studies	No. of participants	Statistical method	Effect size
17 Satisfied with labour experience	3	2618	Risk Ratio (M-H, Fixed, 95% CI)	1.02 [0.99, 1.04]

Analysis 1.1 Comparison 1 Early amniotomy and early oxytocin versus routine care on spontaneous labour, Outcome 1 Caesarean section rate

Review: Early amniotomy and early oxytocin for prevention of, or therapy for, delay in first stage spontaneous labour compared with routine care

Comparison: 1 Early amniotomy and early oxytocin versus routine care on spontaneous labour

Outcome: 1 Caesarean section rate

Study or subgroup	Early am- niotomy/oxytocin	Conservative management	Risk Ratio M-	Weight	Risk Ratio M-
	n/N	n/N	H,Random,95% Cl		H,Random,9 Cl
Prevention					
Br art 1992	45/989	47/979	+	9.2 %	0.95 [0.64, 1.41]
Cammu 1996	6/152	4/154	`	0.9 %	1.52 [0.44, 5.28]
Cohen 1987	10/75	11/75		2.3 %	0.91 [0.41, 2.01]
Frigoletto 1995	197/1009	176/906	+	44.0 %	1.01 [0.84, 1.21]
Lopez-Zeno 1992	37/351	50/354		9.2 %	0.75 [0.50, 1.11]
Rogers 1997	15/200	24/205		3.9 %	0.64 [0.35, 1.18]
Sadler 2000	30/320	32/331	-	6.5 %	0.97 [0.60, 1.56]
Serman 1995	7/75	14/70		2.0 %	0.47 [0.20, 1.09]
Snehlata 2011	6/50	9/50		1.6 %	0.67 [0.26, 1.73]
Somprasit 2005	38/320	94/640	-	11.8 %	0.81 [0.57, 1.15]
Tabowei 2003	20/221	36/227		5.5 %	0.57 [0.34, 0.95]
Subtotal (95% CI)	3762	3991	•	97.0 %	0.87 [0.77, 0.99]
Heterogeneity: Tau ² = 0.00; C Fest for overall effect: Z = 2.09 2 Therapy Blanch 1998		= 0.42); I ² =2%		0.6 %	2.26 [0.50, 10.32]
Cluett 2004	11/50	8/49		2.2 %	1.35 [0.59, 3.06]
Nachum 2010	1/71	1/70		0.2 %	0.99 [0.06, 15.45]
Subtotal (95% CI) Total events: 17 (Early amnioto Heterogeneity: Tau ² = 0.0; Ch Fest for overall effect: Z = 1.05	$P^2 = 0.43$, df = 2 (P = 0.8 P (P = 0.28)	30); I ² =0.0%		3.0 %	1.47 [0.73, 2.96]
Total (95% CI) Total events: 428 (Early amnio Heterogeneity: Tau ² = 0.0; Ch Fest for overall effect: Z = 1.84 Fest for subgroup differences	² = 12.67, df = 13 (P = + (P = 0.065)	0.47); l ² =0.0%		100.0 %	0.89 [0.79, 1.01]

Analysis 1.2 Comparison 1 Early amniotomy and early oxytocin versus routine care on spontaneous labour, Outcome 2 Spontaneous vaginal delivery

Review: Early amniotomy and early oxytocin for prevention of, or therapy for, delay in first stage spontaneous labour compared with routine care

Comparison: 1 Early amniotomy and early oxytocin versus routine care on spontaneous labour

Outcome: 2 Spontaneous vaginal delivery

Risk Ratio M-H,Fixed,95% CI	Weight	Risk Ratio M-H.Fixed.95% Cl	Conservative management n/N	Early am- niotomy/oxytocin n/N	Study or subgroup
111,1100,7570 CI		111,100,000 01	1014	1014	
					I Prevention
1.00 [0.94, 1.06]	37.1 %		657/979	661/989	Br art 1992
0.99 [0.88, 1.11]	6.8 %	•	122/154	119/152	Cammu 1996
0.97 [0.82, 1.14]	3.4 %	-	61/75	59/75	Cohen 1987
1.11 [0.98, 1.25]	11.5 %	-	205/354	225/351	Lopez-Zeno 1992
1.04 [0.92, 1.17]	8.2 %	+	148/205	150/200	Rogers 1997
0.96 [0.87, 1.05]	13.5 %	-	245/331	227/320	Sadler 2000
1.17 [0.93, 1.48]	2.5 %		43/70	54/75	Serman 1995
0.84 [0.59, 1.19]	3.4 %		91/640	38/320	Somprasit 2005
1.09 [0.94, 1.26]	7.5 %	+	136/227	144/221	Tabowei 2003
1.01 [0.97, 1.05]	93.9 %		3035	2703	Subtotal (95% CI)
094[055]29]	0.8 %	_	14/19	(Test for overall effect: Z = 0.6 2 Therapy Planch 1998
0.84 [0.55, 1.29]	0.8 %		14/19	13/21	Blanch 1998
1.02 [0.69, 1.51]	1.4 %		25/51	25/50	Cluett 2004
0.96 [0.89, 1.03]	3.8 %	-	68/70	66/71	Nachum 2010
0.96 [0.85, 1.08]	6.1 %	•	140	142	Subtotal (95% CI)
			•	$If = 2 (P = 0.80); I^2 = 0.09$	Total events: 104 (Early amnic Heterogeneity: Chi ² = 0.45, d
1.01 [0.97, 1.05]	100.0 %		3175	2845	Test for overall effect: Z = 0.7 Total (95% CI)
	100.0 %	t)	Conservative manageme	iotomy/oxytocin), 1815 (0	Total events: 1781 (Early amni Heterogeneity: Chi ² = 10.60,

Europe PMC Funders Author Manuscripts

Analysis 1.3 Comparison 1 Early amniotomy and early oxytocin versus routine care on spontaneous labour, Outcome 3 Instrumental vaginal delivery (forceps or vacuum, or both)

Review: Early amniotomy and early oxytocin for prevention of, or therapy for, delay in first stage spontaneous labour compared with routine care

Comparison: 1 Early amniotomy and early oxytocin versus routine care on spontaneous labour

Outcome: 3 Instrumental vaginal delivery (forceps or vacuum, or both)

Study or subgroup	Early am- niotomy/oxytocin n/N	Conservative management n/N	Risk Ratio M-H,Fixed,95% Cl	Weight	Risk Ratio M-H,Fixed,95% C
Prevention					
Br art 1992	284/989	275/979	-	44.0 %	1.02 [0.89, 1.18]
Cammu 1996	27/152	28/154		4.4 %	0.98 [0.61, 1.58]
Coben 1987	6/75	3/75		0.5 %	2.00 [0.52, 7.70]
Lopez-Zeno 1992	89/351	99/354	-	15.7 %	0.91 [0.71, 1.16]
Rogers 1997	35/200	33/205	-	5.2 %	1.09 [0.70, 1.68]
Sadler 2000	63/320	54/331	-	8.5 %	1.21 [0.87, 1.68]
Serman 1995	14/75	13/70		2.1 %	1.01 [0.51, 1.99
Somprasit 2005	38/320	91/640	-	9.7 %	0.84 [0.59, 1.19]
Tabowei 2003	57/221	55/227	+	8.6 %	1.06 [0.77, 1.47]
Subtotal (95% CI)	2703	3035	•	98.7 %	1.01 [0.92, 1.11]
Blanch 1998	3/21	3/19		0.5 %	0.90 [0.21, 3.96
Test for overall effect: Z = 0.2 2 Therapy	2 (1 = 0.05)				
Cluett 2004	4/50	4/49		0.6 %	0.98 [0.26, 3.70
		1/70			
Nachum 2010	4/71			0.2 %	3.94 [0.45, 34.41
Subtotal (95% CI)	142	138	-	1.3 %	1.32 [0.55, 3.13]
Fotal events: 11 (Early amnioto Heterogeneity: Chi ² = 1.42, dt Fest for overall effect: Z = 0.6;	$f = 2 (P = 0.49); I^2 = 0.05$				
Total (95% CI)	2845	3173	•	100.0 %	1.01 [0.92, 1.12]
fotal events: 624 (Early amnio	tomy/oxytocin), 659 (Co	nservative management)			
eterogeneity: $Chi^2 = 5.76$, denotes the state of the s		1%			

Analysis 1.4 Comparison 1 Early amniotomy and early oxytocin versus routine care on spontaneous labour, Outcome 4 Length of first stage of labour

Review: Early amniotomy and early oxytocin for prevention of, or therapy for, delay in first stage spontaneous labour compared with routine care

Comparison: 1 Early amniotomy and early oxytocin versus routine care on spontaneous labour

Outcome: 4 Length of first stage of labour

Study or subgroup	Early am- niotomy/oxyto	cin	Conservative management		Mean Difference	Weight	Mean Difference
	Ν	Mean(SD)	N	Mean(SD)	IV,Random,95% Cl		IV,Random,95% CI
Prevention							
Lopez-Zeno 1992	314	5.05 (2.33)	304	6.72 (3.64)	•	21.6 %	-1.67 [-2.15, -1.19]
Rogers 1997	200	8.5 (4.5)	205	10.1 (5.9)	-	14.0 %	-1.60 [-2.62, -0.58]
Somprasit 2005	320	8.97 (4.05)	640	9.82 (4.4)	-	20.5 %	-0.85 [-1.41, -0.29]
Tabowei 2003	221	4.52 (1.15)	227	6.57 (1.17)	•	24.8 %	-2.05 [-2.26, -1.84]
Subtotal (95% CI)	1055		1376		•	81.0 %	-1.57 [-2.15, -1.00]
Heterogeneity: $Tau^2 = 0.2$.6; Chi ² = 16.36,	df = 3 (P = 0.0	0096); l ² =82%				
est for overall effect: Z =	5.38 (P < 0.000	01)					
Therapy							
Cluett 2004	50	10.26 (3.75)	49	10.47 (3.69)	-	9.4 %	-0.21 [-1.68, 1.26]
Nachum 2010	71	4.72 (3.88)	70	7.67 (4.75)		9.7 %	-2.95 [-4.38, -1.52]
Subtotal (95% CI)	121		119		-	19.0 %	-1.58 [-4.27, 1.10]
Heterogeneity: Tau ² = 3.2	1; Chi ² = 6.87, d	If = 1 (P = 0.01); l ² =85%				
est for overall effect: Z =	1.16 (P = 0.25)						
Total (95% CI)	1176		1495		•	100.0 %	-1.57 [-2.14, -1.01]
Heterogeneity: Tau ² = 0.3	2; Chi ² = 23.43,	df = 5 (P = 0.0	0028); l ² =79%				
est for overall effect: Z =	5.47 (P < 0.000	01)					
est for subgroup differen	ces: $Chi^2 = 0.00$,	df = 1 (P = 0.9	9), I ² =0.0%				

Analysis 1.5 Comparison 1 Early amniotomy and early oxytocin versus routine care on spontaneous labour, Outcome 5 Duration of labour (duration in hours from admission in labour)

Review: Early amniotomy and early oxytocin for prevention of, or therapy for, delay in first stage spontaneous labour compared with routine care

Comparison: 1 Early amniotomy and early oxytocin versus routine care on spontaneous labour

Outcome: 5 Duration of labour (duration in hours from admission in labour)

Study or subgroup	Early am- niotomy/oxytor	in	Conservative management		Mean Difference	Weight	Mean Difference
, , ,	N	Mean(SD)	N	Mean(SD)	IV,Random,95% Cl	0	IV,Random,95% CI
Prevention							
Br art 1992	989	6.33 (2.7)	979	6.6 (2.8)	-	14.5 %	-0.27 [-0.51, -0.03]
Cohen 1987	66	7.8 (3.7)	65	8 (3.3)	-	10.2 %	-0.20 [-1.40, 1.00]
Lopez-Zeno 1992	314	6.49 (2.75)	304	8.15 (3.89)	•	13.6 %	-1.66 [-2.19, -1.13]
Rogers 1997	200	9.7 (4.9)	205	11.4 (5.4)	-	11.3 %	-1.70 [-2.70, -0.70]
Serman 1995	75	4.92 (1.17)	70	5.5 (1.35)		14.1 %	-0.58 [-0.99, -0.17]
Somprasit 2005	320	8.99 (4.36)	640	10.17 (4.41)	•	13.4 %	-1.18 [-1.77, -0.59]
Tabowei 2003	221	5.68 (1.48)	227	7.77 (1.65)	•	14.4 %	-2.09 [-2.38, -1.80]
Subtotal (95% CI)	2185		2490		•	91.4 %	-1.11 [-1.82, -0.41]
Heterogeneity: Tau ² = 0.80	; Chi ² = 102.59	, df = 6 (P<0.0	00001); l ² =94%				
est for overall effect: Z = :	3.09 (P = 0.002)	0)					
Therapy							
Nachum 2010	71	5.2 (4.08)	70	8.3 (5.1)	-	8.6 %	-3.10 [-4.63, -1.57]
Subtotal (95% CI)	71		70		•	8.6 %	-3.10 [-4.63, -1.57]
leterogeneity: not applicat	ble						
lest for overall effect: Z =	3.98 (P = 0.000	068)					
Total (95% CI)	2256		2560		•	100.0 %	-1.28 [-1.97, -0.59
Heterogeneity: Tau ² = 0.83	; Chi ² = 109.62	2, df = 7 (P<0.	00001); 12 =94%				
fest for overall effect: Z =	3.65 (P = 0.000	26)					
lest for subgroup difference	es: Chi ² = 5.36,	df = 1 (P = 0	.02), l ² =81%				
			10				

Analysis 1.6 Comparison 1 Early amniotomy and early oxytocin versus routine care on spontaneous labour, Outcome 6 Use of epidural analgesia

Review: Early amniotomy and early oxytocin for prevention of, or therapy for, delay in first stage spontaneous labour compared with routine care

Comparison: 1 Early amniotomy and early oxytocin versus routine care on spontaneous labour

Outcome: 6 Use of epidural analgesia

Study or subgroup	Early am- niotomy/oxytocin	Conservative management	Risk Ratio M-	Weight	Risk Ratio M-
	n/N	n/N	H,Random,95% Cl		H,Random,95 Cl
I Prevention					
Br art 1992	665/989	611/979		35.9 %	1.08 [1.01, 1.15]
Cammu 1996	48/152	44/154	-	2.9 %	1.11 [0.78, 1.56]
Lopez-Zeno 1992	253/351	255/354	-	25.3 %	1.00 [0.91, 1.10]
Rogers 1997	118/200	105/205	•	9.7 %	1.15 [0.97, 1.37]
Sadler 2000	156/320	149/331	+	11.0 %	1.08 [0.92, 1.28]
Serman 1995	57/75	58/70	-	10.7 %	0.92 [0.78, 1.08]
Subtotal (95% CI)	2087	2093		95.5 %	1.05 [0.99, 1.10]
neterogeneity, nu eleve, e	'hi² = 5.70, df = 5 (P = 0	.51),1 =12/6			
	m ⁻ – 5.70, di – 5 (F – 6	.51),1 =12/6			
Test for overall effect: Z = 1.7					
Test for overall effect: Z = 1.7 2 Therapy	I (P = 0.087)				
Test for overall effect: Z = 1.7		9/19		0.6 %	0.70 [0.33, 1.52]
Test for overall effect: Z = 1.7 2 Therapy	I (P = 0.087)			0.6 % 2.7 %	0.70 [0.33, 1.52] 1.41 [0.98, 2.01]
Fest for overall effect: Z = 1.7 2 Therapy Blanch 1998	I (P = 0.087) 7/21	9/19			
Test for overall effect: Z = 1.7 2 Therapy Blanch 1998 Cluett 2004 Nachum 2010	I (P = 0.087) 7/21 33/50	9/19 23/49		2.7 %	1.41 [0.98, 2.01]
Fest for overall effect: Z = 1.7 Therapy Banch 1998 Cluett 2004 Nachum 2010 Subtotal (95% CI) Total events: 58 (Early anniotic terrogeneity: Tau ² = 0.08; C	1 (P = 0.087) 7/21 33/50 18/71 142 2mm//oxytocin), 53 (Cons bil = 4,16, df = 2 (P = 0	9/19 23/49 21/70 138 ervative management)		2.7 % 1.2 %	1.41 [0.98, 2.01] 0.85 [0.49, 1.44]
Test for overall effect Z = 1.7 2 Therapy Blanch 1998 Cluett 2004 Nachum 2010 Subtotal (95% CI) Total events 38 (Early amniot Heterogeneity: Tau ² = 0.08; C Test for overall effect Z = 0.11	1 (P = 0.067) 7/21 33/50 18/71 142 orry/soytocin), 53 (Cons bi ² = 4.16, df = 2 (P = 0 0 (P = 0.92)	9/19 23/49 21/70 138 ervative management) 2,13); l ² =52%		2.7 % 1.2 % 4.5 %	1.41 [0.98, 201] 0.85 [0.49, 1.44] 1.02 [0.66, 1.59]
Text for overall effect: Z = 1.7 Therapy Blanch 1998 Cluett 2004 Nachum 2010 Subtotal (95% CI) Total events: 58 (Early anniotic Heterogeneity: Tau ² = 0.08; C	1 (P = 0.087) 7/21 33/50 18/71 142 arry(oytoch), 53 (Consol 0 (P = 0.92) 2229 otomy(oytoch), 1275 (175 (ef = 9.6, ef = 8 (P = 0) 7 (P = 0.12)	9/19 23/49 21/70 138 ervative management) 3.13; I ² =52% 2231 Conservative manageme 227; I ² = 19%	nt)	2.7 % 1.2 %	1.41 [0.98, 2.01] 0.85 [0.49, 1.44]

Analysis 1.7 Comparison 1 Early amniotomy and early oxytocin versus routine care on spontaneous labour, Outcome 7 Hyperstimulation of labour

Review: Early amniotomy and early oxytocin for prevention of, or therapy for, delay in first stage spontaneous labour compared with routine care

Comparison: 1 Early amniotomy and early oxytocin versus routine care on spontaneous labour

Outcome: 7 Hyperstimulation of labour

Study or subgroup	Early am- niotomy/oxytocin	Conservative management	Risk Ratio M-	Weight	Risk Ratio M-
	n/N	n/N	H,Random,95% Cl		H,Random,95% Cl
I Prevention					
Rogers 1997	22/200	16/205		91.0 %	1.41 [0.76, 2.60]
Tabowei 2003	2/221	2/227		9.0 %	1.03 [0.15, 7.23]
Subtotal (95% CI)	421	432	-	100.0 %	1.37 [0.76, 2.46]
Total events: 24 (Early amnio	tomy/oxytocin), 18 (Cons	ervative managemen	t)		
Heterogeneity: Tau ² = 0.0; C	$hi^2 = 0.09, df = 1 (P = 0.09)$	76); 12 =0.0%			
Test for overall effect: Z = 1.0	05 (P = 0.29)				
2 Therapy					
Subtotal (95% CI)	0	0		0.0 %	0.0 [0.0, 0.0]
Total events: 0 (Early amnioto	my/oxytocin), 0 (Conser	vative management)			
Heterogeneity: not applicable					
Test for overall effect: not app	blicable				
Total (95% CI)	421	432	+	100.0 %	1.37 [0.76, 2.46]
Total events: 24 (Early amnio	tomy/oxytocin), 18 (Cons	ervative managemen	t)		
Heterogeneity: Tau ² = 0.0; C	$hi^2 = 0.09, df = 1 (P = 0.09)$	76); l ² =0.0%			
Test for overall effect: Z = 1.0	05 (P = 0.29)				
Test for subgroup differences	Not applicable				
				1	
			0.1 0.2 0.5 1 2 5	10	

Analysis 1.8 Comparison 1 Early amniotomy and early oxytocin versus routine care on spontaneous labour, Outcome 8 Postpartum haemorrhage (greater than 500 ml)

Review: Early amniotomy and early oxytocin for prevention of, or therapy for, delay in first stage spontaneous labour compared with routine care

Comparison: 1 Early amniotomy and early oxytocin versus routine care on spontaneous labour

Outcome: 8 Postpartum haemorrhage (greater than 500 ml)

Study or subgroup	Early am- niotomy/oxytocin	Conservative management	Risk Ratio	Weight	Risk Ratio
	n/N	n/N	M-H,Fixed,95% CI		M-H,Fixed,95% CI
I Prevention					
Br art 1992	43/649	48/521	-	46.0 %	0.72 [0.48, 1.07]
Rogers 1997	8/200	14/205		11.9 %	0.59 [0.25, 1.37]
Sadler 2000	48/320	47/331	+	39.9 %	1.06 [0.73, 1.53]
Tabowei 2003	1/221	2/227 •		1.7 %	0.51 [0.05, 5.62]
Subtotal (95% CI)	1390	1284	•	99.6 %	0.83 [0.65, 1.08]
2 Therapy Nachum 2010	3/71	0/70		0.4 %	6.90 [0.36, 131.23]
Test for overall effect: Z = 1.3	89 (P = 0.17)				
Subtotal (95% CI)	71	70		0.4 %	6.90 [0.36, 131.23]
Total events: 3 (Early amnioto		rvative management)			
Heterogeneity: not applicable Test for overall effect: $Z = 1.2$					
Total (95% CI)	1461	1354	•	100.0 %	0.86 [0.67, 1.11]
Total events: 103 (Early amnie				10010 /0	0.00 [0.07, 111]
Heterogeneity: Chi ² = 4.85, o	, , , , ,	0,			
Test for overall effect: Z = 1.1	6 (P = 0.25)				
Test for subgroup differences:	Chi ² = 1.96, df = 1 (P =	= 0.16), 12 = 49%			
		0.1	0.2 0.5 1 2 5 10		
		0.1	0.2 0.3 1 2 3 10		

Analysis 1.9 Comparison 1 Early amniotomy and early oxytocin versus routine care on spontaneous labour, Outcome 9 Maternal blood transfusion

Review: Early amniotomy and early oxytocin for prevention of, or therapy for, delay in first stage spontaneous labour compared with routine care

Comparison: 1 Early amniotomy and early oxytocin versus routine care on spontaneous labour

Outcome: 9 Maternal blood transfusion

Study or subgroup	Early am- niotomy/oxytocin	Conservative management	Risk Ratio M- H.Random,95%	Weight	Risk Ratio M- H,Random,959
	n/N	n/N	H,Kandom,95% Cl		H,Kandom,957 Cl
I Prevention					
Br art 1992	9/987	1/979		34.9 %	8.93 [1.13, 70.33]
Cammu 1996	2/152	3/154		40.0 %	0.68 [0.11, 3.99]
Lopez-Zeno 1992	1/351	1/354	••	25.1 %	1.01 [0.06, 16.06]
Subtotal (95% CI)	1490	1487		100.0 %	1.84 [0.32, 10.48]
Test for overall effect: Z = 0.0 2 Therapy Subtotal (95% CI)		0		0.0 %	00[00 00]
Subtotal (95% CI)	0	0		0.0 %	0.0 [0.0, 0.0]
Total events: 0 (Early amniote	omy/oxytocin), 0 (Conser	vative management)			
Heterogeneity: not applicable	2				
Test for overall effect: not app	plicable				
Total (95% CI)	1490	1487		100.0 %	1.84 [0.32, 10.48]
Total events: 12 (Early amnio	tomy/oxytocin), 5 (Conse	ervative management)			
Heterogeneity: Tau ² = 1.15;	Chi ² = 3.90, df = 2 (P =	0.14); l ² =49%			
Test for overall effect: $Z = 0.6$	69 (P = 0.49)				
Test for subgroup differences	: Not applicable				
			0.1 0.2 0.5 1 2 5 10		
			Favours early Favours conserva	tive	

Analysis 1.10 Comparison 1 Early amniotomy and early oxytocin versus routine care on spontaneous labour, Outcome 10 Postpartum fever or infection

Review: Early amniotomy and early oxytocin for prevention of, or therapy for, delay in first stage spontaneous labour compared with routine care

Comparison: 1 Early amniotomy and early oxytocin versus routine care on spontaneous labour

Outcome: 10 Postpartum fever or infection

Study or subgroup	Early am- niotomy/oxytocin	Conservative management	Risk Ratio M-	Weight	Risk Ratio M-
	n/N	n/N	H,Random,95% Cl		H,Random,95 Cl
I Prevention					
Cammu 1996	8/152	4/154		4.9 %	2.03 [0.62, 6.59]
Lopez-Zeno 1992	8/351	16/354		9.6 %	0.50 [0.22, 1.16]
Rogers 1997	28/200	27/205	-	25.6 %	1.06 [0.65, 1.74]
Somprasit 2005	26/320	59/640	-	30.8 %	0.88 [0.57, 1.37]
Tabowei 2003	24/221	33/227		25.5 %	0.75 [0.46, 1.22]
Subtotal (95% CI)	1244	1580	•	96.4 %	0.88 [0.66, 1.16]
Total events: 94 (Early amnio	tomy/oxytocin), 139 (Cor	servative manageme	nt)		
Heterogeneity: Tau ² = 0.01; (Chi ² = 4.62, df = 4 (P = 0	0.33); l ² = l 3%			
Test for overall effect: Z = 0.9	94 (P = 0.35)				
2 Therapy					
Cluett 2004	5/50	3/49		3.6 %	1.63 [0.41, 6.47]
Subtotal (95% CI)	50	49		3.6 %	1.63 [0.41, 6.47]
Total events: 5 (Early amnioto	omy/oxytocin), 3 (Conser	vative management)			
Heterogeneity: not applicable					
Test for overall effect: Z = 0.7	70 (P = 0.48)				
Total (95% CI)	1294	1629	+	100.0 %	0.90 [0.69, 1.17]
Total events: 99 (Early amnio	tomy/oxytocin), 142 (Cor	iservative managemei	nt)		
Heterogeneity: Tau ² = 0.01; (Chi ² = 5.38, df = 5 (P = 0	0.37); l ² =7%			
Test for overall effect: $Z = 0.8$	82 (P = 0.41)				
Test for subgroup differences	: Chi ² = 0.76, df = 1 (P =	0.38), 12 =0.0%			
			0.1 0.2 0.5 1 2 5 10		
			Favours early Favours conservat	tive	

Analysis 1.11 Comparison 1 Early amniotomy and early oxytocin versus routine care on spontaneous labour, Outcome 11 Apgar score less than seven at five minutes

Review: Early amniotomy and early oxytocin for prevention of, or therapy for, delay in first stage spontaneous labour compared with routine care

Comparison: 1 Early amniotomy and early oxytocin versus routine care on spontaneous labour

Outcome: 11 Apgar score less than seven at five minutes

Study or subgroup	Early am- niotomy/oxytocin	Conservative management	Risk Ratio	Weight	Risk Ratic
	n/N	n/N	M-H,Fixed,95% CI		M-H,Fixed,95% C
Prevention					
Br art 1992	10/987	10/977		18.8 %	0.99 [0.41, 2.37]
Cammu 1996	5/152	4/154		7.4 %	1.27 [0.35, 4.63]
Lopez-Zeno 1992	1/351	1/354	••	1.9 %	1.01 [0.06, 16.06]
Rogers 1997	2/200	2/205		3.7 %	1.03 [0.15, 7.21]
Sadler 2000	1/320	0/331		0.9 %	3.10 [0.13, 75.89]
Tabowei 2003	38/221	36/227	-	66.4 %	1.08 [0.71, 1.64]
Subtotal (95% CI)	2231	2248	+	99.0 %	1.10 [0.77, 1.55]
otal events: 57 (Early amniot	omy/oxytocin), 53 (Cons	ervative management)			
leterogeneity: Chi ² = 0.52, d	$f = 5 (P = 0.99); I^2 = 0.0$	%			
est for overall effect: Z = 0.5					
Therapy					
Blanch 1998	1/21	0/19		1.0 %	2.73 [0.12, 63.19]
Subtotal (95% CI)	21	19		1.0 %	2.73 [0.12, 63.19]
otal events: I (Early amnioto	my/oxytocin), 0 (Conser	vative management)			
leterogeneity: not applicable					
est for overall effect: Z = 0.6	3 (P = 0.53)				
fotal (95% CI)	2252	2267	+	100.0 %	1.11 [0.78, 1.57]
otal events: 58 (Early amniot	omy/oxytocin), 53 (Cons	ervative management)			
leterogeneity: Chi ² = 0.84, d	$f = 6 (P = 0.99); I^2 = 0.0$	%			
est for overall effect; Z = 0.5	9 (P = 0.55)				
est for subgroup differences:	Chi ² = 0.32, df = 1 (P =	0.57), l ² =0.0%			

0.1 0.2 0.5 1 2 5 10 Favours early Favours conservative

Analysis 1.12 Comparison 1 Early amniotomy and early oxytocin versus routine care on spontaneous labour, Outcome 12 Acidosis as defined abnormal arterial cord pH (pH less than 7.10 or 7.20)

Review: Early amniotomy and early oxytocin for prevention of, or therapy for, delay in first stage spontaneous labour compared with routine care

Comparison: 1 Early amniotomy and early oxytocin versus routine care on spontaneous labour

Outcome: 12 Acidosis as defined abnormal arterial cord pH (pH less than 7.10 or 7.20

Study or subgroup	Early am- niotomy/oxytocin n/N	Conservative management n/N	Risk Ratio M-H,Fixed,95% Cl	Weight	Risk Ratio M-H,Fixed,95% CI
I Prevention					
Cammu 1996	7/152	7/154		35.0 %	1.01 [0.36, 2.82]
Lopez-Zeno 1992	13/351	11/354		55.1 %	1.19 [0.54, 2.62]
Rogers 1997	2/200	2/205		9.9 %	1.03 [0.15, 7.21]
Subtotal (95% CI)	703	713	-	100.0 %	1.11 [0.61, 2.02]
Total events: 22 (Early amniot	tomy/oxytocin), 20 (Cons	ervative management)			
Heterogeneity: Chi ² = 0.07, d	$f = 2 (P = 0.97); I^2 = 0.05$	6			
Test for overall effect: Z = 0.3	35 (P = 0.72)				
2 Therapy					
Subtotal (95% CI)	0	0		0.0 %	0.0 [0.0, 0.0]
Total events: 0 (Early amnioto	xmy/oxytocin), 0 (Conserv	vative management)			
Heterogeneity: not applicable					
Test for overall effect: not app	olicable				
Total (95% CI)	703	713	-	100.0 %	1.11 [0.61, 2.02]
Total events: 22 (Early amniot	tomy/oxytocin), 20 (Cons	ervative management)			
Heterogeneity: Chi ² = 0.07, c	df = 2 (P = 0.97); I ² =0.05	6			
Test for overall effect: Z = 0.3	35 (P = 0.72)				
Test for subgroup differences:	Not applicable				
			0.1 0.2 0.5 1 2 5 10		
			Favours early Favours conservat	live	

Analysis 1.13 Comparison 1 Early amniotomy and early oxytocin versus routine care on spontaneous labour, Outcome 13 Suboptimal or abnormal fetal heart tracing

Review: Early amniotomy and early oxytocin for prevention of, or therapy for, delay in first stage spontaneous labour compared with routine care

Comparison: 1 Early amniotomy and early oxytocin versus routine care on spontaneous labour

Outcome: 13 Suboptimal or abnormal fetal heart tracing

Study or subgroup	Early am- niotomy/oxytocin	Conservative management		Risk Ratio M-	Weight	Risk Ratio M-
	n/N	n/N	H,Kar	ndom,95% Cl		H,Random,959 Cl
I Prevention						
Lopez-Zeno 1992	3/351	6/354			100.0 %	0.50 [0.13, 2.00]
Subtotal (95% CI)	351	354			100.0 %	0.50 [0.13, 2.00]
Total events: 3 (Early amnioto	my/oxytocin), 6 (Conser	vative management)				
Heterogeneity: not applicable						
Test for overall effect: Z = 0.9	97 (P = 0.33)					
2 Therapy						
Subtotal (95% CI)	0	0			0.0 %	0.0 [0.0, 0.0]
Total events: 0 (Early amnioto	my/oxytocin), 0 (Conser	vative management)				
Heterogeneity: not applicable						
Test for overall effect: not app	blicable					
Total (95% CI)	351	354			100.0 %	0.50 [0.13, 2.00]
Total events: 3 (Early amnioto	my/oxytocin), 6 (Conser	vative management)				
Heterogeneity: not applicable						
Test for overall effect: Z = 0.9	97 (P = 0.33)					
Test for subgroup differences:	Not applicable					
			0.1 0.2 0.5	1 2 5 10		
			Favours early	Favours conservati	10	

Analysis 1.14 Comparison 1 Early amniotomy and early oxytocin versus routine care on spontaneous labour, Outcome 14 Fetal distress

Review: Early amniotomy and early oxytocin for prevention of, or therapy for, delay in first stage spontaneous labour compared with routine care

Comparison: 1 Early amniotomy and early oxytocin versus routine care on spontaneous labour

Outcome: 14 Fetal distress

Study or subgroup	Early am- niotomy/oxytocin n/N	Conservative management n/N	Risk Ratio M-H,Fixed,95% Cl	Weight	Risk Ratio M-H,Fixed,95% CI
I Prevention					
Sadler 2000	4/320	4/331		36.3 %	1.03 [0.26, 4.10]
Tabowei 2003	9/221	7/227		63.7 %	1.32 [0.50, 3.48]
Subtotal (95% CI)	541	558	-	100.0 %	1.22 [0.55, 2.69]
Total events: 13 (Early amnio Heterogeneity: $Chi^2 = 0.08$, o Test for overall effect: $Z = 0.4$	$df = 1 (P = 0.78); I^2 = 0.05$	0	9		
2 Therapy Subtotal (95% CI)	0	0		0.0 %	0.0 [0.0, 0.0]
Total events: 0 (Early amnioto Heterogeneity: not applicable		vative management)			
Test for overall effect: not app Total (95% CI)	541	558	-	100.0 %	1.22 [0.55, 2.69]
Total events: 13 (Early annio Heterogeneity: Chi ² = 0.08, c Test for overall effect: $Z = 0.4$ Test for subgroup differences	tomy/oxytocin), 11 (Cons if = 1 (P = 0.78); 1 ² =0.05 19 (P = 0.63)	ervative managemen	t)		
			0.1 0.2 0.5 1 2 5 10 Favours early Favours conserva	tive	

Analysis 1.15 Comparison 1 Early amniotomy and early oxytocin versus routine care on spontaneous labour, Outcome 15 Admission to special care nursery

Review: Early amniotomy and early oxytocin for prevention of, or therapy for, delay in first stage spontaneous labour compared with routine care

Comparison: 1 Early amniotomy and early oxytocin versus routine care on spontaneous labour

Outcome: 15 Admission to special care nursery

Study or subgroup	Early am- niotomy/oxytocin	Conservative management	Risk Ratio M-	Weight	Risk Ratio M-
	n/N	n/N	H,Random,95% Cl		H,Random,95 Cl
I Prevention					
Br art 1992	79/987	64/977	-	35.3 %	1.22 [0.89, 1.68]
Cammu 1996	3/152	8/154		5.1 %	0.38 [0.10, 1.41]
Lopez-Zeno 1992	14/351	11/354		12.4 %	1.28 [0.59, 2.79]
Rogers 1997	1/200	4/205	· · · · · · · · · · · · · · · · · · ·	1.9 %	0.26 [0.03, 2.27]
Sadler 2000	17/320	16/331		15.7 %	1.10 [0.57, 2.14]
Tabowei 2003	40/221	36/227		28.3 %	1.14 [0.76, 1.72]
Subtotal (95% CI)	2231	2248	•	98.8 %	1.13 [0.91, 1.41]
Total events: 154 (Early amnie	otomy/oxytocin), 139 (Co	nservative managem	ent)		
Heterogeneity: Tau ² = 0.0; C		-			
Test for overall effect: $Z = 1$.	100000 0000 0000 0000 0000				
2 Therapy	,				
Cluett 2004	0/50	6/49	•	1.2 %	0.08 [0.00, 1.30]
					0.00 [0.00, 1.50]
Subtotal (95% CI)	50	49		1.2 %	0.08 [0.00, 1.30]
Subtotal (95% CI) Total events: 0 (Early amnioto	20			1.2 %	
(omy/oxytocin), 6 (Conser			1.2 %	
Total events: 0 (Early amnioto	omy/oxytocin), 6 (Consen			1.2 %	
Total events: 0 (Early amnioto Heterogeneity: not applicable	omy/oxytocin), 6 (Consen			1.2 % 100.0 %	
Total events: 0 (Early amnioto Heterogeneity: not applicable Test for overall effect: Z = 1.7 Total (95% CI)	omy/oxytocin), 6 (Conserve e 78 (P = 0.075) 2281	vative management) 2297	ent)		0.08 [0.00, 1.30]
Total events: 0 (Early amnioto Heterogeneity: not applicable Test for overall effect: Z = 1.7 Total (95% CI) Total events: 154 (Early amnio	omy/oxytocin), 6 (Consen e 78 (P = 0.075) 2281 otomy/oxytocin), 145 (Co	vative management) 2297 nservative management	int)		0.08 [0.00, 1.30]
Total events: 0 (Early amnioto Heterogeneity: not applicable Test for overall effect: $Z = 1.7$	omy/oxytocin), 6 (Consen 78 (P = 0.075) 2281 otorny/oxytocin), 145 (Co Chi ² = 8,37, df = 6 (P = 0	vative management) 2297 nservative management	ent)		0.08 [0.00, 1.30]
Total events: 0 (Early amnioto Heterogeneity: not applicable Test for overall effect: Z = 1.7 Total (95% CI) Total events: 154 (Early amni Heterogeneity: Tau ² = 0.04; 6	omy/oxytocin), 6 (Consense 78 (P = 0.075) 2281 otomy/oxytocin), 145 (Co Chi ² = 8.37, df = 6 (P = 0 30 (P = 0.76)	vative management) 2297 nservative manageme \21); ² =28%	mt)		0.08 [0.00, 1.30]
Total events: 0 (Early armiote Heterogeneity: not applicable Test for overall effect: Z = 1.7 Total (95% CI) Total events: 154 (Early armii Heterogeneity: Tau ² = 0.04; o Test for overall effect: Z = 0.3	omy/oxytocin), 6 (Consense 78 (P = 0.075) 2281 otomy/oxytocin), 145 (Co Chi ² = 8.37, df = 6 (P = 0 30 (P = 0.76)	vative management) 2297 nservative manageme \21); ² =28%	int)		0.08 [0.00, 1.30]
Total events: 0 (Early armiote Heterogeneity: not applicable Test for overall effect: Z = 1.7 Total (95% CI) Total events: 154 (Early armii Heterogeneity: Tau ² = 0.04; o Test for overall effect: Z = 0.3	omy/oxytocin), 6 (Consense 78 (P = 0.075) 2281 otomy/oxytocin), 145 (Co Chi ² = 8.37, df = 6 (P = 0 30 (P = 0.76)	vative management) 2297 nservative manageme \21); ² =28%	nt)		0.08 [0.00, 1.30]

.

Analysis 1.16 Comparison 1 Early amniotomy and early oxytocin versus routine care on spontaneous labour, Outcome 16 Seizure/neurological abnormalities

Review: Early amniotomy and early oxytocin for prevention of, or therapy for, delay in first stage spontaneous labour compared with routine care

Comparison: 1 Early amniotomy and early oxytocin versus routine care on spontaneous labour

Outcome: 16 Seizure/neurological abnormalities

Study or subgroup	Early am- niotomy/oxytocin	Conservative management	Risk Ratio	Weight	Risk Ratio M-H.Fixed.95% CI
	n/N	n/N	M-H,Fixed,95% CI		M-H,Fixed,95% CI
I Prevention					
Br art 1992	4/985	5/976		83.5 %	0.79 [0.21, 2.94]
Lopez-Zeno 1992	1/351	1/354	••	16.5 %	1.01 [0.06, 16.06]
Subtotal (95% CI)	1336	1330		100.0 %	0.83 [0.25, 2.71]
Total events: 5 (Early amnioto	my/oxytocin), 6 (Conser	vative management)			
Heterogeneity: Chi ² = 0.02, c	$f = 1 (P = 0.88); I^2 = 0.05$	6			
Test for overall effect: Z = 0.3	II (P = 0.76)				
2 Therapy					
Subtotal (95% CI)	0	0		0.0 %	0.0 [0.0, 0.0]
Total events: 0 (Early amnioto	my/oxytocin), 0 (Conser	vative management)			
Heterogeneity: not applicable					
Test for overall effect: not app	blicable				
Total (95% CI)	1336	1330		100.0 %	0.83 [0.25, 2.71]
Total events: 5 (Early amnioto	my/oxytocin), 6 (Conser	vative management)			
Heterogeneity: Chi ² = 0.02, o	$ff = 1 (P = 0.88); I^2 = 0.05$	6			
Test for overall effect: $Z = 0.3$	II (P = 0.76)				
Test for subgroup differences:	Not applicable				
			0.1 0.2 0.5 1 2 5 10		
			Favours early Favours conserva	tine	

Analysis 1.17 Comparison 1 Early amniotomy and early oxytocin versus routine care on spontaneous labour, Outcome 17 Jaundice or hyperbilirubinemia

Review: Early amniotomy and early oxytocin for prevention of, or therapy for, delay in first stage spontaneous labour compared with routine care

Comparison: 1 Early amniotomy and early oxytocin versus routine care on spontaneous labour

Outcome: 17 Jaundice or hyperbilirubinemia

Study or subgroup	Early am- niotomy/oxytocin	Conservative management	Risk Ratio	Weight	Risk Ratio
	n/N	n/N M-H,Fixed,95% Cl			M-H,Fixed,95% CI
I Prevention					
Br art 1992	32/956	28/957	-	90.4 %	1.14 [0.69, 1.88]
Cammu 1996	2/152	3/154		9.6 %	0.68 [0.11, 3.99]
Subtotal (95% CI)	1108	1111	+	100.0 %	1.10 [0.68, 1.77]
Total events: 34 (Early amnio	tomy/oxytocin), 31 (Cons	ervative management	t)		
Heterogeneity: Chi ² = 0.31, o	$f = 1 (P = 0.58); 1^2 = 0.05$	6			
Test for overall effect: Z = 0.3	89 (P = 0.70)				
2 Therapy					
Subtotal (95% CI)	0	0		0.0 %	0.0 [0.0, 0.0]
Total events: 0 (Early amnioto	omy/oxytocin), 0 (Conser	vative management)			
Heterogeneity: not applicable					
Test for overall effect: not app	blicable				
Total (95% CI)	1108	1111	+	100.0 %	1.10 [0.68, 1.77]
Total events: 34 (Early amnio	tomy/oxytocin), 31 (Cons	ervative management	t)		
Heterogeneity: Chi ² = 0.31, o	$f = 1 (P = 0.58); I^2 = 0.05$	б			
Test for overall effect: Z = 0.3	89 (P = 0.70)				
Test for subgroup differences	Not applicable				
			0.1 0.2 0.5 1 2 5 10		
			Favours early Favours conservat	ti an	

Analysis 1.18 Comparison 1 Early amniotomy and early oxytocin versus routine care on spontaneous labour, Outcome 18 Satisfied with labour experience

Review: Early amniotomy and early oxytocin for prevention of, or therapy for, delay in first stage spontaneous labour compared with routine care

Comparison: 1 Early amniotomy and early oxytocin versus routine care on spontaneous labour

Outcome: 18 Satisfied with labour experience

Study or subgroup	Early am- niotomy/oxytocin n/N	Conservative management n/N	Risk Ratio M-H,Fixed,95% Cl	Weight	Risk Ratio M-H,Fixed,95% CI
Prevention					
Br art 1992	930/989	910/979		80.7 %	1.01 [0.99, 1.04]
Sadler 2000	190/243	169/225	•	15.5 %	1.04 [0.94, 1.15]
Subtotal (95% CI)	1232	1204		96.2 %	1.02 [0.99, 1.04]
Total events: 1120 (Early amn	niotomy/oxytocin), 1079 (Conservative management	nt)		
Heterogeneity: Chi ² = 0.37, c	$f = 1 (P = 0.54); I^2 = 0.05$	6			
Test for overall effect: Z = 1.2	25 (P = 0.21)				
2 Therapy					
Cluett 2004	42/88	44/94		3.8 %	1.02 [0.75, 1.39]
Subtotal (95% CI)	88	94	+	3.8 %	1.02 [0.75, 1.39]
Total events: 42 (Early amniot	tomy/oxytocin), 44 (Cons	ervative management)			
Heterogeneity: not applicable					
Test for overall effect: Z = 0.1	2 (P = 0.90)				
Total (95% CI)	1320	1298		100.0 %	1.02 [0.99, 1.04]
Total events: 1162 (Early amn	iotomy/oxytocin), 1123 (Conservative managemen	nt)		
Heterogeneity: Chi ² = 0.38, o	$df = 2 (P = 0.83); I^2 = 0.05$	6			
Test for overall effect: Z = 1.1	8 (P = 0.24)				
Test for subgroup differences:	Chi ² = 0.00, df = 1 (P =	0.98), l ² =0.0%			
		(0.1 0.2 0.5 1 2 5 10		
			Favours early Favours conserva	tive	

Analysis 2.1 Comparison 2 Early amniotomy and early oxytocin versus routine care on spontaneous labour (Sensitivity analyses: active management trials excluded), Outcome 1 Caesarean section rate

Review: Early amniotomy and early oxytocin for prevention of, or therapy for, delay in first stage spontaneous labour compared with routine care

Comparison: 2 Early amniotomy and early oxytocin versus routine care on spontaneous labour (Sensitivity analyses: active management trials excluded)

Outcome: 1 Caesarean section rate

Study or subgroup	Early am- niotomy/oxytocin	Conservative management	Risk Ratio M-	Weight	Risk Ratio M-
	n/N	n/N	H,Random,95% Cl		H,Random,95% Cl
I Prevention					
Br art 1992	45/989	47/979	+	20.4 %	0.95 [0.64, 1.41]
Cammu 1996	6/152	4/154		2.1 %	1.52 [0.44, 5.28]
Cohen 1987	10/75	11/75		5.2 %	0.91 [0.41, 2.01]
Lopez-Zeno 1992	37/351	50/354	-	20.5 %	0.75 [0.50, 1.11]
Sadler 2000	30/320	32/331	+	14.5 %	0.97 [0.60, 1.56]
Serman 1995	7/75	14/70		4.5 %	0.47 [0.20, 1.09]
Somprasit 2005	38/320	94/640	-	26.2 %	0.81 [0.57, 1.15]
Subtotal (95% CI)	2282	2603	•	93.3 %	0.84 [0.70, 1.01]
Total events: 173 (Early amnie	otomy/oxytocin), 252 (Co	inservative management)		
Heterogeneity: Tau ² = 0.0; Cl	hi ² = 3.85, df = 6 (P = 0.	70); l ² =0.0%			
Test for overall effect: Z = 1.8	2 (P = 0.069)				
2 Therapy					
Blanch 1998	5/21	2/19		1.4 %	2.26 [0.50, 10.32]
Cluett 2004	11/50	8/49		4.8 %	1.35 [0.59, 3.06]
Nachum 2010	1/71	1/70		0.4 %	0.99 [0.06, 15.45]
Subtotal (95% CI)	142	138	•	6.7 %	1.47 [0.73, 2.96]
Total events: 17 (Early amniot	tomy/oxytocin), 11 (Cons	ervative management)			
Heterogeneity: Tau ² = 0.0; Cl	hi ² = 0.43, df = 2 (P = 0.	80); l ² =0.0%			
Test for overall effect: Z = 1.0	9 (P = 0.28)				
Total (95% CI)	2424	2741	•	100.0 %	0.87 [0.73, 1.05]
Total events: 190 (Early amnie	otomy/oxytocin), 263 (Co	inservative management)		
Heterogeneity: Tau ² = 0.0; Cl	hi ² = 6.59, df = 9 (P = 0,	68); l ² =0.0%			
Test for overall effect: Z = 1.4					
Test for subgroup differences:	Chi ² = 2.31, df = 1 (P =	0.13), l ² =57%			
		and a second sec			
			0.01 0.1 1 10 100		
		0	Favours early Favours conser	entires.	

Analysis 2.2 Comparison 2 Early amniotomy and early oxytocin versus routine care on spontaneous labour (Sensitivity analyses: active management trials excluded), Outcome 2 Spontaneous vaginal delivery

Review: Early amniotomy and early oxytocin for prevention of, or therapy for, delay in first stage spontaneous labour compared with routine care

Comparison: 2 Early amniotomy and early oxytocin versus routine care on spontaneous labour (Sensitivity analyses: active management trials excluded)

Outcome: 2 Spontaneous vaginal delivery

I Prevention Br art 1992 661/989 657/979 Cammu 1996 119/152 122/154 Cohen 1987 59/75 61/75 Lopez-Zeno 1992 225/351 205/354	37.9 % 7.0 % 3.5 %	1.00 [0.94, 1.06] 0.99 [0.88, 1.11]
Cammu 1996 119/152 122/154 Cohen 1987 59/75 61/75 Lopez-Zeno 1992 225/351 205/354	7.0 %	
Cohen 1987 59/75 61/75 Lopez-Zeno 1992 225/351 205/354		C111 8803 990
Lopez-Zeno 1992 225/351 205/354	3.5 %	0.77 [0.00, 1.11]
		0.97 [0.82, 1.14]
	11.7 %	1.11 [0.98, 1.25]
Sadler 2000 227/320 245/331	13.8 %	0.96 [0.87, 1.05]
Serman 1995 54/75 43/70	2.6 %	1.17 [0.93, 1.48]
Somprasit 2005 244/320 455/640	17.4 %	1.07 [0.99, 1.16]
Subtotal (95% CI) 2282 2603	93.8 %	1.02 [0.98, 1.06]
2 Therapy		
Blanch 1998 13/21 14/19	0.8 %	0.84 [0.55, 1.29]
Cluett 2004 25/50 25/51	1.4 %	1.02 [0.69, 1.51]
Nachum 2010 66/71 68/70	3.9 %	0.96 [0.89, 1.03]
Subtotal (95% CI) 142 140 🔶	6.2 %	0.96 [0.85, 1.08]
Total events: 104 (Early amniotomy/oxytocin), 107 (Conservative management) Heterogeneity: $Chi^2 = 0.45$, df = 2 (P = 0.80); l ² =0.0% Test for overall effect: Z = 0.75 (P = 0.45)		
Total (95% CI) 2424 2743 •	100.0 %	1.02 [0.98, 1.05]
Total events: 1693 (Early amniotomy/oxytocin), 1895 (Conservative management)		
Heterogeneity: Chi ² = 11.00, df = 9 (P = 0.28); l ² = 18%		
Test for overall effect: $Z = 0.95$ (P = 0.34)		
Test for subgroup differences: $Chi^2 = 1.11$, df = 1 (P = 0.29), $I^2 = 10\%$		
0.5 0.7 1 1.5 2		

Analysis 2.3 Comparison 2 Early amniotomy and early oxytocin versus routine care on spontaneous labour (Sensitivity analyses: active management trials excluded), Outcome 3 Instrumental vaginal delivery (forceps or vacuum, or both)

Review: Early amniotomy and early oxytocin for prevention of, or therapy for, delay in first stage spontaneous labour compared with routine care

Comparison: 2 Early amniotomy and early oxytocin versus routine care on spontaneous labour (Sensitivity analyses: active management trials excluded)

Outcome: 3 Instrumental vaginal delivery (forceps or vacuum, or both)

Study or subgroup	Early am- niotomy/oxytocin	Conservative management	Risk Ratio	Weight	Risk Rati	
	n/N	n/N	M-H,Fixed,95% CI		M-H,Fixed,95% CI	
Prevention						
Br art 1992	284/989	275/979		51.1 %	1.02 [0.89, 1.18	
Cammu 1996	27/152	28/154	-	5.1 %	0.98 [0.61, 1.58	
Cohen 1987	6/75	3/75	<u> </u>	0.6 %	2.00 [0.52, 7.70	
Lopez-Zeno 1992	89/351	99/354	-	18.2 %	0.91 [0.71, 1.16	
Sadler 2000	63/320	54/331	+	9.8 %	1.21 [0.87, 1.68	
Serman 1995	14/75	13/70		2.5 %	1.01 [0.51, 1.99	
Somprasit 2005	38/320	91/640	-	11.2 %	0.84 [0.59, 1.19	
Subtotal (95% CI)	2282	2603		98.5 %	1.00 [0.90, 1.11	
Total events: 521 (Early amnic	otomy/oxytocin), 563 (Co	nservative management	0		• • • • • • • • • • • • • • • • • • • •	
-leterogeneity: Chi ² = 3.98, d			·			
Test for overall effect: $Z = 0.0$						
2 Therapy						
Blanch 1998	3/21	3/19		0.6 %	0.90 [0.21, 3.96	
Cluett 2004	4/50	4/49		0.7 %	0.98 [0.26, 3.70	
Nachum 2010	4/71	1/70		0.2 %	3.94 [0.45, 34.41	
Subtotal (95% CI)	142	138	-	1.5 %	1.32 [0.55, 3.13	
Total events: 11 (Early amniot	omv/oxvtocin), 8 (Conse	rvative management)			•	
-leterogeneity: Chi ² = 1.42, d		0 ,				
lest for overall effect: $Z = 0.6$	2 (P = 0.54)					
Total (95% CI)	2424	2741	•	100.0 %	1.01 [0.91, 1.12	
Total events: 532 (Early amnio	otomy/oxytocin), 571 (Cc	nservative management)			
Heterogeneity: Chi ² = 5.53, d	$f = 9 (P = 0.79); I^2 = 0.05$	6	6			
Test for overall effect: $Z = 0.1$	0 (P = 0.92)					
lest for subgroup differences:	Chi ² = 0.38, df = 1 (P =	0.54), 12 =0.0%				
5 1		,				

Analysis 2.4 Comparison 2 Early amniotomy and early oxytocin versus routine care on spontaneous labour (Sensitivity analyses: active management trials excluded), Outcome 4 Length of first stage of labour

Review: Early amniotomy and early oxytocin for prevention of, or therapy for, delay in first stage spontaneous labour compared with routine care

Comparison: 2 Early amniotomy and early oxytocin versus routine care on spontaneous labour (Sensitivity analyses: active management trials excluded) Outcome: 4 Length of first stage of labour

I Prevention	N	Mean(SD)			Dillei	rence	Weight	Difference
I Prevention		riean(SD)	Ν	Mean(SD)	IV,Rando	m,95% Cl		IV,Random,95% CI
Lopez-Zeno 1992	314	5.05 (2.33)	304	6.72 (3.64)			33.3 %	-1.67 [-2.15, -1.19]
Somprasit 2005	320	8.97 (4.05)	640	9.82 (4.4)			32.1 %	-0.85 [-1.41, -0.29]
Subtotal (95% CI)	634		944		1		65.4 %	-1.27 [-2.08, -0.47]
Heterogeneity: Tau ² = 0.27; C	$Chi^2 = 4.72, d$	f = 1 (P = 0.03	i); l ² =79%					
Test for overall effect: $Z = 3.1$	I (P = 0.001	?)						
2 Therapy								
Cluett 2004	50	10.26 (3.75)	49	10.47 (3.69)	- 1		17.1 %	-0.21 [-1.68, 1.26]
Nachum 2010	71	4.72 (3.88)	70	7.67 (4.75)			17.5 %	-2.95 [-4.38, -1.52]
Subtotal (95% CI)	121		119		•		34.6 %	-1.58 [-4.27, 1.10]
Heterogeneity: Tau ² = 3.21; C	$Chi^2 = 6.87, d$	f = 1 (P = 0.01); l ² =85%					
Test for overall effect: $Z = 1.1$	6 (P = 0.25)							
Total (95% CI)	755		1063				100.0 %	-1.38 [-2.20, -0.56]
Heterogeneity: Tau ² = 0.46; C	Chi ² = 11.86,	df = 3 (P = 0.0)	 i); l² =75% 					
Test for overall effect: $Z = 3.3$	I (P = 0.000	94)						
Test for subgroup differences:	Chi ² = 0.05,	df = 1 (P = 0.8)	33), l ² =0.0%					
						1	ī	

Analysis 2.5 Comparison 2 Early amniotomy and early oxytocin versus routine care on spontaneous labour (Sensitivity analyses: active management trials excluded), Outcome 5 Duration of labour (duration in hours from admission in labour)

Review: Early amniotomy and early oxytocin for prevention of, or therapy for, delay in first stage spontaneous labour compared with routine care

Comparison: 2 Early amniotomy and early oxytocin versus routine care on spontaneous labour (Sensitivity analyses: active management trials excluded)

Outcome: 5 Duration of labour (duration in hours from admission in labour)

Study or subgroup	Early am- niotomy/oxyto	cin	Conservative management		Mean Difference	Weight	Mear Difference
	N	Mean(SD)	N	Mean(SD)	IV,Random,95% CI		IV,Random,95% C
I Prevention							
Br art 1992	989	6.33 (2.7)	979	6.6 (2.8)	-	21.4 %	-0.27 [-0.51, -0.03
Cohen 1987	66	7.8 (3.7)	65	8 (3.3)	+	11.9 %	-0.20 [-1.40, 1.00
Lopez-Zeno 1992	314	6.49 (2.75)	304	8.15 (3.89)	-	18.9 %	-1.66 [-2.19, -1.13
Serman 1995	75	4.92 (1.17)	70	5.5 (1.35)	-	20.1 %	-0.58 [-0.99, -0.17
Somprasit 2005	320	8.99 (4.36)	640	10.17 (4.41)	•	18.4 %	-1.18 [-1.77, -0.59
Subtotal (95% CI)	1764		2058		•	90.8 %	-0.81 [-1.36, -0.25]
Heterogeneity: Tau ² = 0.3	32; Chi ² = 26.43,	df = 4 (P = 0.0	00003); I ² =85%				
Test for overall effect: Z =	= 2.82 (P = 0.004	8)					
2 Therapy							
Nachum 2010	71	5.2 (4.08)	70	8.3 (5.1)		9.2 %	-3.10 [-4.63, -1.57
Subtotal (95% CI)	71		70		•	9.2 %	-3.10 [-4.63, -1.57]
Heterogeneity: not applic	able						
Test for overall effect: Z =	= 3.98 (P = 0.000	068)					
Total (95% CI)	1835		2128		•	100.0 %	-1.02 [-1.62, -0.41]
Heterogeneity: Tau ² = 0.4	43; Chi ² = 36.76,	df = 5 (P<0.00	0001); l ² =86%				
Test for overall effect: Z =	= 3.28 (P = 0.001	0)					
Test for subgroup differen	nces: Chi ² = 7.66,	df = 1 (P = 0.0	01), l² =87%				

Analysis 2.6 Comparison 2 Early amniotomy and early oxytocin versus routine care on spontaneous labour (Sensitivity analyses: active management trials excluded), Outcome 6 Use of epidural analgesia

Review: Early amniotomy and early oxytocin for prevention of, or therapy for, delay in first stage spontaneous labour compared with routine care

Comparison: 2 Early amniotomy and early oxytocin versus routine care on spontaneous labour (Sensitivity analyses: active management trials excluded) Outcome: 6 Use of epidural analgesia

Study or subgroup	Early am- niotomy/oxytocin	Conservative management	Risk Ratio M-	Weight	Risk Ratio M-
	n/N	n/N	H,Random,95% Cl		H,Random,95 Cl
I Prevention					
Br art 1992	665/989	611/979	-	39.4 %	1.08 [1.01, 1.15]
Cammu 1996	48/152	44/154		3.3 %	1.11 [0.78, 1.56]
Lopez-Zeno 1992	253/351	255/354		27.9 %	1.00 [0.91, 1.10]
Sadler 2000	156/320	149/331		12.3 %	1.08 [0.92, 1.28]
Serman 1995	57/75	58/70		12.0 %	0.92 [0.78, 1.08]
Subtotal (95% CI)	1887	1888	•	94.9 %	1.04 [0.98, 1.10]
Total events: 1179 (Early amr	niotomy/oxytocin), 1117 (Conservative manag	ement)		
Heterogeneity: Tau ² = 0.00; (
Test for overall effect: $Z = 1.3$	eres constants and a				
2 Therapy					
Blanch 1998	7/21	9/19	·	0.7 %	0.70 [0.33, 1.52]
Cluett 2004	33/50	23/49		3.0 %	1.41 [0.98, 2.01]
Nachum 2010	18/71	21/70	•	1.4 %	0.85 [0.49, 1.44]
Subtotal (95% CI)	142	138		5.1 %	1.02 [0.66, 1.59]
Total events: 58 (Early amnio	tomy/oxytocin), 53 (Cons	ervative managemen	rt)		
Heterogeneity: Tau ² = 0.08; 0	Chi ² = 4.16, df = 2 (P = 0	0.13); 1 ² =52%			
Test for overall effect: $Z = 0$.	10 (P = 0.92)				
Total (95% CI)	2029	2026	•	100.0 %	1.04 [0.97, 1.11]
Total events: 1237 (Early amr	niotomy/oxytocin), 1170 (Conservative manag	ement)		
Heterogeneity: Tau ² = 0.00; 0	Chi ² = 8.73, df = 7 (P = 0	0.27); l ² =20%			
Test for overall effect: Z = 1.	16 (P = 0.24)				
Test for subgroup differences	: Chi ² = 0.01, df = 1 (P =	0.94), l ² =0.0%			
			0.5 0.7 1 1.5 2		
			Favours early Favours conser	active	

Analysis 2.7 Comparison 2 Early amniotomy and early oxytocin versus routine care on spontaneous labour (Sensitivity analyses: active management trials excluded), Outcome 7 Postpartum haemorrhage (greater than 500 ml)

Review: Early amniotomy and early oxytocin for prevention of, or therapy for, delay in first stage spontaneous labour compared with routine care

Comparison: 2 Early amniotomy and early oxytocin versus routine care on spontaneous labour (Sensitivity analyses: active management trials excluded) Outcome: 7 Postpartum haemorrhage (greater than 500 ml)

Study or subgroup	Early am- niotomy/oxytocin	Conservative management	Risk Ratio M-	Weight	Risk Ratio M-
	n/N	n/N	H,Random,95% Cl		H,Random,95 Cl
I Prevention					
Br art 1992	43/649	48/521	-	47.8 %	0.72 [0.48, 1.07]
Sadler 2000	48/320	47/331	+	50.0 %	1.06 [0.73, 1.53]
Subtotal (95% CI)	969	852	•	97.8 %	0.88 [0.60, 1.28]
Total events: 91 (Early amnic	tomy/oxytocin), 95 (Con	servative management	t)		
Heterogeneity: Tau ² = 0.04;	Chi ² = 1.93, df = 1 (P =	0.16); l ² =48%			
Test for overall effect: Z = 0.	68 (P = 0.49)				
2 Therapy					
Nachum 2010	3/71	0/70		2.2 %	6.90 [0.36, 131.23]
Subtotal (95% CI)	71	70		2.2 %	6.90 [0.36, 131.23]
Total events: 3 (Early amniot	omy/oxytocin), 0 (Conse	vative management)			
Heterogeneity: not applicable	e				
Test for overall effect: $Z = 1$.	29 (P = 0.20)				
Total (95% CI)	1040	922	+	100.0 %	0.92 [0.59, 1.43]
Total events: 94 (Early amnic	tomy/oxytocin), 95 (Con	servative management	t)		
Heterogeneity: Tau ² = 0.07;	Chi ² = 3.80, df = 2 (P =	0.15); l ² =47%			
Test for overall effect: $Z = 0$.	39 (P = 0.70)				
Test for subgroup differences	$: Chi^2 = 1.86, df = 1 (P)$	= 0.17), l ² =46%			
			0.01 0.1 1 10 100		

Analysis 2.8 Comparison 2 Early amniotomy and early oxytocin versus routine care on spontaneous labour (Sensitivity analyses: active management trials excluded), Outcome 8 Maternal blood transfusion

Review: Early amniotomy and early oxytocin for prevention of, or therapy for, delay in first stage spontaneous labour compared with routine care

Comparison: 2 Early amniotomy and early oxytocin versus routine care on spontaneous labour (Sensitivity analyses: active management trials excluded) Outcome: 8 Maternal blood transfusion

Study or subgroup	Early am- niotomy/oxytocin	Conservative management	Risk Ratio M- H.Random,95%	Weight	Risk Ratio M- H,Random,959
	n/N	n/N	H,Kandom,95% Cl		H,Kandom,959 Cl
1 Prevention					
Br art 1992	9/987	1/979		34.9 %	8.93 [1.13, 70.33]
Cammu 1996	2/152	3/154		40.0 %	0.68 [0.11, 3.99]
Lopez-Zeno 1992	1/351	1/354	-	25.1 %	1.01 [0.06, 16.06]
Subtotal (95% CI)	1490	1487		100.0 %	1.84 [0.32, 10.48]
Total events: 12 (Early amnio	tomy/oxytocin), 5 (Conse	ervative management)			
Heterogeneity: Tau ² = 1.15;	Chi ² = 3.90, df = 2 (P =	0.14); 12 =49%			
Test for overall effect: Z = 0.	69 (P = 0.49)				
2 Therapy					
Subtotal (95% CI)	0	0		0.0 %	0.0 [0.0, 0.0]
Total events: 0 (Early amniote	omy/oxytocin), 0 (Conser	vative management)			
Heterogeneity: not applicable					
Test for overall effect: not ap	plicable				
Total (95% CI)	1490	1487	-	100.0 %	1.84 [0.32, 10.48]
Total events: 12 (Early amnio	tomy/oxytocin), 5 (Conse	ervative management)			
Heterogeneity: Tau ² = 1.15;	Chi ² = 3.90, df = 2 (P =	0.14); 12 =49%			
Test for overall effect: Z = 0.	69 (P = 0.49)				
Test for subgroup differences	Not applicable				
			0.01 0.1 1 10 10	D	

Analysis 2.9 Comparison 2 Early amniotomy and early oxytocin versus routine care on spontaneous labour (Sensitivity analyses: active management trials excluded), Outcome 9 Postpartum fever or infection

Review: Early amniotomy and early oxytocin for prevention of, or therapy for, delay in first stage spontaneous labour compared with routine care

Comparison: 2 Early amniotomy and early oxytocin versus routine care on spontaneous labour (Sensitivity analyses: active management trials excluded)

Outcome: 9 Postpartum fever or infection

Study or subgroup	Early am- niotomy/oxytocin	Conservative management		1-	Weight	Risk Ratio M-
	n/N	n/N	H,Random	n,95% Cl		H,Random,95% Cl
I Prevention						
Cammu 1996	8/152	4/154			15.0 %	2.03 [0.62, 6.59]
Lopez-Zeno 1992	8/351	16/354			25.0 %	0.50 [0.22, 1.16]
Somprasit 2005	26/320	59/640	+		48.4 %	0.88 [0.57, 1.37]
Subtotal (95% CI)	823	1148	+		88.4 %	0.87 [0.48, 1.58]
Total events: 42 (Early amniot	tomy/oxytocin), 79 (Cons	ervative managemer	nt)			
Heterogeneity: Tau ² = 0.13; 0	$Chi^2 = 3.61, df = 2 (P = 0)$	0.16); 12 =45%				
Test for overall effect: Z = 0.4	45 (P = 0.65)					
2 Therapy						
Cluett 2004	5/50	3/49		_	11.6 %	1.63 [0.41, 6.47]
Subtotal (95% CI)	50	49	-	-	11.6 %	1.63 [0.41, 6.47]
Total events: 5 (Early amnioto	omy/oxytocin), 3 (Conser	vative management)				
Heterogeneity: not applicable						
Test for overall effect: Z = 0.7	70 (P = 0.48)					
Total (95% CI)	873	1197	+		100.0 %	0.93 [0.56, 1.55]
Total events: 47 (Early amniot	tomy/oxytocin), 82 (Cons	ervative managemer	nt)			
Heterogeneity: Tau ² = 0.09; 0	$Chi^2 = 4.39, df = 3 (P = 0)$	0.22); I ² =32%				
Test for overall effect: Z = 0.2	27 (P = 0.79)					
Test for subgroup differences	Chi ² = 0.67, df = 1 (P =	0.41), 12 =0.0%				
0						
			0.01 0.1 1	10 100		
			Favours early F	Favours conserv	vative	

Analysis 2.10 Comparison 2 Early amniotomy and early oxytocin versus routine care on spontaneous labour (Sensitivity analyses: active management trials excluded), Outcome 10 Apgar score less than seven after five minutes

Review: Early amniotomy and early oxytocin for prevention of, or therapy for, delay in first stage spontaneous labour compared with routine care

Comparison: 2 Early amniotomy and early oxytocin versus routine care on spontaneous labour (Sensitivity analyses: active management trials excluded) Outcome: 10 Apgar score less than seven after five minutes

0.967 10.97 5/152 4/15 1/351 1/35 1/320 0/33 810 181 inj, 15 (Conservative mana 9/92); l ² = 0.0% 1/21 0/1	4	•	62.7 % 24.8 % 6.2 % 3.1 % 96.7 %	0.99 [0.41, 2.37] 1.27 [0.35, 463] 1.01 [0.06, 16.66] 3.10 [0.13, 75.89] 1.13 [0.57, 2.22]
5/152 4/15 1/351 1/35 1/320 0/33 810 1811 in), 15 (Conservative mana, 192); l ² =0.0%	4	•	24.8 % 6.2 % 3.1 %	1.27 [0.35, 4.63] 1.01 [0.06, 16.06] 3.10 [0.13, 75.89]
1/351 1/35 1/320 0/33 810 181 in), 15 (Conservative mana, 192); 1 ² =0.0%	4 — 1 - 5	•	6.2 % 3.1 %	1.01 [0.06, 16.06 3.10 [0.13, 75.89
1/320 0/33 810 181 0 in), 15 (Conservative mana .92); I ² =0.0%	5	•	3.1 %	3.10 [0.13, 75.89]
810 1811 in), 15 (Conservative mana, 92); 1 ² =0.0%	5	•		
in), 15 (Conservative mana, 0.92); 1 ² =0.0%)		-	96.7 %	1.13 [0.57, 2.22]
0.92); l ² =0.0%	gement)			
101 00				
101 0/1				
1/21 0/1	9 –		3.3 %	2.73 [0.12, 63.19
21 1) -		3.3 %	2.73 [0.12, 63.19]
	ment)			
	5	+	100.0 %	1.18 [0.61, 2.29]
in), 15 (Conservative mana, 0.94); 1² =0.0%)	gement)			
)	831 183 9 n), 15 (Conservative manaj 94); 1 ² =0.0%	831 1835 n), IS (Conservative management) 94); I ² =0.0% .df = I (P = 0.59), I ² =0.0%	831 1835 n). 15 (Conservative management) 94); P =0.0% df = 1 (P = 0.59), P =0.0% 0.01 0.1 10 100	831 1835 100.0 % h). I5 (Conservative management) 94); I ² = 0.0% df = 1 (P = 0.59), I ² = 0.0% 0.01 0.1 1 10 100

Analysis 2.11 Comparison 2 Early amniotomy and early oxytocin versus routine care on spontaneous labour (Sensitivity analyses: active management trials excluded), Outcome 11 Acidosis as defined abnormal arterial cord pH (pH less than 7.10 or 7.20)

Review: Early amniotomy and early oxytocin for prevention of, or therapy for, delay in first stage spontaneous labour compared with routine care

Comparison: 2 Early amniotomy and early oxytocin versus routine care on spontaneous labour (Sensitivity analyses: active management trials excluded)

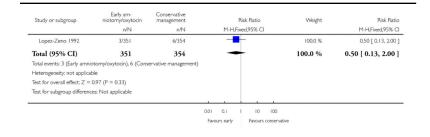
Outcome: 11 Acidosis as defined abnormal arterial cord pH (pH less than 7.10 or 7.20)

Study or subgroup	Early am- niotomy/oxytocin	Conservative management	P	lisk Ratio	Weight	Risk Ratio
	n/N	n/N	M-H,Fix	ed,95% Cl		M-H,Fixed,95% CI
I Prevention						
Cammu 1996	7/152	7/154	-	-	38.8 %	1.01 [0.36, 2.82]
Lopez-Zeno 1992	13/351	11/354	-	-	61.2 %	1.19 [0.54, 2.62]
Subtotal (95% CI)	503	508	•	•	100.0 %	1.12 [0.60, 2.10]
Total events: 20 (Early amniot	omy/oxytocin), 18 (Cons	ervative management)				
Heterogeneity: Chi ² = 0.06, c	$ff = 1 (P = 0.81); I^2 = 0.05$	6				
Test for overall effect: Z = 0.3	16 (P = 0.72)					
2 Therapy						
Subtotal (95% CI)	0	0			0.0 %	0.0 [0.0, 0.0]
Total events: 0 (Early amnioto	my/oxytocin), 0 (Conser	vative management)				
Heterogeneity: not applicable						
Test for overall effect: not app	licable					
Total (95% CI)	503	508	-	•	100.0 %	1.12 [0.60, 2.10]
Total events: 20 (Early amniot	omy/oxytocin), 18 (Cons	ervative management)				
Heterogeneity: Chi ² = 0.06, c	$ff = 1 (P = 0.81); I^2 = 0.05$	6				
Test for overall effect: Z = 0.3	16 (P = 0.72)					
Test for subgroup differences:	Not applicable					
			3 7			
			0.01 0.1	10 100		
			Favours early	Favours conserv	ative	

Analysis 2.12 Comparison 2 Early amniotomy and early oxytocin versus routine care on spontaneous labour (Sensitivity analyses: active management trials excluded), Outcome 12 Suboptimal or abnormal fetal heart

Review: Early amniotomy and early oxytocin for prevention of, or therapy for, delay in first stage spontaneous labour compared with routine care

Comparison: 2 Early amniotomy and early oxytocin versus routine care on spontaneous labour (Sensitivity analyses: active management trials excluded) Outcome: 12 Suboptimal or abnormal fetal heart



Analysis 2.13 Comparison 2 Early amniotomy and early oxytocin versus routine care on spontaneous labour (Sensitivity analyses: active management trials excluded), Outcome 13 Fetal distress

Review: Early amniotomy and early oxytocin for prevention of, or therapy for, delay in first stage spontaneous labour compared with routine care

Comparison: 2 Early amniotomy and early oxytocin versus routine care on spontaneous labour (Sensitivity analyses: active management trials excluded) Outcome: 13 Fetal distress

Study or subgroup	Early am- niotomy/oxytocin n/N	Conservative management n/N			Risk Ratio red,95% Cl		Weight	Risk Ratio M-H,Fixed,95% CI
Sadler 2000	4/320	4/331					100.0 %	1.03 [0.26, 4.10]
Total (95% CI)	320	331			-		100.0 %	1.03 [0.26, 4.10]
Total events: 4 (Early amn	iotomy/oxytocin), 4 (Cons	ervative management)						
leterogeneity: not applica	ible							
Test for overall effect: Z =	0.05 (P = 0.96)							
Test for subgroup differen	ces: Not applicable							
					· ·			
			0.01	0.1	1 10	100		
			Enum	rs early	Envire	conservative		

Analysis 2.14 Comparison 2 Early amniotomy and early oxytocin versus routine care on spontaneous labour (Sensitivity analyses: active management trials excluded), Outcome 14 Admission to special care nursery

Review: Early amniotomy and early oxytocin for prevention of, or therapy for, delay in first stage spontaneous labour compared with routine care

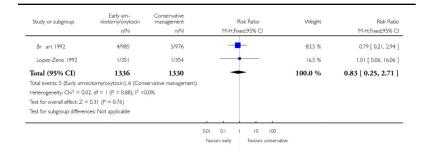
Comparison: 2 Early amniotomy and early oxytocin versus routine care on spontaneous labour (Sensitivity analyses: active management trials excluded) Outcome: 14 Admission to special care nursery

df = 3 (P = 0.39	n/N 64/977 8/154 16/331 1816 ervative management) 2); l ² =0.0%	HRandom,95%	42.9 % 9.5 % 20.6 % 24.6 % 97.7 %	H,Random,95 1.22 [0.89, 1.68] 0.38 [0.10, 1.41] 1.28 [0.59, 2.79] 1.10 [0.57, 2.14] 1.15 [0.89, 1.50]
3/152 14/351 17/320 1810 tocin), 99 (Conse df = 3 (P = 0.35	8/154 11/354 16/331 1816 ervative management)	-	9.5 % 20.6 % 24.6 %	0.38 [0.10, 1.41] 1.28 [0.59, 2.79] 1.10 [0.57, 2.14]
3/152 14/351 17/320 1810 tocin), 99 (Conse df = 3 (P = 0.35	8/154 11/354 16/331 1816 ervative management)	 + +	9.5 % 20.6 % 24.6 %	0.38 [0.10, 1.41] 1.28 [0.59, 2.79] 1.10 [0.57, 2.14]
14/351 17/320 1810 tocin), 99 (Conse df = 3 (P = 0.35	/354 6/33 1816 ervative management)	+	20.6 % 24.6 %	1.28 [0.59, 2.79] 1.10 [0.57, 2.14]
17/320 1810 tocin), 99 (Conse df = 3 (P = 0.39	16/331 1816 ervative management)	+	24.6 %	1.10 [0.57, 2.14]
1810 tocin), 99 (Conse df = 3 (P = 0.39	1816 ervative management)	•		
tocin), 99 (Conse df = 3 (P = 0.39	ervative management)	•	97.7 %	1.15 [0.89, 1.50]
df = 3 (P = 0.39				
0/50	6/49	·	2.3 %	0.08 [0.00, 1.30]
0/50	6/49	•	229	0001800
50	49		2.3 %	0.08 [0.00, 1.30]
cin), 6 (Conserva	itive management)			
,				
1860	1865	+	100.0 %	1.01 [0.65, 1.57]
tocin), 105 (Con	servative management)		
0, df = 4 (P = 0.1)	16); l ² =39%			
7)				
49, df = 1 (P = 0	0.06), I ² =71%			
	50 cin), 6 (Conserva 175) 1860 tocin), 105 (Con 0, df = 4 (P = 0. 17)	50 49 cin), 6 (Conservative management) 75) 1860 1865 tocin), 105 (Conservative management) 70 19, df = 4 (P = 0.16); 1 ² = 39% 77) 19, df = 1 (P = 0.06), 1 ² = 71% 71%	50 49 sin), 6 (Conservative management) 775) 1860 1865 tocin), 105 (Conservative management) 0, df = 4 (P = 0.16); P = 39% 7) 49; df = 1 (P = 0.06); P = 71% 0.01 0.1 10	50 49 2.3 % sin), 6 (Conservative management) 75) 1860 1865 100.0 % 1860 1865 100.0 % 100.0 % 0, df = 4 (P = 0.16); P = 39% 7) 49. df = 1 (P = 0.06); P = 71%. 0.01 0.0 100

Analysis 2.15 Comparison 2 Early amniotomy and early oxytocin versus routine care on spontaneous labour (Sensitivity analyses: active management trials excluded), Outcome 15 Seizure/neurological abnormalities

Review: Early amniotomy and early oxytocin for prevention of, or therapy for, delay in first stage spontaneous labour compared with routine care

Comparison: 2 Early amniotomy and early oxytocin versus routine care on spontaneous labour (Sensitivity analyses: active management trials excluded) Outcome: 15 Seizure/neurological abnormalities



Analysis 2.16 Comparison 2 Early amniotomy and early oxytocin versus routine care on spontaneous labour (Sensitivity analyses: active management trials excluded), Outcome 16 Jaundice or hyperbilirubinemia

Review: Early amniotomy and early oxytocin for prevention of, or therapy for, delay in first stage spontaneous labour compared with routine care

Comparison: 2 Early amniotomy and early oxytocin versus routine care on spontaneous labour (Sensitivity analyses: active management trials excluded)

Outcome: 16 Jaundice or hyperbilirubinemia

Study or subgroup	Early am- niotomy/oxytocin n/N	Conservative management n/N	M-I	Risk Ratio H,Fixed,95% Cl	Weight	Risk Ratio M-H,Fixed,95% Cl
Br art 1992	32/956	28/957		-	90.4 %	1.14 [0.69, 1.88]
Cammu 1996	2/152	3/154	_		9.6 %	0.68 [0.11, 3.99]
Total (95% CI)	1108	1111		+	100.0 %	1.10 [0.68, 1.77]
	niotomy/oxytocin), 31 (Ce 31, df = 1 (P = 0.58); I ² = (= 0.39 (P = 0.70)		it)			
Test for subgroup differen	ices: Not applicable					
			0.01 0.1	1 10	100	
			Favours earl	y Favours	conservative	

Analysis 2.17 Comparison 2 Early amniotomy and early oxytocin versus routine care on spontaneous labour (Sensitivity analyses: active management trials excluded), Outcome 17 Satisfied with labour experience

Review: Early amniotomy and early oxytocin for prevention of, or therapy for, delay in first stage spontaneous labour compared with routine care

Comparison: 2 Early amniotomy and early oxytocin versus routine care on spontaneous labour (Sensitivity analyses: active management trials excluded) Outcome: 17 Satisfied with labour experience

Study or subgroup	Early am- niotomy/oxytocin n/N	Conservative management n/N	Risk Ratio M-H,Fixed,95% Cl	Weight	Risk Ratic M-H,Fixed,95% C
Br art 1992	930/989	910/979	•	80.7 %	1.01 [0.99, 1.04]
Cluett 2004	42/88	44/94	-	3.8 %	1.02 [0.75, 1.39
Sadler 2000	190/243	169/225	•	15.5 %	1.04 [0.94, 1.15]
Total (95% CI)	1320	1298		100.0 %	1.02 [0.99, 1.04]
			gement)		
			0.01 0.1 1 10 100 Favours early Favours conse		

ADDITIONAL TABLES

Table 1Baseline characteristics of the women

Trials	Maternal age (years)	Gestational age (weeks)	Cervical dilation (cm)
Blanch 1998	24.5	-	4.6
Br\l=e'\art 1992	25.2	39.5	3.3
Cammu 1996	27.2	39.7	3.2
Cluett 2004	25.4	40.0	5.3
Cohen 1987	20.0	-	2.8
Frigoletto 1995	-	-	3.4
Lopez-Zeno 1992	27.0	39.8	3.2
Nachum 2010	28.2	39.6	3.0
Rogers 1997	20.6	39.5	2.9
Sadler 2000	25.7	39.7	4.5
Serman 1995	23.6	39.1	-
Snehlata 2011	-	-	-
Somprasit 2005	24.3	-	3.1
Tabowei 2003	23.8	40.1	-

Appendix 1. Search strategy

MEDLINE (1966 to 15 February 2012), EMBASE (1980 to 15 February 2012), CINAHL (1982 to 15 February 2012) and MIDIRS (1985 to February 2012)

#1 Oxytocin/ OR oxytoc\$

#2 amniotom\$

#3 #1 AND #2

Appendix 2. Methods used to assess trials included in previous versions of this review

The following methods were used to assess Blanch 1998; Bréart 1992; Cammu 1996; Cluett 2004; Cohen 1987; Frigoletto 1995; Lopez-Zeno 1992; Rogers 1997; Sadler 2000; Serman 1995; Somprasit 2005; Tabowei 2003; Cardozo 1990; Cummiskey 1989; Hogston 1993; Rouse 1994; Ruiz Ortiz 1991; Verkuyl 1986; Xenakis 1995.

Data collection and analysis

Selection of studies

Two review authors (SQ Wei and BL Wo) independently assessed for inclusion all potential studies we identified as a result of the search strategy. We excluded studies where women in both treatment groups underwent amniotomy. We resolved any disagreement through discussion or consulted a third author (WD Fraser).

Data extraction and management

We designed a form to extract data. For eligible studies, at least two review authors (SQ Wei, BL Wo or ZC Luo) extracted the data independently. We resolved discrepancies through discussion or consulted a third author (WDF). We entered data into Review Manager software (RevMan 2008) and checked them for accuracy.

When information regarding any of the above was unclear, we attempted to contact authors of the original reports to provide further details.

Assessment of risk of bias in included studies

Two review authors (SQ Wei and HR Xu) independently assessed risk of bias for each study using the criteria outlined in the *Cochrane Handbook for Systematic Reviews of Interventions* (Higgins 2008). Any disagreement was resolved by discussion or by involving a third author (WD Fraser).

(1) Sequence generation (checking for possible selection bias)—We have described for each included study the method used to generate the allocation sequence in sufficient detail to allow an assessment of whether it should produce comparable groups.

We assessed the method as:

- adequate (any truly random process e.g. random number table; computer random number generator);
- inadequate (any non random process, e.g., odd or even date of birth; hospital; or clinic record number); or
- unclear.

(2) Allocation concealment (checking for possible selection bias)—We have described for each included study the method used to conceal the allocation sequence in sufficient detail and determine whether intervention allocation could have been foreseen in advance of, or during recruitment, or changed after assignment.

We assessed the methods as:

- adequate (e.g., telephone or central randomisation; consecutively numbered sealed opaque envelopes);
- inadequate (open random allocation; unsealed or non-opaque envelopes; alternation; date of birth);
- unclear.

(3) Blinding (checking for possible performance bias)—We have described for each included study the methods used, if any, to blind study participants and personnel from knowledge of which intervention a participant received. We have noted where blinding was not possible or was not used (and this is likely to be the case in interventions where different styles of care were compared).

We assessed the methods as:

- (1) adequate, inadequate or unclear for participants;
- (2) adequate, inadequate or unclear for personnel;
- (3) adequate, inadequate or unclear for outcome assessors.

(4) Incomplete outcome data (checking for possible attrition bias through withdrawals, dropouts, protocol deviations)—We have described for each included study the completeness of outcome data for each main outcome, including attrition and exclusions from the analysis. We have stated whether attrition and exclusions were reported, the numbers (compared with the total randomised participants), reasons for attrition/ exclusion where reported, and whether missing data were balanced across groups. Where sufficient information is reported, we re-included missing data in the analyses which we have undertaken.

We have assessed the methods as:

 adequate (e.g., where there was no missing data or low levels of missing data, and where reasons for missing data were balanced across groups);

- inadequate (e.g., where there were high levels of missing data or where attrition was not balanced across groups);
- unclear (e.g., where there was insufficient reporting of attrition or exclusions to permit a judgement to be made).

(For outcomes measured in labour, we would expect low levels of missing data to be no more than 10%.)

(5) Selective reporting bias—We have described for each included study how we investigated the possibility of selective outcome reporting bias and what we found. We assessed the methods as:

- adequate (e.g., where it is clear that all of the study's pre-specified outcomes and all expected outcomes of interest to the review have been reported);
- inadequate (where not all the study's pre-specified outcomes have been reported; one or more reported primary outcomes were not pre-specified; outcomes of interest are reported incompletely and so could not be used; study failed to include results of a key outcome that would have been expected to have been reported);
- unclear.

(6) Other sources of bias—We have described for each included study any important concerns we had about other possible sources of bias; for example, where there was a potential source of bias related to the specific study design; where the protocol changed partway through; where there was extreme baseline imbalance; or where the study had been claimed to be fraudulent.

We assessed whether each study was free of other problems that could put it at risk of bias:

- yes;
- no;
- unclear.

(7) Overall risk of bias—We had made explicit judgements about risk of bias for important outcomes both within and across studies. With reference to (1) to (6) above, we have assessed the likely magnitude and direction of the bias and whether we considered it was likely to impact on findings.

Measures of treatment effect

Dichotomous data

For dichotomous data, we presented results as summary risk ratios with 95% confidence intervals.

Continuous data

For continuous data, we used the mean difference when outcomes were measured in the same way between trials. We used the standardized mean difference to combine trials that measure the same outcome, but use different methods.

Cluster-randomised trials

We did not identify any cluster-randomised trials on this topic.

Dealing with missing data

For included studies, we have noted levels of attrition.

We analyzed data on all participants with available data in the group to which they were allocated, regardless of whether or not they received the allocated intervention.

Assessment of heterogeneity

We applied tests of heterogeneity between trials, if appropriate, using the I^2 statistic. If we identified high levels of heterogeneity among the trials (exceeding 50%), a random-effects meta-analysis was used as an overall summary.

Assessment of reporting biases

Where we suspected reporting bias or where missing data were thought to introduce serious bias, this has been reported.

Data synthesis

We carried out statistical analysis using RevMan 2008. We used fixed-effect inverse variance meta-analysis for combining data where trials are examining the same intervention, and the trials' populations and methods were judged sufficiently similar. Where we suspected clinical or methodological heterogeneity between studies sufficient to suggest that treatment effects might differ between trials, we used random-effects meta-analysis.

If substantial heterogeneity was identified in a fixed effect meta-analysis, the analysis was repeated using a random-effects method.

Subgroup analysis and investigation of heterogeneity

We conducted the following subgroup analyses:

- 1. 'Prevention Trials', which were defined as trials that included unselected women in early spontaneous labour who were allocated to either early amniotomy and oxytocin in the case of delay in progress, or to usual care.
- 2. 'Therapy Trials', which were defined as trials that only included women with an established delay in labour progress. In these trials, women had been allocated to either early amniotomy and oxytocin, or to routine care.

For fixed effect meta-analyses, we conducted planned subgroup analyses classifying whole trials by interaction tests as described by Deeks 2001. For random effects meta-analyses, we

assessed differences between subgroups by inspection of the subgroups' confidence intervals; non-overlapping confidence intervals indicate a statistically significant difference in treatment effect between the subgroups.

Sensitivity analysis

We carried out a sensitivity analysis to explore the effects of a policy of early amniotomy and oxytocin alone, without the full package of co-interventions that are usually considered as constituting active management: continuous professional care, selective admission at the labour ward. Three such studies of active management (Frigoletto 1995; Rogers 1997; Tabowei 2003) were excluded in the sensitivity analysis in order to assess the combined effect of early amniotomy and oxytocin on the primary outcome.

WHAT'S NEW

Last assessed as up-to-date: 13 August 2012.

Date	Event	Description
21 May 2012	New citation required but conclusions have not changed	Two new studies added, but conclusions unchanged.
27 February 2012	New search has been performed	Search updated. We have assessed the five trial reports previously awaiting classification

HISTORY

Protocol first published: Issue 4, 2007

Review first published: Issue 2, 2009

Date	Event	Description
15 February 2012	Amended	Search updated. Five trial reports added to Studies awaiting classification (Gagnon-Gervais 2011a; Garmi 2008a; Nachum 2010a; Selo-Ojeme 2009a; Snehlata, 2011a)
12 November 2008	Amended	Converted to new review format.

References to studies included in this review

- Blanch 1998 {published data only} . Blanch G, Walkinshaw S, Alfirevic Z. Dysfunctional labour: a randomised trial. British Journal of Obstetrics and Gynaecology. 1998; 105:117–20. [PubMed: 9442174]
- Bréart 1992 {published data only} . Bréart, G.; Du Mazaubrun, C.; Maillard, F.; Garel, M. Comparison of two policies of management of labour for primiparous women: effects of early rupture of membranes and use of oxytocin. Results of randomized controlled trial; Proceedings of International Conference on Primary Care, Obstetrics and Perinatal Health; Utrecht, Netherlands. 1991; p. 491991
- Bréart, G.; Garel, M.; Mlika-Cabanne, N. Evaluation of different policies of management of labour for primiparous women. Trial A: Results of the early amniotomy trial. In: Kaminski, M., editor. Evaluation in pre-, peri-, and postnatal care delivery systems. INSERM; Paris: 1992. p. 43-56.

- Breart G, Mlika-Cabane N, Kaminski M, Alexander S, Herruzo-Nalda A, Mandruzzato P, et al. Evaluation of different policies for the management of labour. Early Human Development. 1992; 29(1):309–12. [PubMed: 1396258] *
- Breart, G.; Mlika-Cabanne, N.; Kaminski, M. The evaluation of different policies for the management of labour: Trial A. Results of the early amniotomy trial; Proceedings of 3rd European Health Services Research Meeting; London, UK. 1991; 1991
- Bréart, G.; Mlika-Cabanne, N.; Kaminski, M.; Alexander, S.; Herruzo-Nalda, A.; Mandruzzato, P., et al. Peripartum care in EC countries - preliminary results of a European concerted action. Care concern and cure in perinatal medicine; 13th European Congress of Perinatal Medicine; 1992 May; Amsterdam, The Netherlands. 1993; p. 43-56.
- Breart G, Mlika-Cabanne N, Thornton JG, Trakas D, Alexander S, Mandruzzato P, et al. European trials on artificial rupture of membranes and professional support during labour. Trial A: Results of the early amniotomy trial. Journal of Perinatal Medicine. 1992; 20(1):37.
- Cammu 1996 {published data only} . Cammu H, Van Eeckhout E. A randomised controlled trial of early vs delayed use of amniotomy and oxytocin infusion in nulliparous labor. British Journal of Obstetrics and Gynaecology. 1996; 103:313–8. [PubMed: 8605126]
- Cluett 2004 {published data only} . Cluett ER, Pickering RM, Brooking JI. An investigation into the feasibility of comparing three management options (augmentation conservative and water) for nulliparae with dystocia in the first stage of labour. Midwifery. 2001; 17:35–43. [PubMed: 11207103]
- Cluett ER, Pickering RM, Getliffe K, Saunders NJ. Randomised controlled trial of labouring in water compared with standard of augmentation for management of dystocia in first stage of labour. BMJ. 2004; 328:314–8. [PubMed: 14744822] *
- Cohen 1987 {published data only} . Cohen GR, O'Brien WF, Lewis L, Knuppel RA. A prospective randomized study of the aggressive management of early labor. American Journal of Obstetrics and Gynecology. 1987; 157:1174–7. [PubMed: 3688070]
- Frigoletto 1995 {published data only} . Frigoletto FD, Lieberman E, Lang JM, Cohen A, Barss V, Ringer S, et al. A clinical trial of active management of labor. New England Journal of Medicine. 1995; 333:745–50. [PubMed: 7643880]
- Lopez-Zeno 1992 {published data only} . Lopez-Zeno JA, Peaceman AM, Adashek JA, Socol ML. A controlled trial of a program for the active management of labor. New England Journal of Medicine. 1992; 326:450–4. [PubMed: 1732771] *
- Lopez-Zeno JA, Peaceman AM, Socol ML. Active management of labor (AMOL) an evaluation of its efficacy. American Journal of Obstetrics and Gynecology. 1991; 164:306.
- Peaceman AM, Lopez-Zeno J, Minogue JP, Socol ML. Factors that influence route of delivery active vs traditional labor management. American Journal of Obstetrics and Gynecology. 1993; 169:940– 4. [PubMed: 8238153]
- Nachum 2010 {published data only} . Garmi G, Salim R, Kadan I, Zafran N, Shalev E, Nachum Z. Augmentation of labor for prolonged latent phase at term: a randomized comparison between amniotomy, oxytocin or both. American Journal of Obstetrics & Gynecology. 2008; 199(6):S58.
- Nachum Z, Garmi G, Kadan Y, Zafran N, Shalev E, Salim R. Comparison between amniotomy, oxytocin or both for augmentation of labor in prolonged latent phase: a randomized controlled trial. Reproductive Biology and Endocrinology. 2010; 8:136. [PubMed: 21054896] *
- Rogers 1997 {published data only} . Rogers R, Gilson G, Kammerer-Doak D. Epidural analgesia and active management of labor: effects on length of labor and mode of delivery. Obstetrics & Gynecology. 1999; 93:995–8. [PubMed: 10362169]
- Rogers R, Gilson GJ, Miller AC, Izquierdo LE, Curet LB, Qualls CR. Active management of labor: does it make a difference? American Journal of Obstetrics and Gynecology. 1997; 177:599–605. [PubMed: 9322630] *
- Rogers RG, Gardner MO, Tool KJ, Ainsley J, Gilson G. Active management of labor: a cost analysis of a randomized controlled trial. Western Journal of Medicine. 2000; 172:240–3. [PubMed: 10778374]

- Sadler 2000 {published data only} . Sadler LC, Davison T, McCowan LM. A randomised controlled trial and meta-analysis of active management of labour. BJOG: an international journal of obstetrics and gynaecology. 2000; 107:909–15. [PubMed: 10901564] *
- Sadler LC, Davison T, McCowan LME. Maternal satisfaction with active management of labor: a randomized controlled trial. Birth. 2001; 28:225–35. [PubMed: 11903210]
- Serman 1995 {published data only} . Serman F, Benavides C, Sandoval J, Pazols R, Bernedo J, Fuenzalida R, et al. Active labour management in primiparas. Prospective study [Revista Chilena de Obstetricia y Ginecologia]. International Journal of Obstetric Anesthesia. 1995; 60(1):6–11.
- Snehlata 2011 {published data only} . Snehlata, Sawant, V. Comparison of active management of labour versus 'traditional' approach; 54th All India Congress of Obstetrics and Gynaecology; 2011 January 5-9; Hyderabad, Andhra Pradesh, India. 2011; p. 246-7.
- Somprasit 2005 {published data only} . Somprasit C, Tanprasertkul C, Kamudhamas A. Reducing cesarean delivery rates: an active management labor program in a setting with limited resources. Journal of the Medical Association of Thailand. 2005; 88(1):20–5. [PubMed: 15960212]
- Tabowei 2003 {published data only} . Tabowei TO, Oboro VO. Active management of labour in a district hospital setting. Journal of Obstetrics and Gynaecology. 2003; 23(1):9–12. [PubMed: 12623473]

References to studies excluded from this review

- Cardozo 1990 {published data only} . Cardozo L, Pearce M. Oxytocin in active-phase abnormalities of labor: a randomized study. Obstetrics & Gynecology. 1990; 75:152–7. [PubMed: 2405314] *
- Cardozo, LD. Dysfunctional labour; Proceedings of Silver Jubilee British Congress of Obstetrics and Gynaecology; London, UK. 1989 July 4-7; p. 761989
- Cummiskey 1989 {published data only} . Cummiskey KC, Gall SA, Dawood MY. Pulsatile administration of oxytocin for augmentation of labor. Obstetrics & Gynaecology. 1989; 74:869–72.
- Gagnon-Gervais 2011 {published data only} . Gagnon-Gervais K, Iglesias MH, Duperron L, Masse A, Mayrand MH, Sansregret A, et al. Early vs late amniotomy for labor induction: a randomized controlled trial. American Journal of Obstetrics and Gynecology. 2011; 204(1 Suppl):S127.
- Hogston 1993 {published data only} . Hogston P, Noble W. Active management of labour the Portsmouth experience. Journal of Obstetrics and Gynaecology. 1993; 13:340–2.
- Rouse 1994 {published data only} . Rouse DJ, McCullough C, Wren A, Owen J, Hauth JC. Active phase arrest: a randomized trial of chorioamnion management. American Journal of Obstetrics and Gynecology. 1994; 170:376.
- Rouse DJ, McCullough C, Wren AL, Owen J, Hauth JC. Active-phase labor arrest: a randomized trial of chorioamnion management. Obstetrics & Gynecology. 1994; 83:937–40. [PubMed: 8190435] *
- Ruiz Ortiz 1991 {published data only} . Ruiz Ortiz E, Villalobos Roman M, Flores Murrieta G, Sotomayor Alvarado L. Active management of latency labor [Manejo activo del trabajo de parto]. Ginecologia y Obstetricia de Mexico. 1991; 59:1–7. [PubMed: 2066009]
- Selo-Ojeme 2009 {published data only} . Selo-Ojeme DO, Pisal P, Lawal O, Rogers C, Shah A, Sinha S. A randomised controlled trial of amniotomy and immediate oxytocin infusion versus amniotomy and delayed oxytocin infusion for induction of labour at term. Archives of Gynecology & Obstetrics. 2009; 279(6):813–20. [PubMed: 18958483]
- Verkuyl 1986 {published data only} . Verkuyl, D.; Marks, L.; Munro, H.; Bouwmeester, A. A randomized double-blind study of the use of oxytocin in non progressing patients in labour. 1986. Personal communication
- Xenakis 1995 {published data only} . Xenakis EM, Langer O, Piper JM, Conway D, Berkus MD. Low-dose versus high-dose oxytocin augmentation of labor--a randomized trial. American Journal of Obstetrics and Gynecology. 1995; 173:1874–8. [PubMed: 8610779] *
- Xenakis EMJ, Field N, Barshes D, Langer O. Efficacy of high dose vs low dose oxytocin in labor augmentation. American Journal of Obstetrics and Gynecology. 1994; 170:378.

Additional references

- Anderson 1989 . Anderson GM, Lomas J. Recent trends in cesarean section rates in Ontario. Canadian Medical Association Journal. 1989; 141(10):1049–53. [PubMed: 2804827]
- Betran 2007 . Betran AP, Merialdi M, Lauer JA, Bing-Shun W, Thomas J, Van Look P, et al. Rates of caesarean section: analysis of global, regional and national estimates. Paediatric and Perinatal Epidemiology. 2007; 21(2):98–113. [PubMed: 17302638]
- Bidgood 1987 . Bidgood KA, Steer PJ. A randomized control study of oxytocin augmentation of labour. 1. Obstetric outcome. British Journal of Obstetrics and Gynaecology. 1987; 94(6):512–7. [PubMed: 3620398]
- Blanks 2003 Blanks AM, Vatish M, Allen MJ, Ladds G, de Wit NC, Slater DM, et al. Paracrine oxytocin and estradiol demonstrate a spatial increase in human intrauterine tissues with labor. Journal of Clinical Endocrinology and Metabolism. 2003; 88(7):3392–400. [PubMed: 12843193]
- Brown 2008 Brown HC, Paranjothy S, Dowswell T, Thomas J. Package of care for active management in labour for reducing caesarean section rates in low-risk women. Cochrane Database of Systematic Reviews. 2008; (4) DOI: 10.1002/14651858.CD004907.pub2.
- Deeks 2001 . Deeks, JJ.; Altman, DG.; Bradburn, MJ. Statistical methods for examining heterogeneity and combining results from several studies in meta-analysis. In: Egger, M.; Davey Smith, G.; Altman, DG., editors. Systematic reviews in health care: meta-analysis in context. BMJ Books; London: 2001.
- Fraser 1998 . Fraser W, Venditelli F, Krauss I, Bréart G. Effects of early augmentation of labour with amniotomy and oxytocin in nulliparous women: a meta-analysis. British Journal of Obstetrics and Gynaecology. 1998; 105:189–94. [PubMed: 9501785]
- Higgins 2008 . The Cochrane Collaboration. Higgins, JPT.; Green, S., editors. Cochrane Handbook for Systematic Reviews of Interventions Version 5.0.0 [updated February 2008]. 2008. Available from www.cochrane-handbook.org
- Higgins 2011 . The Cochrane Collaboration. Higgins, JPT.; Green, S., editors. Cochrane Handbook for Systematic Reviews of Interventions Version 5.1.0 [updated March 2011]. 2011. Available from www.cochrane-handbook.org
- Hinshaw 2008 . Hinshaw K, Simpson S, Cummings S, Hildreth A, Thornton J. A randomised controlled trial of early versus delayed oxytocin augmentation to treat primary dysfunctional labour in nulliparous women. BJOG: an international journal of obstetrics and gynaecology. 2008; 115:1289–95. [PubMed: 18715415]
- Hodnett 2011 . Hodnett ED, Gates S, Hofmeyr GJ, Sakala C. Continuous support for women during childbirth. Cochrane Database of Systematic Reviews. 2011; (2) DOI: 10.1002/14651858.CD003766.pub2.
- Klein 1995 . Klein MC, Kaczorowski J, Robbins JM, Gauthier RJ, Jorgensen SH, Joshi AK.
 Physician's beliefs and behaviour during a randomized controlled trial of episiotomy: consequences for women in their care. Canadian Medical Association Journal. 1995; 153:769– 79. [PubMed: 7664230]
- Liu 2004 . Liu S, Rusen ID, Joseph KS, Liston R, Kramer MS, Wen SW, et al. Recent trends in caesarean delivery rates and indications for caesarean delivery in Canada. Journal of Obstetrics and Gynaecology Canada: JOGC. 2004; 26(8):735–42.
- NCCWCH 2004 . National Collaborating Centre for Women's and Children's Health. Caesarean section: clinical guidelines. Royal College of Obstetricians and Gynaecology; London: 2004.
- O'Driscoll 1970 . O'Driscoll K, Jackson RJ, Gallagher JT. Active management of labour and cephalopelvic disproportion. Journal of Obstetrics and Gynaecology of the British Commonwealth. 1970; 77(5):385–9. [PubMed: 5427601]
- O'Driscoll 1984 . O'Driscoll K, Foley M, MacDonald D. Active management of labor as an alternative to cesarean section for dystocia. Obstetrics & Gynecology. 1984; 63(4):485–90. [PubMed: 6700893]
- Peisner 1986 . Peisner DB, Rosen MG. Transition from latent to active labor. Obstetrics & Gynecology. 1986; 68(4):448–51. [PubMed: 3748488]

Wei et al.

- Philpott 1982 . Philpott RH. Obstructed labour. Clinics in Obstetrics and Gynaecology. 1982; 9(3): 625–40. [PubMed: 7172577]
- RevMan 2011 . The Nordic Cochrane Centre, The Cochrane Collaboration. Review Manager (RevMan). 5.1. The Nordic Cochrane Centre, The Cochrane Collaboration; Copenhagen: 2011.
- Smyth 2007 . Smyth R, Alldred SK, Markham C. Amniotomy for shortening spontaneous labour. Cochrane Database of Systematic Reviews. 2007; (4) DOI: 10.1002/14651858.CD006167.pub2.
- Treacy 2006 . Treacy A, Robson M, O'Herlihy C. Dystocia increases with advancing maternal age. American Journal of Obstetrics and Gynecology. 2006; 195(3):760–3. [PubMed: 16949410]
- Turcot 1997 . Turcot L, Marcoux S, Fraser W. Multivariate analysis of risk factors for operative delivery. American Journal of Obstetrics and Gynecology. 1997; 176:395–402. [PubMed: 9065188]
- WHO 2000 . World Health Organization. Managing Complications in Pregnancy and Childbirth. A Guide for Midwives and Doctors. WHO/RHR/00.7. WHO; Geneva: 2000.

References to other published versions of this review

Wei 2009 . Wei S, Wo BL, Xu H, Luo ZC, Roy C, Fraser WD. Early amniotomy and early oxytocin for prevention of, or therapy for, delay in first stage spontaneous labour compared with routine care. Cochrane Database of Systematic Reviews. 2009; (2) DOI: 10.1002/14651858.CD006794.pub2.

* Indicates the major publication for the study

PLAIN LANGUAGE SUMMARY

Early amniotomy and early oxytocin for delay in first stage spontaneous labour compared with routine care

Caesarean section rates have increased substantially since the early 1970s; many women having their first babies are older and this may contribute to ineffective or difficult labour, most often because of inadequate uterine action (dystocia). The Active Management of Labour is a clinical protocol that includes early intervention with amniotomy and oxytocin to increase the frequency and intensity of uterine contractions (augmentation) when the progress of labour is delayed. Continued ineffective labour ('cervical arrest') can result in the decision to undertake a caesarean section. Early intervention also has risks that include uterine hyperstimulation and fetal heart rate abnormalities.

This review includes 14 trials, randomizing a total of 8033 women, and showed that a policy of early routine augmentation for mild delays in labour progress resulted in a modest reduction of the caesarean section rate compared with expectant management. The reduction in caesarean sections was most evident in the 11 trials looking at prevention of abnormal progression, rather than therapy (three trials). In these women, the time from admission to giving birth was also reduced (mean difference 1.3 hours).

The trials did not provide sufficient evidence on indicators of maternal or neonatal health, including women's satisfaction and views on the experience. Documentation of other aspects of care, such as continuous professional support, mobility and positions during labour, was limited as was the degree of contrast between groups. Women in the control group also received oxytocin but often later than in the intervention group. The severity of delay which was sufficient to justify interventions remains to be defined.

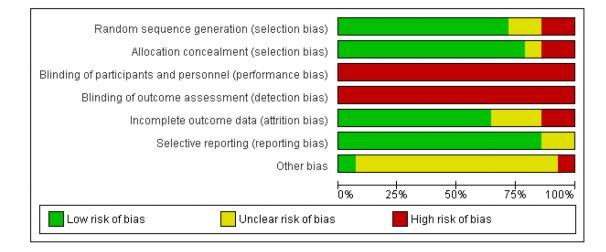


Figure 1.

'Risk of bias' graph: review authors' judgements about each risk of bias item presented as percentages across all included studies.

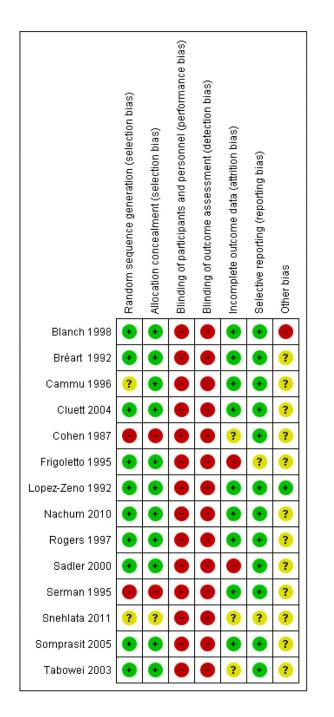


Figure 2.

'Risk of bias' summary: review authors' judgements about each risk of bias item for each included study.