

NIH Public Access

Author Manuscript

J Clin Psychiatry. Author manuscript; available in PMC 2014 February 01.

Published in final edited form as:

J Clin Psychiatry. 2013 August ; 74(8): 786–792. doi:10.4088/JCP.12m08083.

Randomized Controlled Trial of Mindfulness Meditation for Generalized Anxiety Disorder: Effects on Anxiety and Stress Reactivity

Elizabeth A. Hoge, M.D.¹, Eric Bui, M.D.¹, Luana Marques, PhD¹, Christina A. Metcalf, B.A.¹, Laura K. Morris, B.A.¹, Donald J. Robinaugh, M.A, John J. Worthington, M.D.¹, Mark H. Pollack, M.D.², and Naomi M. Simon, M.D.¹

¹Department of Psychiatry, Massachusetts General Hospital, Boston, MA

²Department of Psychiatry, Rush University Medical Center

Abstract

Objective—Mindfulness meditation has met increasing interest as a therapeutic strategy for anxiety disorders, but prior studies have been limited by methodological concerns, including a lack of an active comparison group. This is the first randomized, controlled trial comparing the manualized Mindfulness-Based Stress Reduction (MBSR) program with an active control for Generalized Anxiety Disorder, a disorder characterized by chronic worry and physiological hyperarousal symptoms.

Method—Ninety-three individuals with DSM-IV-diagnosed GAD were randomized to an 8-week group intervention with MBSR or to an attention control, Stress Management Education (SME) between 2009 and 2011. Anxiety symptoms were measured with the Hamilton Anxiety Scale (HAM-A, primary outcome measure), the Clinical Global Impression of Severity and Improvement (CGI-S and CGI-I), and the Beck Anxiety Inventory (BAI). Stress reactivity was assessed by comparing anxiety and distress during pre- and post-treatment Trier Social Stress Tests (TSST).

Results—A modified intent-to-treat analysis including participants who completed at least one session of MBSR (N=48) or SME (N=41) showed that both interventions led to significant reductions in HAM-A scores at endpoint, but did not significantly differ. MBSR, however, was associated with a significantly greater reduction in anxiety as measured by the CGI-S, the CGI-I, and the BAI (all *P*s<0.05). MBSR was also associated with greater reductions than SME in anxiety and distress ratings in response to the TSST stress challenge (*P*<0.05), and a greater increase in positive self-statements (*P*=0.004).

Trial Registration: www.clinicaltrials.gov Identifier:NCT01033851.

Corresponding Author: Elizabeth Hoge, MD, Assistant Professor of Psychiatry, Center for Anxiety and Traumatic Stress Disorders, Massachusetts General Hospital, One Bowdoin Square, 6th Floor, Boston, MA 02114, Phone (617) 724-0859, Fax (617) 643-3080, ehoge@partners.org.

Parts of the data in this manuscript have previously been reported at the annual meeting of the Anxiety Disorders Association of America, Crystal City, Virginia, April 15, 2012, and annual meeting of the Consortium of Academic Health Centers for Integrative Medicine, Portland, Oregon, May 17, 2012.

Financial Disclosure: Dr. Pollack: Advisory Boards and Consultation: Eli Lilly, Medavante, Otsuka, Transcept; Equity: Medavante, Mensante Corporation, Mindsite, Targia Pharmaceuticals; Royalty/patent: SIGH-A, SAFER interviews; Research Grants: NIDA, NIMH. None of the other authors have personal affiliations or financial relationships with any commercial interest to disclose relative to the subject of this article.

Keywords

Mindfulness Based Stress Reduction; Mindfulness Meditation; Generalized Anxiety Disorder; Meditation; Anxiety; Stress Reactivity

I. Introduction

Generalized Anxiety Disorder (GAD), characterized by worry that is difficult to control, and symptoms such as poor sleep, muscle tension, and irritability, is relatively common, with a lifetime prevalence rate of 5.7%.¹While pharmacotherapy and psychotherapy are common treatment strategies, 30 to 60% of patients do not achieve remission after treatment.²⁻⁶In one early naturalistic study of 164 patients with GAD predominantlytreated with pharmacotherapy,remission was as low as 15%.⁷Further, individuals with GAD may not seek care in psychiatric settings due to perceived stigma.

Recently, mindfulness-based interventions have been of increasing interest as a costeffective, low-stigma, accessible treatment option for a variety of psychological and medical symptoms, including anxiety.⁸Mindfulness training teaches participants meditation techniques that increase awareness of present-moment experiences, including thoughts, emotions, and bodily sensations, with a gentle and accepting attitude towards oneself.⁹ Roemer et al¹⁰found that patients with GAD have lower levels of trait mindfulness and more difficulties with emotion regulation than healthy controls and suggested that mindfulness training may be helpful.

Although several studies have examined the effect of mindfulness meditation on GAD, most are small or lack an attention control group to control for non-specific effects of treatment, such as group support effects, expectancy bias, and attention from an instructor or experimenter. Early research by Kabat-Zinn et al¹¹ found a decrease in anxiety symptoms after Mindfulness-Based Stress Reduction (MBSR) in patients with GAD, although there was no comparison group. Vollestad et al¹² used MBSR with Panic Disorder, GAD, and Social Anxiety Disorder, but utilized a wait-list comparison group that could not control for expectancy and attention effects. Mindfulness has also been combined with cognitive therapy in Mindfulness-Based Cognitive Therapy (MBCT) treatment,^{13, 14}however, since cognitive therapy alone has been shown to decrease anxiety in some studies, the combination of mindfulness meditation training and cognitive therapy makes it difficult to ascertain the proportion of effect due to each strategy.

Although a recent meta-analysis found a moderate effect size for mindfulness-based interventions for anxiety,⁸other reviews and meta-analyses have noted significant deficits in methodology in meditation studies including a Cochrane review cautioning implementation prior to more randomized, controlled data confirming efficacy.¹⁵⁻¹⁸To our knowledge, this is the first randomized, controlled trial (RCT) of mindfulness meditation without added cognitive therapy, compared to an active control condition (incorporating elements of group treatment including attention from instructor, group support, education, but not meditation training) for GAD.

In addition, we assessed the effect of meditation training on stress reactivity by employing a laboratory stress task, the Trier Social Stress Test (TSST). We hypothesized that MBSR

training would result in greater reduction in anxiety symptoms and greater reduction in stress reactivity to the TSST than SME.

II. Method

A. Participants

Participants were recruited by referral and media advertisement between December 2008 and February 2011 for a study on "Stress Reduction." After telephone screening, outpatients who completed the informed consent process received the Structured Clinical Interview for the DSM-IV (SCID)¹⁹administered by a trained graduate or higher level psychologist or psychiatrist independent evaluator (IE) at the Center for Anxiety and Traumatic Stress Disorders at Massachusetts General Hospital (MGH). Training in the use the SCID was done using co-rated recorded and live interviews until a diagnostic concordance of 100% was reached. Individuals age 18 or older were eligible if they: (a) met DSM-IV criteria for current primary GAD and designated GAD as the primary problem, and (b) scored 20 or above on the Hamilton Anxiety scale (HAM-A).²⁰

Exclusion criteria included: (1) a lifetime history of schizophrenia or any other psychosis, mental retardation, organic medical disorders, bipolar disorder, post-traumatic stress disorderor obsessive compulsive disorder, (2) alcohol or substance abuse or dependence within the past 6 months, (3) significant suicidal ideation or behaviors within past 6 months, (4)if on medication, on a stable dose for less than 4 weeks, orunwilling to remain on thatdose throughout the study, (5) serious medical illness or instability, (6) concurrent psychotherapy directed toward GAD, (7) more than 4 classesof meditation training and practice (including yoga and tai-chi) in the past 2 years; (8) pregnancy or lactation, and (9) significant provides information about participants (see Figure 1), and Table 1 provides descriptive information on the study sample.

B. Measures

1. Anxiety Symptoms—Symptoms of anxiety were assessed at baseline and week 8 (endpoint) with the Structured Interview Guide for the HAM-A (SIGH-A), an adaptation of the 14-item HAM-A designed to standardize clinician assessment;²⁰the Clinical Global Impression of Severity (CGI-S) and of Improvement(CGI-I).²¹Self-reported anxiety was measured with the 21-item Beck Anxiety Inventory.²²Sleep was assessed at baseline and endpoint with the 24-item self-report Pittsburgh Sleep Quality Index (PSQI).²³IEs, blinded to treatment assignment, completed the assessments.

2. Ratings used during TSST—Anxiety during the stress task was assessed with the "state anxiety" section of the State-Trait Anxiety Inventory (STAI), a widely used 40-item, multiple-choice questionnaire.²⁴The Subjective Units of Distress Scale (SUDS) assessed overall distress during the task; this widely used, highly reliable single-item question measures the intensity of current distress on a scale from 0 to 100.^{25,26-28}

To assess the participants' evaluation of their speech, we used the 10-item self-report Self-Statements during Public Speaking scale (SSPS), which consists of two 5-item subscales, the "Positive Self-Statements" (SSPS-P, e.g. "I can handle everything") and the "Negative Self-Statements" subscale (SSPS-N, e.g. "I'll probably 'bomb out' anyway"). Subjects rated their agreement with several statements about their performance to measure negative and positive self-perceptions and perceived negative or positive evaluation by others.²⁹

C. Procedure

Study procedures were approved by the MGH institutional review board. All diagnostic screens and baseline clinician ratings, self-report questionnaires, and TSST's were completed before treatment initiation. Patients underwent group randomization to either MBSR or the Stress Management Education. To prevent loss of IE blinding, participants were instructed not to discuss any details about their class with the evaluators.

Trier Social Stress Test—Participants arrived between 1 and 3pm for the TSST. The TSST has been well described elsewhere;³⁰in summary, it consists of an 8-minute public speaking task and a subsequent 5-minute mental arithmetic task (serial subtraction) performed in front of a panel of two strangers dressed in white lab coats and holding clipboards, introduced as "the evaluators," and a large conspicuous video camera. The TSST procedure followed a detailed script to ensure its systematic and controlled delivery.

Because the TSST was administered before and at the end of the trial, several measures were taken to lower the potential for stress habituation and to improve methodological rigor for the second TSST: 1) the evaluators were switched so that they would be strangers, 2) the TSST was moved to a different room, 3) a different arithmetic task was employed to avoid practice effects and 4) participants were told that their performance on the first speech was in the low range, and that this was their chance to improve their score (method used by T.D. Pace, PhD, personal communication, oral, 4-27-2012).

D. Interventions

1. Mindfulness-Based Stress Reduction (MBSR)—The MBSR program has been described previously.¹¹Briefly, this intervention is comprised of 8 weekly group classes with a single weekend "retreat" day, and daily home practice guided by audio recordings. In-class practices (breath-awareness, a body-scan, and gentle Hatha yoga) are used to cultivate awareness of internal present-moment experiences with an accepting, non-judgmental stance. For example, breath-awareness practice starts with the awareness of the sensations of breathing, then expands to other body sensations, thoughts and emotions, all of which are treated with acceptance and non-judgment, and are allowed to "pass by" in order to return mental focus to the breath. The Body-Scan exercise guides the attention sequentially through the body, focusing on sensations of each area, and the yoga practices contain gentle stretching and slow movements, focusing on present experience and treating the body kindly. Participants were also instructed in "informal" home mindfulness practice (e.g. present-focused awareness during eating, bathing, or cleaning).

For this protocol, some small adjustments were made to improve adherence and practicality: classes were shortened from 2.5 to 2 hours, the day-long retreat to 4 hours, and the homework from 45 to 20 minutes. In addition, *metta* (loving-kindness) was introduced in the first class, and a *metta* CD for home practice was included. The class was taught by an MBSR instructor with over 8 years of experience.

2. Stress Management Education—The SME course was designed as an active control, for comparison with MBSR, and did not contain any mindfulness components. It alsoconsisted of an 8-week two-hour class, with 20 minute homework exercises, and a 4-hour weekend "Special Class", such that the total number of minutes of both class and home activities were exactly matched with MBSR. The SME course was taught in a didactic format, covering topics relevant to stress, stress physiology, effect of stress on body systems, time management techniques, sleep physiology, insomnia, optimal nutrition, effects of stress on diet, caffeine, exercise, stress hardiness, and factors that can buffer the impact of stress, such as humor, altruism, and volunteering. The course content was based on the control

condition used by Dusek et al³¹ but delivered in a group lecture format. To more closely match the yoga portion of MBSR, SME included gentle strength and posture exercises with a physical therapist for the same number of total minutes. Extra resistance bands were provided forassigned home exercises. There was no aerobic exercise in the course.

The weekend Special Class included stability ball exercise instruction, a lecture on functional movement and individual postural assessments with a fitness instructor, a short massage, and a lecture from a licensed dietician. Similar to the MBSR class, participants in SME were provided 20 minute audio book recordings to listen to at home (same total number of minutes). The SME class was taught by an instructor with 9 years of experience in providing health and wellness courses in a hospital-based clinic to groups of patients with physical health conditions, and a physical therapist with 22 years of experience.

All the MBSR and SME classes were audiotaped, and 20% of the classes randomly reviewed by one of the authors not involved in assessments (EAH) for content, using a classes' weekly content checklist to assess fidelity.

E. Statistical Analysis

Data analysis was performed using STATA version 11.1 (College Station, Texas). Analyses were conducted for a modified intent-to-treat (ITT) sampledefined as all participants who had at least one treatment session (n=48, MBSR vs. n=41, SME), with last observation carried forward (LOCF). The HAM-A was defined a priori as the primary and the CGI-Sas the secondary outcome variable. A mean imputation method for measures with 15% or less missing items was employed.

Demographic data were examined using independent samples t-tests, and Fisher's exact tests for dichotomous variables. Independent samples t-tests and repeated measure ANOVAs were employed to compare changes in clinical symptoms and other psychometric ratings. Primary univariate analyses consisted of t-tests for continuous outcome variables (i.e. HAM-A, BAI and PSQI scores) and Fisher's exact test for binary variables (responder status). The level of statistical significance was set to 0.05 (two-tailed).

III. Results

A. Study Population

The 89 subjects who enrolled in the study and attended at least one class were included in the modified ITT analysis. Socio-demographic and clinical characteristics are reported in Table 1. Three participants in the SME group discontinued before any treatment, and one was removed due to later discovery of lack of eligibility. BAI scores were not available for the first 7 participants, and the CGI-S score was missing for one subject. Adverse events were 2% for MBSR (n=1, "muscle soreness") and 2% for SME (n=1, "sleep disruption").

B. Anxiety Symptom Outcomes

A repeated measure analysis of variance (ANOVA), with time (baseline and endpoint) as the repeated measure, treatment arm as between-subjects factor and HAM-A score as the dependent variable was significant (F(1, 87)=2.86, P<0.001). The analyses revealed a main effect of time, F(1,87)=66.93, P<0.001 but no significant treatment arm × time interaction, F(1,87)=1.38, P=0.244. To further examine the main effect of time, we conducted two dependent samples t-test examining changes from baseline to endpoint within the MBSR and SME group (see table 2).HAM-A scores decreased significantly for both groups (see Table 2).

A repeated measure ANOVA, with time (baseline and endpoint) as the repeated measure, treatment arm as between-subjects factor and BAI score as the dependent variable, found a main effect of time, F(1,79)=28.52, P<0.001 and a significant treatment arm × time interaction, F(1,79)=4.31, P=0.041. Mean BAI scores decreased for the MBSR group and for the SME group but showed a significantly greater decrease in the MBSR group. Similarly, a repeated measure ANOVA, with time as the repeated measure, treatment arm as between-subjects factor and CGI-S score as the dependent variable, found a main effect of time (F(1,84)=62.19, P<0.001) and a significant treatment arm × time interaction (F(1,84)=4.51, P=0.0366). Change scores for symptom measuresappear in Figure 2.

Responder status was defined as a CGI-I of 1 ("Very Much Improved") or 2 ("Much Improved") at endpoint. Response rate was greater for MBSR (29/44; 66%) than for SME (14/35; 40%); (*P*=0.025). The risk ratio for response to MBSR was 1.65 (95% CI, 1.04-2.60) and the number needed to treat was 3.9 (95% CI, 2.23-26.19).

Sleep Quality—Because the allowed psychiatric medications (SSRIs and benzodiazepines) affect sleep and can potentially obscure treatment-related effects, the measurement of sleep changes was restricted to participants not taking psychiatric medications (N=61). A repeated measure ANOVA, with time (baseline and endpoint) as the repeated measure, treatment arm as between-subjects factor and PSQI score as the dependent variable found a main effect of time (F(1,59)=24.55, *P*<0.001) and a significant treatment arm × time interaction (F(1,59)=4.69, *P*=0.035). AlthoughPSQI scoresimproved from baseline to endpoint both treatment groups, the MBSR group had a greater reduction (mean change score(SD) for MBSR=2.6(3.6), SME=1.0(1.9).

C. Stress Reactivity

Ratings of distress, anxiety, and self-judgment were assessed during each of the two TSST's and the changes compared between groups as a measure of how 'resilient' individuals were to subsequent stress. Scores of the participants who completed the protocol were compared. Although study participants were asked to avoid starting new treatments during the study, three individuals initiated antidepressant or benzodiazepine medications, all in MBSR. These three subjects were included in the modified ITT analysis of clinical outcome measures above but were not included in the TSST stress reactivity analyses due to their known effect on the TSST response³².Removing these three subjects from the clinical outcome measure analyses above did not change the direction, magnitude, or significance of the results.

A repeated measure ANOVA, with time (baseline and endpoint) as the repeated measure, treatment arm as between-subjects factor and state STAI (STAI-S) score as the dependent variable found a main effect of time (F(1,73)=47.11, P<0.001) and a significant treatment arm × time interaction (F(1,73)=4.37, P=0.040).STAI-S scores dropped from 53.9 to 40.8 in the MBSR group and 52.2 to 45.2 in the SME group. Similarly, a repeated measure ANOVAwith time as the repeated measure, treatment arm as between-subjects factor and SUDS score as the dependent variable found a main effect of time (F(1,68)=37.10, P<0.001) and a significant treatment arm × time interaction (F(1,68)=5.25, P=0.025). SUDS scores dropped from 53.2 to 28.7 in the MBSR group and 50.5 to 39.4 in the SME group.

Self-Evaluation—Participants completed the Self-Statements during Public Speaking questionnaire (SSPS), indicating their amount of agreement with the provided positive (SSPS-P) and negative self-statements (SSPS-N). A repeated measure ANOVA, with time as the repeated measure, treatment arm as between-subjects factor and SSPS-P score as the dependent variable found a main effect of time (F(1,72)=4.49, P=0.038) and a significant

treatment arm \times time interaction (F(1,72)=8.64, *P*=0.004).There was a greater increase in agreement with the positive statements with MBSR (15.9 to 18.6) compared to SME (16.9 to 16.5).

The mean score for negative statements decreased in both groups, but did not differ between groups. Specifically, a repeated measure ANOVA, with time as the repeated measure, treatment arm as between-subjects factor and SSPS-N score as the dependent variable found a main effect of time (F(1,72)=11.5, *P*=0.001) but a non-significant treatment arm × time interaction (F(1,72)=1.32, *P*=0.26).

IV. Discussion

This is the first RCT employing an active control group to examine the effect of MBSR on GAD. We found significantly larger reductions in most (CGI-S, CGI-I, BAI, PSQI) but not all (HAM-A) of our clinical outcome measures. One possible explanation is that the HAM-A, which heavily weighs somatic symptoms, was not sensitive to the change in psychological symptoms; indeed, the HAM-A scale has been reported to be "dominated by the somatic correlates of anxiety."³³This was suggested by post-hoc analyses which showed a greater(although non-significant) drop(4.8 versus 3.9), in the psychological symptom HAM-A subscale in the MBSR group compared to the SME group, and a greater drop in the BAI psychological symptom subscale in the MBSR group compared to the SME group (3.12 versus 1.51, t(79)=-1.81, *P*=0.07). Given greater differences in self-report and global improvement ratings than HAM-A scores, it is also possible that the MBSR participants experienced a decrease in overall distress and impairment that was not reflected in GAD symptom change as measured by the HAM-A. This distinction between symptom severity and symptom distress has been made in the pain literature, where mindfulness meditation training was associated with a decrease in "pain unpleasantness."^{34, 35}

Using the standard outcome measure of the HAM-A to calculate effect sizes of the active treatment, the MBSR group's effect size (pre- to post-treatment, Cohen's d) was 1.06, which is similar to other psychosocial treatment studies (Cohen's d of 0.73 to 1.37 in studies of CBT; ^{36,37}also for review see meta-analysis by Stewart and Chambless 2009³⁸ that reports a Hedges' g overall effect size of 0.92 for CBT).

"Resilience" is defined as "the ability of a substance or object to spring back into shape; the capacity to recover quickly from difficulties" (Oxford English Dictionary); given that this term measures a reaction to something, the use of a paper questionnaire to measures resilience seems wanting. Indeed, the TSST has been used as a measure of resilience in many different populations including healthy controls, as it gives scientists an opportunity to systematically measure how well an individual copes with and recovers from a well-recognized significant stress³⁹⁻⁴¹. We found a greater reduction in ratings of distress and anxiety after the TSST with MBSR than SME, suggesting meditation training may have improved coping or "resilience" to this performance stress task. Our findings are consistent with Britton and colleagues⁴²who found that participants with partially remitted depression had a greater reduction in STAI scores after the TSST with MBCT compared to a wait-list control.

Because mindfulness meditation teaches participants to let thoughts pass by without judgment,⁹it is possible that participants who learned MBSR were less likely to ruminate over negative thoughts about the speech and their performance, and treated themselves with more kindness and less self-judgment, an inherent part of the practice. This hypothesis is supported by the significant increase in positive self-statement agreement in the SSPS, which occurred with MBSR but not SME, and represents a possible growth in positive self-

regard which is distinct from the decrease in anxiety symptoms overall. Indeed, lower positive emotion associated with the TSST has been shown to predict increased depression symptoms over the following year.⁴³

The study has several limitations. First, our sample was relatively small, and large-scale replications are needed. Second, although comorbidity rates of depression and anxiety disorders in our sample are consistent with other treatment seeking GAD populations,⁴⁴⁻⁴⁵ large epidemiological studies have reported higher comorbidity rates among GAD patients, suggesting that our results might not be completely generalizable." Third, the study included some participants taking psychiatric medication. While our meditation training had a significant effect (despite the sample comprising a mixed clinical population), the small numbers of participants on medication, balanced between groups, precluded the examination of medications effects on response. Lastly, our study lacked a clinical diagnostic assessment at endpoint.

In conclusion, our findings suggest that mindfulness meditation training, in the form of MBSR, can reduce anxiety symptoms in patients with GAD even when compared to an active control condition, and is a treatment option worth pursuing in larger investigational trials. We also observed that patients who learned mindfulness meditation had improved coping during a laboratory stress paradigm, raising the possibility that mindfulness may imbue some resilience to stressful psychological challenges.

Acknowledgments

The authors would like to thank Zayda Vallejo and Jennifer Johnston for their work in teaching the study courses, and the MGH hospital volunteers who assisted in this study, and to acknowledge nursing support from the Harvard Clinical and TranslationalScienceCenter (NIH Award #UL1 RR 025758 and financial contributions from HarvardUniversity and its affiliated academic health care centers). The content is solely the responsibility of the authors and does not necessarily represent the official views of Harvard Catalyst, HarvardUniversity and its affiliated academic health care centers for Research Resources, or the National Institutes of Health.

Funding/support: This study was primarily supported by grant K23AT4432 from the NationalCenter on Complementary and Alternative Medicine, National Institutes of Health (Hoge, P.I.). The Highland Street Foundation provided additional support including to Ms Metcalf andDrs. Simon, Bui, Marques and Pollack.

References

- Kessler RC, Berglund P, Demler O, Jin R, Merikangas KR, Walters EE. Lifetime prevalence and age-of-onset distributions of DSM-IV disorders in the National Comorbidity Survey Replication. Arch Gen Psychiatry. Jun; 2005 62(6):593–602. [PubMed: 15939837]
- Zinbarg RE, Lee JE, Yoon KL. Dyadic predictors of outcome in a cognitive-behavioral program for patients with generalized anxiety disorder in committed relationships: a "spoonful of sugar" and a dose of non-hostile criticism may help. Behaviour research and therapy. Apr; 2007 45(4):699–713. [PubMed: 16904063]
- Dugas MJ, Brillon P, Savard P, et al. A randomized clinical trial of cognitive-behavioral therapy and applied relaxation for adults with generalized anxiety disorder. Behav Ther. Mar; 2010 41(1):46–58. [PubMed: 20171327]
- 4. Bandelow B, Chouinard G, Bobes J, et al. Extended-release quetiapine fumarate (quetiapine XR): a once-daily monotherapy effective in generalized anxiety disorder. Data from a randomized, double-blind, placebo- and active-controlled study. Int J Neuropsychopharmacol. Apr; 2010 13(3):305–320. [PubMed: 19691907]
- Rickels K, Rynn M, Iyengar M, Duff D. Remission of generalized anxiety disorder: a review of the paroxetine clinical trials database. J Clin Psychiatry. Jan; 2006 67(1):41–47. [PubMed: 16426087]

Hoge et al.

- Simon NM, Worthington JJ, Moshier SJ, et al. Duloxetine for the treatment of generalized social anxiety disorder: a preliminary randomized trial of increased dose to optimize response. CNS Spectr. Jul; 2010 15(7):367–373. [PubMed: 20625362]
- Yonkers KA, Warshaw MG, Massion AO, Keller MB. Phenomenology and course of generalised anxiety disorder. Br J Psychiatry. Mar; 1996 168(3):308–313. [PubMed: 8833684]
- Hofmann SG, Sawyer AT, Witt AA, Oh D. The effect of mindfulness-based therapy on anxiety and depression: A meta-analytic review. J Consult Clin Psychol. Apr; 2010 78(2):169–183. [PubMed: 20350028]
- 9. Bishop SRB, Lau M, Shapiro S, et al. Mindfulness: A Proposed Operational Definition. Clin Psychol Sci Prac. 2004; 11(3):230–241.
- Roemer L, Lee JK, Salters-Pedneault K, Erisman SM, Orsillo SM, Mennin DS. Mindfulness and emotion regulation difficulties in generalized anxiety disorder: preliminary evidence for independent and overlapping contributions. Behav Ther. Jun; 2009 40(2):142–154. [PubMed: 19433145]
- Kabat-Zinn J, Massion AO, Kristeller J, et al. Effectiveness of a meditation-based stress reduction program in the treatment of anxiety disorders. Am J Psychiatry. Jul; 1992 149(7):936–943. [PubMed: 1609875]
- Vollestad J, Sivertsen B, Nielsen GH. Mindfulness-based stress reduction for patients with anxiety disorders: evaluation in a randomized controlled trial. Behaviour research and therapy. Apr; 2011 49(4):281–288. [PubMed: 21320700]
- Evans S, Ferrando S, Findler M, Stowell C, Smart C, Haglin D. Mindfulness-based cognitive therapy for generalized anxiety disorder. J Anxiety Disord. May; 2008 22(4):716–721. [PubMed: 17765453]
- 14. Kim YW, Lee SH, Choi TK, et al. Effectiveness of mindfulness-based cognitive therapy as an adjuvant to pharmacotherapy in patients with panic disorder or generalized anxiety disorder. Depress Anxiety. 2009; 26(7):601–606. [PubMed: 19242985]
- Krisanaprakornkit T, Krisanaprakornkit W, Piyavhatkul N, Laopaiboon M. Meditation therapy for anxiety disorders. Cochrane Database Syst Rev. 2006; (1):CD004998. [PubMed: 16437509]
- Ospina MB, Bond K, Karkhaneh M, et al. Clinical trials of meditation practices in health care: characteristics and quality. J Altern Complement Med. Dec; 2008 14(10):1199–1213. [PubMed: 19123875]
- Ospina MB, Bond K, Karkhaneh M, et al. Meditation practices for health: state of the research. Evid Rep Technol Assess (Full Rep). Jun.2007 (155):1–263. [PubMed: 17764203]
- Chiesa A, Serretti A. A systematic review of neurobiological and clinical features of mindfulness meditations. Psychol Med. Aug; 2010 40(8):1239–1252. [PubMed: 19941676]
- First, MB.; Gibbon, M.; Spitzer, RL.; Williams, JBW. Structured Clinical Interview for Axis I DSM-IV Disorders—Non-Patient Edition (SCID-I/NP, Version 2.0). New York State Psychiatric Institute; 1996.
- Shear MK, Vander Bilt J, Rucci P, et al. Reliability and validity of a structured interview guide for the Hamilton Anxiety Rating Scale (SIGH-A). Depress Anxiety. 2001; 13(4):166–178. [PubMed: 11413563]
- 21. Guy, W. Clinical global impression. In: Guy, W., editor. ECDEU assessment manual for psychopharmacology. National Institute of Mental Health; Rockville, MD: 1976. p. 218-221.
- 22. Beck AT, Epstein N, Brown G, Steer RA. An inventory for measuring clinical anxiety: psychometric properties. J Consult Clin Psychol. Dec; 1988 56(6):893–897. [PubMed: 3204199]
- Buysse DJ, Reynolds CF 3rd, Monk TH, Berman SR, Kupfer DJ. The Pittsburgh Sleep Quality Index: a new instrument for psychiatric practice and research. Psychiatry Res. May; 1989 28(2): 193–213. [PubMed: 2748771]
- Spielberger, CD. Manual for the State-Trait Anxiety Inventory for Children. Consulting Psychologists Press; Palo Alto, CA: 1973.
- 25. Wolpe, J. The practice of behavior therapy. Pergamon; New York: 1969.
- 26. Eifert GH, Zvolensky MJ, Sorrell JT, Hopko DR, Lejuez CW. Predictors of Self-Reported Anxiety and Panic Symptoms: An Evaluation of Anxiety Sensitivity, Suffocation Fear, Heart-Focused

Anxiety, and Breath-Holding Duration. Journal of Psychopathology and Behavioral Assessment. 1999; 21(4):293–305.

- Spira AP, Zvolensky MJ, Eifert GH, Feldner MT. Avoidance-oriented coping as a predictor of panic-related distress: a test using biological challenge. J Anxiety Disord. 2004; 18(3):309–323. [PubMed: 15125979]
- Tanner BA. Validity of global physical and emotional SUDS. Appl Psychophysiol Biofeedback. Mar; 2012 37(1):31–34. [PubMed: 22038278]
- Hofmann SG, Dibartolo PM. An instrument to assess self-statements during public speaking: scale development and preliminary psychometric properties. Behav Ther. 2000; 31(3):499–515. [PubMed: 16763666]
- Kirschbaum C, Pirke KM, Hellhammer DH. The 'Trier Social Stress Test'--a tool for investigating psychobiological stress responses in a laboratory setting. Neuropsychobiology. 1993; 28(1-2):76– 81. [PubMed: 8255414]
- Dusek JA, Chang BH, Zaki J, et al. Association between oxygen consumption and nitric oxide production during the relaxation response. Med Sci Monit. Jan; 2006 12(1):CR1–10. [PubMed: 16369463]
- Fries E, Hellhammer DH, Hellhammer J. Attenuation of the hypothalamic-pituitary-adrenal axis responsivity to the Trier Social Stress Test by the benzodiazepine alprazolam. Psychoneuroendocrinology. Nov; 2006 31(10):1278–1288. [PubMed: 17097811]
- 33. Emilien, G.; Durlach, C.; Lepola, U.; Dinan, T. Anxiety Disorders: Pathophysiology and Pharmacological Treatment. 2002.
- Perlman DM, Salomons TV, Davidson RJ, Lutz A. Differential effects on pain intensity and unpleasantness of two meditation practices. Emotion. Feb; 2010 10(1):65–71. [PubMed: 20141303]
- 35. Gard T, Holzel BK, Sack AT, et al. Pain Attenuation through Mindfulness is Associated with Decreased Cognitive Control and Increased Sensory Processing in the Brain. Cereb Cortex. Dec 15.2011
- Reinecke A, Rinck M, Becker ES, Hoyer J. Cognitive-behavior therapy resolves implicit fear associations in generalized anxiety disorder. Behaviour research and therapy. Jan; 2013 51(1):15– 23. [PubMed: 23168327]
- Stanley MA, Beck JG, Glassco JD. Treatment of Generalized Anxiety in Older Adults: A Preliminary Comparison of Cognitive-Behavioral and Supportive Approaches. Behavior Therapy. 1996; 27:565–581.
- Stewart RE, Chambless DL. Cognitive-behavioral therapy for adult anxiety disorders in clinical practice: a meta-analysis of effectiveness studies. J Consult Clin Psychol. Aug; 2009 77(4):595– 606. [PubMed: 19634954]
- Armbruster D, Mueller A, Strobel A, Lesch KP, Brocke B, Kirschbaum C. Children under stress -COMT genotype and stressful life events predict cortisol increase in an acute social stress paradigm. Int J Neuropsychopharmacol. Oct; 2012 15(9):1229–1239. [PubMed: 22152146]
- Kudielka BM, Schmidt-Reinwald AK, Hellhammer DH, Schurmeyer T, Kirschbaum C. Psychosocial stress and HPA functioning: no evidence for a reduced resilience in healthy elderly men. Stress. May; 2000 3(3):229–240. [PubMed: 10938584]
- Smeets T. Autonomic and hypothalamic-pituitary-adrenal stress resilience: Impact of cardiac vagal tone. Biological psychology. May; 2010 84(2):290–295. [PubMed: 20206227]
- Britton WB, Haynesb PL, Fridelc KW, Bootzinc RR. Mindfulness-Based Cognitive Therapy Improves Polysomnographic and Subjective Sleep Profiles in Antidepressant Users with Sleep Complaints. Psychother Psychosom. 2012; 81(5):296–304. [PubMed: 22832540]
- Aschbacher K, Epel E, Wolkowitz OM, Prather AA, Puterman E, Dhabhar FS. Maintenance of a positive outlook during acute stress protects against pro-inflammatory reactivity and future depressive symptoms. Brain Behav Immun. Feb; 2012 26(2):346–352. [PubMed: 22119400]
- Lenze EJ, Rollman BL, Shear MK, et al. Escitalopram for older adults with generalized anxiety disorder: a randomized controlled trial. Jama. Jan 21; 2009 301(3):295–303. [PubMed: 19155456]
- Wetherell JL, Gatz M, Craske MG. Treatment of generalized anxiety disorder in older adults. J Consult Clin Psychol. Feb; 2003 71(1):31–40. [PubMed: 12602423]

Clinical Points

- **1.** Mindfulness-Based Stress Reduction appears to be an effective tool to reduce anxiety in patients with Generalized Anxiety Disorder.
- 2. Patients who learned Mindfulness Meditation had less stress reactivity, and were more resilient, to a laboratory stress task.

Hoge et al.

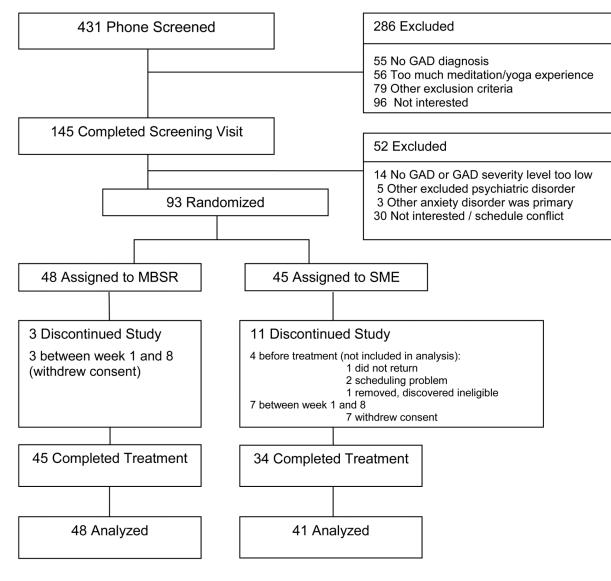
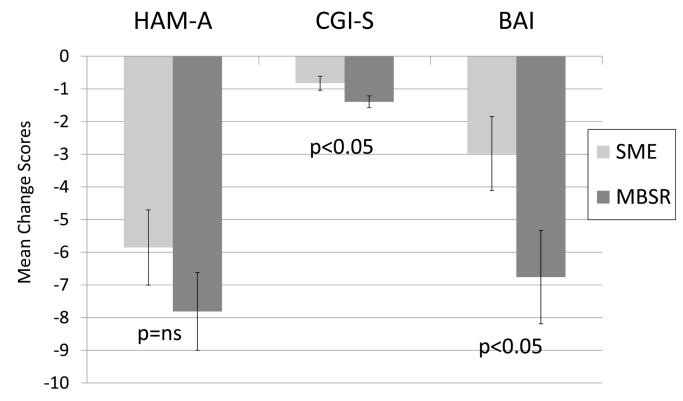


Figure 1. CONSORT Chart



HAMA=Hamilton Anxiety Scale CGI-S= Clinical Global Impression of Severity BAI= Beck Anxiety Inventory

Figure 2.

Anxiety Symptom Change Scores in modified ITT analyses of MBSR compared to SME

Hoge et al.

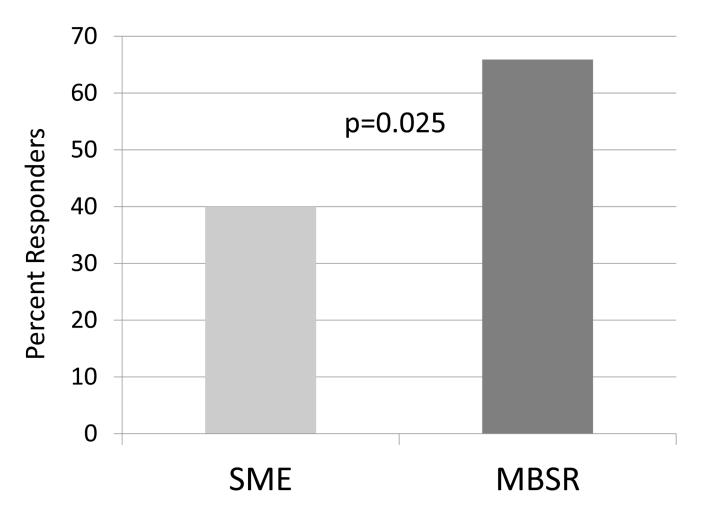
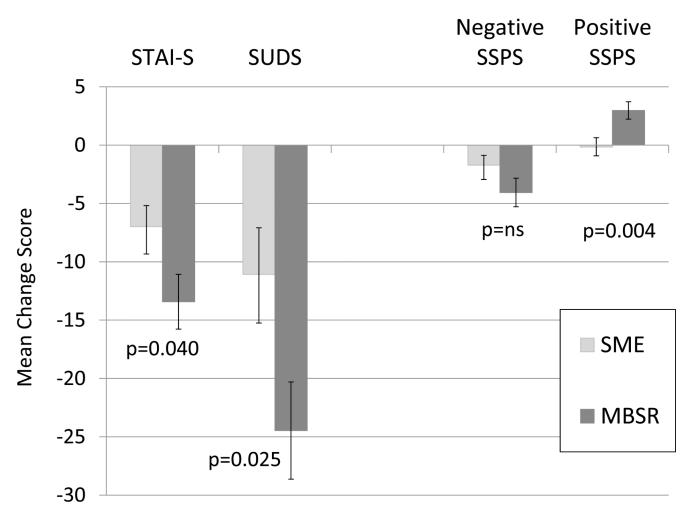


Figure 3. Treatment Responders (CGI-I of 1 or 2)

Hoge et al.



STAI-S= State-Trait Inventory, State SUDS= Subjective Units of Distress Scale SSPS= Self-Statements during Public Speaking scale

Figure 4.

Stress Reactivity Task Score Changes

Table 1

Demographic and Clinical Characteristics of Patients with GAD who Completed at Least One Treatment Session

	MBSR	SME	p-value
Characteristic	(N=48)	(N=41)	
Sex: N (%)			0.67
Male	25 (52)	19 (46)	
Female	23 (48)	22 (54)	
			0.95
White	40 (83)	36 (88)	
Black	3 (6)	3 (7)	
Asian	4 (8)	2 (5)	
Other	1 (2)	0	
Age (years): Mean (SD)	41 (14)	37 (12)	0.18
Medication use (Stable SSRI or benzodiazepines, N(%)	9 (18)	8 (20)	1.0
Comorbid Depression, current, N(%)	5 (10)	6 (15)	0.75
Comorbid Panic Disorder, current, N(%)	3 (6)	4 (10)	0.7
Comorbid Social Anxiety Disorder, current, N(%)	13 (28)	12 (30)	1.0

NIH-PA Author Manuscript

	Baseline		Endpoint		Within compa	Within group comparison
Hamilton Anxiety Scale	mean	SD	mean	SD	t(df)	Ρ
MBSR	21.46	7.35	13.65	7.01	5.33(47)	<0.001
SME	22.12	5.89	16.27	7.26	7.26 4.01(40)	<0.0001
Clinical Global Impression- Severity	mean	SD	mean	SD	t(df)	Ρ
MBSR	4.54	0.97	3.15	1.11	7.6(47)	<0.0001
SME	4.38	0.98	3.58	1.28	3.8(39)	0.0002
Beck Anxiety Inventory	mean	SD	mean	SD	t(df)	Ρ
MBSR	16.01	8.81	9.10	7.11	4.7(40)	<0.0001
SME	14.31	8.19	11.33	5.65	2.6(39)	0.012