MORPHOPHYSIOLOGICAL AND NUTRITIONAL BEHAVIOR OF Hymenaea stigonocarpa Mart. ex Hayne (FABACEAE) SEEDLINGS SUBMITTED TO LIMING

Patrícia Oliveira da Silva^{2*} Deandro Carlos² Paulo Eduardo Menezes – Silva³ Andréia Mendes da Costa², Carlos Ribeiro Rodrigues², Lucas Loram-Lourenço⁴ and Jorciane Souza Dias⁵

¹Received on 13.11.2018 accepted for publication on 23.07.2019.

³ Instituto Federal de Educação Ciência e Tecnologia Goiano, Programa de Pós-Graduação em Biodiversidade e Conservação, Rio Verde, GO - Brasil.. E-mail: cpaulomenezesbio@gmail.com>.

⁴ Universidade Federal de Goiás, Programa de Pós-Graduação em Biotecnologia e Biodiversidade, Goiânia, GO - Brasil. E-mail: <lucas. loram@outlook.com>

⁵ Instituto Federal de Educação Ciência e Tecnologia Goiano, Graduanda em Engenharia Ambiental, Rio Verde, GO - Brasil. E-mail: <jorciane_souza@hotmail.com>.

*Corresponding author.

ABSTRACT – Liming is beneficial for plants as it promotes pH elevation, neutralization of toxic aluminum, increase in calcium (Ca^{2+}) and magnesium (Mg^{2+}) supply, and provides greater root systems. However, it is known that different species, mainly those native to the Cerrado, respond in different ways to this technique. Given the above, the objective of this study was to determine how *Hymenaea stigonocarpa* ("Jatobá-do-Cerrado") seedlings respond to liming in Dystrophic Red Latosol. The plants were cultivated in four-liter pots, submitted to different base saturation (natural soil, 30, 45, 60 and 75% V) and maintained in a greenhouse. Biometrics, biomass, nutritional content and physiological parameters were evaluated. A difference in Ca^{2+} and Mg^{2+} contents between leaves and stems was observed, leading to significant reductions in stomatal conductance, transpiration, internal CO₂ concentration and internal and external CO₂ concentration ratios, resulting in a reduction of the investment in growth and biomass. Given these results, there is no need for liming in the production of *H. stigonocarpa* seedlings in a Dystrophic Red Latosol.

Keywords: Growth; Jatobá-do-Cerrado; Base Saturations.

COMPORTAMENTO MORFOFISIOLÓGICO E NUTRICIONAL DE MUDAS DE Hymenaea stigonocarpa Mart. ex Hayne (FABACEAE) SUBMETIDAS A CALAGEM

RESUMO – A calagem é benéfica para as plantas por promover a elevação do pH, neutralização do alumínio tóxico, aumentar o fornecimento de cálcio (Ca^{2+}) e magnésio (Mg^{2+}) e propiciar maior sistema radicular. No entanto, sabe-se que as espécies, principalmente nativas do Cerrado, respondem de formas distintas a essa técnica. Diante do exposto, o objetivo deste estudo foi determinar de que forma mudas de **Hymenaea** stigonocarpa ("Jatobá-do-Cerrado") respondem a calagem em Latossolo Vermelho Distrófico. As plantas foram cultivadas em vasos de quatro litros, submetidas a diferentes saturações de bases (solo natural, 30, 45, 60 e 75% de V) e mantidas em casa de vegetação. Foram avaliadas a biometria, biomassa, teor nutricional e parâmetros fisiológicos. Houve diferença para o teor de Ca^{2+} e Mg^{2+} nas folhas e caule e isso culminou na redução significativa da condutância estomática, transpiração, concentração interna de CO_2 e a relação concentração interna e externa de CO_2 , o que levou a redução do investimento em crescimento e biomassa. Diante dos resultados obtidos, para a produção de mudas de **H. stigonocarpa** em Latossolo Vermelho Distrófico não há necessidade de realizar calagem.

Palavras-Chave: Crescimento; Jatobá do cerrado; Saturações de bases.



Revista Árvore 2019;43(3):e430305 http://dx.doi.org/10.1590/1806-90882019000300005

² Instituto Federal de Educação Ciência e Tecnologia Goiano, Programa de Pós-Graduação em Agronomia, Rio Verde, GO - Brasil. E-mail: <patriciabiologiaifg@gmail.com>,<leandro.carlos@ifgoiano.edu.br>,<andreiamendes226@gmail.com> and <carlos.rodrigues@ifgoiano.edu.br>.

1.INTRODUCTION

Low fertility and nutrient availability, problems such as soil acidity and aluminum toxicity limit plant productivity, preventing plants from reaching their full potential (Rao et al., 2016). To correct these factors, liming is practiced. This technique aims to improve production potential by correcting soil acidity to obtain optimum yields. The soil acid/alkaline balance (as measured by pH) is very important in maintaining optimal soil nutrient availability and minimizing potential toxicities (Agegnehu et al., 2019). Liming increases base saturation and calcium and magnesium availability, while phosphorus and molybdenum fixation which are reduced by the inactivation of reactive constituents and toxicity due to excess soluble aluminum, iron and manganese, is corrected, also promoting root growth and improving nutrient absorption (Agegnehu et al., 2019).

Several studies have applied this technique in the production of forest species seedlings. These studies indicate that species from different ecological groups present positive to liming responses, and that this result is only obtained for plants classified as pioneers and secondary species (Furtini Neto et al., 1999). However, some studies report no difference between pioneer and climax species (Macedo, 2008), and others demonstrate that liming did not promote differences even in pioneers, as in the case of Schizolobium parahyba (Vell.) S. F. Blake and Leucochloron incuriale (Vellozo) Barneby and Grimes (Coneglian et al., 2016; Santos et al., 2019). Liming promoted negative responses to seedling growth in Plathymenia foliolosa Benth and Dimorphandra mollis Benth (Freitas et al., 2017b; Cota et al., 2019), while positive response was noted in Dalbergia nigra (Vell.) Allemão ex Benth (Carlos et al., 2018). These results indicate that forest species may respond in different ways.

Studies of this nature are scarce for some Cerrado species, and no information in the literature to help seedling producers is available. This is the case for *Hymenaea stigonocarpa* Mart ex Hayne from the Fabaceae botanical family, a medicinal species found in the Brazilian savannah, popularly known as "*Jatobá-do-Cerrado*" and widely used against general and respiratory pain (Fiebig and Pasa, 2018). *H. stigonocarpa* also produces high quality hard and sturdy wood (Moraes et al., 2018) and is also used in the recovery of degraded areas (Silva et al., 2014).

However 12 02

granulometry assessments according to the pipette method (Embrapa, 1997). Thus, the soil in its natural condition displays the following characteristics: pH of 4.3; 0.30 cmolc dm⁻³ of aluminum (Al⁺³); 0.4 cmolc dm-3 of calcium (Ca²⁺); 0.1 cmolc dm⁻³ of magnesium (Mg²⁺); 1 mg dm⁻³ of phosphorous (P); 100 mg dm⁻³ of potassium (K); 2.7 g kg⁻¹ of organic matter, 12% base saturation (V) and 500, 320 and 180 g kg⁻¹ clay, sand and silt, respectively.

Plants were grown in four-liter pots and the experimental design was completely randomized, consisting of five treatments (natural soil, 30, 45, 60 and 75% de V) and four repetitions each, totaling 20 experimental units. The Raij (1981) methodology was used to raise the soil base saturation to the levels of interest. The corrective agents calcium carbonate (CaCO₃) and magnesium carbonate (MgCO₃) were used at a 4: 1 ratio (Freitas et al., 2017a) and incorporated individually into the pots.

Basic fertilization was calculated by meeting the basic fertilization requirements (mg dm⁻³), according to Carlos et al. (2015): 180 of N, 300 of P, 150 of K, 40 of S, 1.33 of Cu, 0.81 of B and 4 of Zn. Monoammonium phosphate, urea, ammonium sulfate, potassium chloride, copper sulfate, boric acid and zinc sulfate were used as sources, all applied as a nutrient solution.

In nutritional terms, studies indicate that *H. stigonocarpa* responds to phosphate fertilization (Alves et al., 2015) as well as agro-industrial waste (Mizobata et al., 2016). However, no research demonstrating liming effects on *H. stigonocarpa* seedling production is available. Given the above, the aim of this study was to determine how *H. stigonocarpa* seedlings respond to elevation base saturation (liming) in a Dystrophic Red Latosol.

2.MATERIAL AND METHODS

2.1 Cultivation conditions and experimental design

Federal Institute Goiano-campus Rio Verde (17°47'

S e 50°54'W), Goiás, Brazil. The soil classified

as a Dystrophic Red Latosol (Embrapa, 2013),

was collected from the 0.0-0.20 m deep soil layer.

Samples from 0.0-0.20 m in depth were collected

at five different points for chemical analyses,

according to the Embrapa (2009) methodology and

This study was conducted in a greenhouse at the

scle

H. stigonocarpa seeds were manually scarified according to Santos (2011) and two were placed in each pot. After germination, thinning was performed leaving only one plant per pot. Planting occurred after 20 days of incubation in potted soil. The soil was maintained at 60% of field capacity according to the International Association of Engineering Geology (IAEG, 1979).

2.2 Biometric and biomass assessments

Biometric evaluations consisted of plant height (H) obtained with a millimeter ruler, taking as default the apical meristem (Delarmelina et al., 2014) and stem diameter (SD) measured with a digital caliper. The total number of expanded leaves (NL) was also counted.

Using photographic records of the leaves of each experimental unit, the leaf area (LA) was calculated using The Image J Software (Research Services Branch, National Institute of Mental Health, Bethesda, Maryland, USA). With the leaf area and leaf dry mass (LDM) data, the specific leaf area (SFA) was calculated using the formula proposed by Barbieri Junior et al. (2007): SFA= LA/LDM.

The plants were cut into leaves, stems and root and washed in distilled water. After separation of the vegetative organs, they were maintained in a forced air circulation oven at 65 °C until constant weight. Subsequently, the leaf dry mass (LDM), stem dry mass (SDM) and root dry mass (RDM) were obtained (Delarmelina et al., 2014).

2.3 Gas exchanges

The physiological analyses comprised photosynthetic rate [A, µmol (CO₂) m⁻² s⁻¹)] and transpiratory rate [E, mmol (H₂O) m⁻² s⁻¹], stomatal conductance [gs, mol (H₂O) m⁻² s⁻¹], internal CO2 concentration (Ci), relationship between internal and external CO₂ concentrations(Ci/Ca) and electron transport rate (ETR, µmol m⁻² s⁻¹), all performed using portable infrared gas analyzer (Infra Red Gas Analyser – IRGA, model Li-6400XT, Li-Cor, Nebraska, EUA) on a fully expanded leaf, between 8 and 11 am.

2.4 Nutritional Content

Leaf, stem and root Ca^{2+} and Mg^{2+} determinations were performed by atomic absorption spectrophotometry (Embrapa, 2009).

The data were subjected to analysis of variance by the F test for all variables at a significance level of 5% (p \leq 0.05). When differences were found between treatments, the regression analysis was used as function of base saturation levels for each significant variable, through the SISVAR 5.3 statistical program (Ferreira, 2011).

3.RESULTS

3.1 Biometric and biomass results

Biometric and biomass variables were not significantly affected by increased base saturation. However, both decreased with increasing base saturation (Figure 1A, C, D, E, F, G and H), except for stem diameter. The treatment resulting in the highest growth and biomass was the no liming (12%). The highest increase in stem diameter was observed at the highest base saturation (75%) (Figure 1B).

3.2 Nutritional Content

A difference between treatments was noted for nutritional content. Increased base saturation led to increased Ca²⁺ and Mg²⁺ content in both *H. stigonocarpa* seedling leaves (Figure 2A and C) and stems (Figure 2B and D). The data fit an increasing linear model, where the higher base saturation (75%) allowed for greater Ca²⁺ and Mg²⁺ translocation to leaves and stems.

3.3 Gas exchanges

All physiological *H. stigonocarpa* seedling parameters were reduced with increasing base saturation. Differences were found between treatments for transpiration, stomatal conductance, internal CO₂ concentration internal and external CO₂ ratios (Figure 3). The obtained data for these variables fit a decreasing linear model (Figure 3). The highest values found for physiological variables were 11.3 for *A*; 0.15 for *gs*; 2.6 for *E*; 274.8 for Ci; 0.68 for Ci/Ca and 104.5 for ETR, all promoted in the non-liming treatment (12%).

4.DISCUSSION

The increases base saturation did not influence *H. stigonocarpa* seedling growth and biomass

Revista Árvore 2019;43(3):e430305

SIF

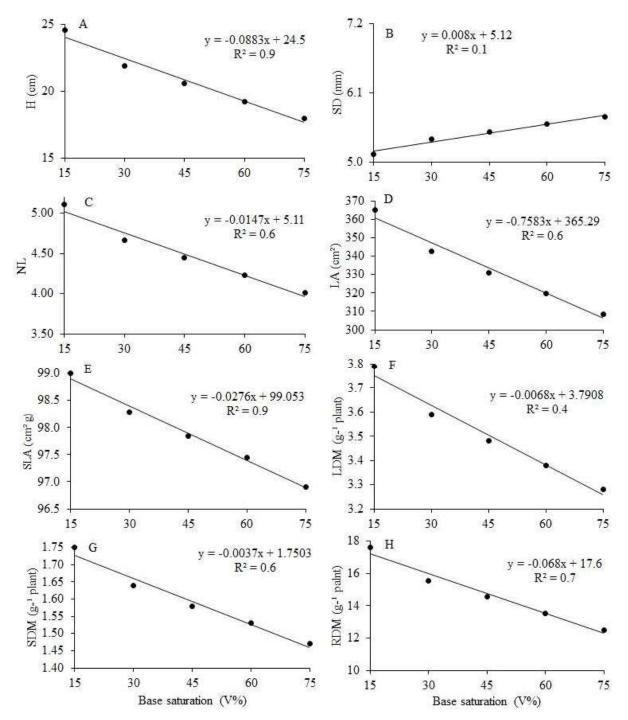


Figure 1 – Biometry and biomass for *Hymenaea stigonocarpa* (Fabaceae) seedlings submitted to base saturation elevation in Dystrophic Red Latosol. H-height, SD-stem diameter, NF-leaf number, LA-leaf area, SLA-specific leaf area, LDM-leaf dry mass, SDM-stem dry mass and RDM-root dry mass.

Figura 1 – Biometria e biomassa de mudas de Hymenaea stigonocarpa (Fabaceae) submetidas a elevação da saturação de bases em Latossolo Vermelho Distrófico. H-altura, D-diâmetro, NF-número de folhas, AF- área foliar, AFE-área foliar específica, MSFmassa seca foliar; MSC-massa seca do caule e MSR-massa seca radicular.

Revista Árvore 2019;43(3):e430305



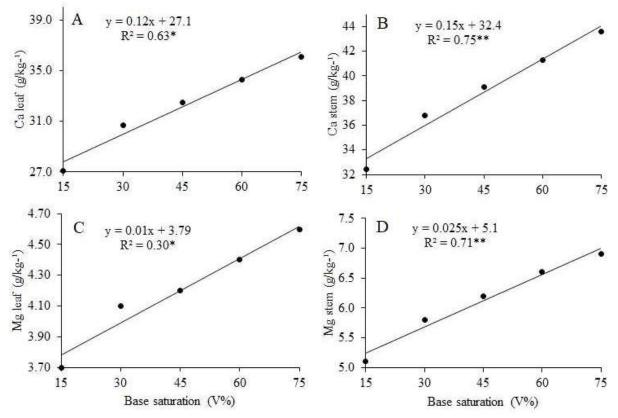


Figure 2 – Nutritional content of Calcium (Ca²⁺) and Magnesium (Mg²⁺) in *Hymenaea stigonocarpa* (Fabaceae) seedling leaves and stems submitted to different base saturations in Dystrophic Red Latosol.
Figura 2 – Teor nutricional de Cálcio (Ca²⁺) e Magnésio (Mg²⁺) em folhas e caule de mudas de Hymenaea stigonocarpa (Fabaceae) submetidas a diferentes saturações de bases em Latossolo Vermelho Distrófico.

parameters, although the highest values were obtained in the non-liming treatment, except for stem diameter. This indicates that Ca²⁺ and Mg²⁺ content found in the studied soil associated to high seed nutritional reserves are sufficient for initial demands (Carlos et al., 2014), and is one of the reasons why liming is not necessary for the seedling production of other Cerrado species, such as *Hymenaea courbaril* L (Furtini Neto et al., 1999), *Mimosa caesalpiniifolia* Benth (Costa Filho et al., 2013), *S. parahyba* (Coneglian et al., 2016), *P. foliolosa* (Freitas et al., 2017b) and *D. mollis* (Cota et al., 2019).

Although no difference in growth and biomass was noted, a difference in Ca^{2+} and Mg^{2+} content in both *H. stigonocarpa* seedling leaves and stems was observed. This is due to the fact that liming increases the availability of these nutrients in soil. However, this technique seems to be advantageous only for fastgrowing species, as slow-growing species may absorb and translocate these nutrients, but do not use them as efficiently. Thus, liming under the conditions of this study for *H. stigonocarpa* seedlings is characterized as a waste, since no responses in terms of growth due to increased base saturation in Dystrophic Red Latosol were observed. This is not uncommon, as several Cerrado species, such as *Astronium fraxinifolium* Schott, *Guazuma ulmifolia* Lam, *Anadenanthera macrocarpa* (Benth.) Brenan, *Inga edulis* Mart (Silva et al., 2011) and *L. incuriale* (Santos et al., 2019) have displayed the same behavior in relation to liming.

Even considering that liming is unnecessary under the studied conditions, the nutritional requirement of seedlings in other soil types may be different. For example, Bernardino et al. (2005), Souza et al. (2008) and Souza et al. (2010) observed no significant effect under increased base saturation

Revista Árvore 2019;43(3):e430305

SØF

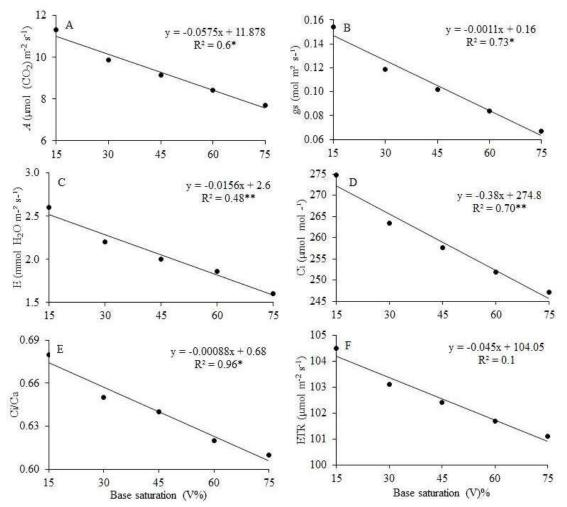


Figure 3 – Physiological parameters of Hymenaea stigonocarpa (Fabaceae) seedlings submitted to base saturation elevation in Dystrophic Red Latosol. A -photosynthesis, gs -stomatal conductance, E-transpiration, Ci-internal CO₂ concentration, Ci/Ca-relationship between internal and external CO₂ concentrations and ETR-electron transport rate.

Figura 3 – Parâmetros fisiológicos de mudas de Hymenaea stigonocarpa (Fabaceae) submetidas a saturações de bases em Latossolo Vermelho Distrófico. A-fotossíntese, gs-condutância estomática, E-transpiração, Ci-concentração interno de CO2, Ci/Carelação entre concentração interna e externa de CO2 e ETR-taxa de transporte de elétrons.

elevation on the morphological characteristics of *A. macrocarpa*, *Machaerium nictitans* (Vell.) Benth and *Senna macranthera* (DC. Ex Collad.) HS Irwin and Barneby seedlings when grown in Argisol, while a significant response was noted when these same species were cultivated in dystrophic Alatosol.

The increased Ca²⁺ and Mg²⁺ content in leaves and stems inversely affected stomatal conductance, transpiration, internal CO₂ concentrations and the relationship between internal and external CO₂ concentration in *H. stigonocarpa* seedlings. With reduced stomatal conductance, both transpiration and internal CO_2 concentration become limited. This affects other physiological parameters such as internal and external CO_2 concentration ratios and, mainly, photosynthesis. In addition, decreased gas exchanges lead to growth, development and seedling quality compromises, as these factors are related (Taiz and Zeiger, 2013).

The behavior noted in the seedlings as a function of liming indicates the possibility of toxicity. According to White and Broadley (2003), excess Ca^{2+} in soil can lead to toxicity and reduced plant growth. Rothwell and Dodd (2014) observed leaf area

Revista Árvore 2019;43(3):e430305

SØF

reduction, gs, A and shoot biomass of two Fabaceae family species as a function of liming. The authors state that an alternative signal transmitted by the xylem decreases the stomatal conductance and gas exchange of the assessed species.

Liming effects on three Fabaceae family species studied by Rothwell et al. (2015) were similar to those observed in the present study, with no differences in nutritional contents, except for Ca²⁺. In addition, the authors also observed decreased *gs*, Ci, *A* and biomass accumulation. The authors attributed this behavior to increased Abscisic Acid (ABA) as a result of liming. Liming decreases water potential, resulting in increased ABA, which in turn decreases plant transpiration through stomatal closure, limiting CO₂ absorption and leading to low internal CO₂ concentrations, interfering with photosynthesis and, thus, resulting in decreased biometric parameters and biomass (Rothwell et al., 2015), as in observed herein.

Given this information, it is noted that some plants grow well at low soil Ca^{2+} concentrations and respond very little when the availability of this nutrient increases, in some cases leading to growth inhibition, as observed in *P. foliolosa* and *D. mollis* (Freitas et al., 2017b; Cota et al., 2019). This is due to the fact that excessive Ca^{2+} absorption in plants leads to ionic balance disturbances, decreased absorption of other nutrients or changes in cytosol pH (Balakrishnan et al., 2000).

5.CONCLUSIONS

Hymenaea stigonocarpa seedlings respond negatively to base saturation increases in Dystrophic Red Latosol, indicating no need for liming for seedling production.

6. ACKNOWLEDGMENTS

The authors thank the Coordination for the Improvement of Higher Education Personnel (CAPES) and the Federal Institute of Goiano (IFGoiano), Rio Verde.

7.REFERENCES

Agegnehu G, Yirga C, Erkossa T. Soil Acidity Management. 1. ed. Ethiopian Institute of Agricultural Research (EIAR). Addis Ababa, Ethiopia; 2019. ISBN: 9789994466597 Alves JDN, Souza FCA, Oliveira ML, Oliveira MCMA, Okumura RS. Fontes de fósforo no crescimento inicial de mudas de jatobá-do-cerrado (*Hymenaea stigonocarpa* Mart.). Nucleus. 2015; 12(2): 299-308. doi: 10.3738/1982.2278.1460

Balakrishnan K, Rajendran C, Kulandaivelu G. Differential responses of iron, magnesium, and zinc deficiency on pigment composition, nutrient content, and photosynthetic activity in tropical fruit crops. Photosynthetica. 2000; 38 (3): 477-479. doi: 10.1023 / A: 1010958512210

Barbieri Junior D, Braga LF, Roque CG, Sousa MP. Análise de crescimento de *Hymenaea courbaril* sob efeito da inoculação micorrizica e adubação fosfatada. Revista de Ciências Agroambientais. 2007; 5(1):1-15. Disponível https://www. researchgate.net/profile/Cassiano_Roque2/ publication/228537923

Bernardino DCS, Paiva HN, Neves JCL, Gomes JM, Marques VB. Crescimento e qualidade de mudas de *Anadenanthera macrocarpa* (Benth.) Brenan em resposta à saturação por bases do substrato. Revista Árvore. 2005; 29(6): 863-870. doi: 10.1590/S0100-67622005000600004.

Carlos LC, Venturin N, Farias ES, Venturin RP, Macedo RLG. Growth and mineral nutrition in seedlings of jacarandá-da-bahia subjected to nutrient deprivation. Floresta. 2015; 45(1): 107-116. doi: 10.5380/rf.v45i1.34312.

Carlos L, Venturin N, Macedo RLG, Higashika WAEM, Garcia MB, Farias ES. Crescimento e nutrição mineral de mudas de pequi sob efeito da omissão de nutrientes. Ciência Florestal. 2014; 24(1): 13-21. doi: 10.5902/1980509813318

Carlos L, Venturin N, Venturin RP, Alves JM, Silva PO. Liming and phosphating in *Dalbergia nigra* (Vell.) Allemão ex Benth. seedlings. Floresta Ambiente. 2018; 25(4): 1-10. doi:10.1590/2179-8087.023917

Coneglian A, Ribeiro PHP, Melo BS, Pereira RF, Dorneles Junior J. Initial growth of Schizolobium parahybae in Brazilian Cerrado soil under liming and mineral fertilization. Revista Brasileira de Engenharia Agrícola e Ambiental. 2016; 20(10): 908-912. doi: 10.1590/1807-1929/agriambi. v20n10p908-912

Revista Árvore 2019;43(3):e430305

Costa Filho RT, Valeri SV, Pessôa da Cruz MC. Calagem e adubação fosfatada no crescimento de mudas de *Mimosa caesalpiniifolia* Benth. em Latossolo Vermelho Amarelo. Ciência Florestal. 2013; 23(1):89-98. doi: 10.5902/198050988442

Cota CG, Silva MAS, Martins ER, Fernandes LA, Magalhães JR, Brito TR. Atributos do solo, crescimento inicial e teor de flavonoides em mudas de fava-d'anta sob níveis de saturação por bases. Revista de Ciências Agrárias. 2019, 42(1): 226-236. doi: 10.19084/RCA17341

Delarmelina WM, Caldeira MVW, Faria JCT, Gonçalves EO, Rocha RLF. Diferentes Substratos para a Produção de Mudas de *Sesbania virgata*. Floresta e Ambiente. 2014; 21(2):224-233. doi: 10.4322/floram.2014.027

Empresa Brasileira de Pesquisa Agropecuária – EMBRAPA. Manual de métodos de análise de solo. 1. ed. Rio de Janeiro: Centro Nacional de Pesquisas de Solos; 1997. ISBN 85-85864-03-6.

Empresa Brasileira de Pesquisa Agropecuária – EMBRAPA. Manual de análises químicas de solos, plantas e fertilizantes. 2. ed. Brasília: Embrapa Informação Tecnológica; 2009. ISBN 978-85-7383-430-7

Empresa Brasileira de Pesquisa Agropecuária-EMBRAPA. Sistema brasileiro de classificação de solos.3. ed. Brasília: Embrapa; 2013. ISBN 978-85-7035-198-2

Ferreira DF. Sisvar: a computer statistical analysis system. Ciência e Agrotecnologia. 2011; 35(6): 1039-1042. doi: 10.1590/S1413-70542011000600001

Fiebig GA, Pasa MC. As plantas medicinais na comunidade Passagem da Conceição, Mato Grosso, Brasil. Advances in Forestry Science. 2018; 5(1):237-248. doi: 10.34062/afs.v5il.5444

Freitas ECS, Paiva HN, Leite HG, Oliveira Neto SN. Crescimento e qualidade de mudas de *Cassia grandis* Linnaeus F. em resposta à adubação fosfatada e calagem. Ciência Florestal. 2017a; 27(2): 509-519. doi: 10.5902/1980509827732

Freitas ECS, Paiva HN, Leite HG, Oliveira Neto SN. Effect of phosphate fertilization and base saturation of substrate on the seedlings growth and quality of

Revista Árvore 2019;43(3):e430305

Plathymenia foliolosa Benth. Revista Árvore. 2017b; 41(1):1-9. doi: 10.1590/1806-90882017000100011

Furtini Neto AE, Resende AV, Vale FR, Silva AR. Liming effects on growth of native woody species from brazilian savannah. Pesquisa Agropecuária Brasileira. 1999; 34(5):829-837. doi: 10.1590/S0100-204X1999000500014

International Association for Engeneering Geology – IAEG. Classification of rocks and soils for engeneering geological mapping. Bulletin of Engineering Geology and the Environment 1979; 19(1): 355-371.

Macedo ST. Crescimento inicial de espécies pioneiras e clímax em reposta a aplicação de calcário e formulações NPK em plantios para recuperação de áreas degradadas na região do Rio Urucu. 59 f., 2008. Dissertação de mestrado, Instituto Nacional de Pesquisas da Amazônia.

Mizobata KKGS, Santos CM, Maltoni KL, Faria GA, Cassiolato AMR. Crescimento de *Hymenaea stigonocarpa* em função da adição de resíduos em solo degradado. Revista Brasileira de Engenharia Agrícola. 2016; 20(3): 223-229. doi: 10.1590/1807-1929/agriambi.v20n3p223-229

Moraes MA, Kubota TIK, Rossini BC, Marino CL, Freitas MLM, Moraes MLT, et al. Long-distance pollen and seed dispersal and inbreeding depression in *Hymenaea stigonocarpa* (Fabaceae: Caesalpinioideae) in the Brazilian savannah. Ecology and Evolution. 2018; 8:7800–7816. 7800. doi: 10.1002/ece3.4253

Raij BV. Avaliação da fertilidade do solo. Piracicaba: Instituto de Potassa e fosfato; 1981.

Rao IM, Miles JW, Beebe SE, Horst WJ. Root adaptations to soils with low fertility and aluminium toxicity. Annals of Botany. 2016; 118(4): 593–605. doi: 10.1093/aob/mcw073

Rothwell SA, Dodd IC. Xylem sap calcium concentrations do not explain liming-induced inhibition of legume gas exchange. Plant Soil. 2014; 382(1-2): 17-30. doi: 10.1007/s11104-014-2118-5

Rothwell SA, Elphinstone ED, Dodd IC. Liming can decrease legume crop yield and leaf gas exchange by enhancing root to shoot ABA signaling. Journal of Experimental Botany. 2015; 66(8): 2335–2345. doi:



10.1093 / jxb / erv042

Santos LCR, Costa E, Leal PAM, Nardelli EMV, Souza GSA. Ambientes protegidos e substratos com doses de composto orgânico comercial e solo na formação de mudas de Jatobazeiro em Aquidauana-MS. Engenharia Agrícola. 2011; 31(2): 249-259. doi: 10.1590/S0100-69162011000200005

Santos PAR, Freitas ECS, Paiva HN. Growth and quality of *Leucochloron incuriale* seedlings subjected to liming and phosphorus. Floresta Ambiente. 2019; 26(3): 1-9. doi:10.1590/2179-8087.069217

Silva AH, Pereira JS, Rodrigues SC. Desenvolvimento inicial de espécies exóticas e nativas e necessidade de calagem em área degradada do Cerrado no triângulo mineiro (Minas Gerais, Brasil). Agronomía Colombiana. 2011; 29(2): 287-292. Disponível https://revistas.unal.edu.co/index. php/agrocol/article/view/30214

Silva CP, Sousa MSB, Siguemoto ES, Soares RAM, Areas JAG. Chemical composition

and antioxidant activity of jatobá-do-cerrado (*Hymenaea stigonocarpa* Mart.) flour. Food Science and Technology. 2014; 34(3): 597-603. doi: 10.1590/1678-457x.6405

Souza PH, Paiva HN, Neves JCL, Gomes JM, Marques LS. Influência da saturação por bases do substrato no crescimento e qualidade de mudas de *Machaerium nictitans* (Vell.) Benth. Revista Árvore. 2008; 32(2): 193-201. doi: 10.1590/S0100-67622008000200001

Souza PH, Paiva HN, Neves JCL, Gomes JM, Marques LS. Crescimento e qualidade de mudas de *Senna macranthera* (Collad.) Irwin et Barn. em resposta à calagem. Revista Árvore. 2010; 34(2):233-240. doi: 10.1590/S0100-67622010000200005

Taiz L, Zeiger E. Fisiologia vegetal. Porto Alegre: Artmed; 2013. ISBN: 978-85-363-2795-2.

White PJ, Broadley MR. Calcium in Plants. Annals of Botany. 2003; 92(4): 487-511. doi: 10.1093%2Faob%2Fmcg164

Revista Árvore 2019;43(3):e430305