

Since January 2020 Elsevier has created a COVID-19 resource centre with free information in English and Mandarin on the novel coronavirus COVID-19. The COVID-19 resource centre is hosted on Elsevier Connect, the company's public news and information website.

Elsevier hereby grants permission to make all its COVID-19-related research that is available on the COVID-19 resource centre - including this research content - immediately available in PubMed Central and other publicly funded repositories, such as the WHO COVID database with rights for unrestricted research re-use and analyses in any form or by any means with acknowledgement of the original source. These permissions are granted for free by Elsevier for as long as the COVID-19 resource centre remains active. Environmental Pollution 273 (2021) 116445

Contents lists available at ScienceDirect

Environmental Pollution

journal homepage: www.elsevier.com/locate/envpol

SARS-CoV-2 and other pathogens could be determined in liquid samples from soils^{\star}



In the current COVID-19 pandemic, SARS-CoV-2 has been quantified in wastewater in various countries, and wastewater based epidemiology has been proposed as a potential early warning tool for new outbreaks. However, even taking into account that poorly treated wastewater and sewage sludge may be spread on soils, there is no published paper dealing with the quantification of the virus in soil-related liquid samples, as could be runoff, leachates, or soil solution. To fill this gap, the authors of this piece propose reflections on the development of a methodological approach for the quantification of SARS-CoV-2 (and eventually other pathogens) in soil-related liquid samples.

© 2021 Elsevier Ltd. All rights reserved.

1. Why studying SARS-CoV-2 and other coronavirus (or other pathogens) in soil-related liquid samples?

Coronaviruses suffer continuous mutations, increasing risks of zoonotic transmission of diseases, and making easier that eventual new coronaviruses cause future outbreaks (Carducci et al., 2020; Daszak et al., 2020; Ye et al., 2020), as happens with other viruses (Gerba et al., 2017).

As indicated by authors such as Carducci et al. (2020), Heller et al. (2020), Hindson (2020), McCall et al. (2020), or Thompson et al. (2020), the fecal-oral transmission route should be considered as a possibility for SARS-CoV-2, as for other pathogenic microorganisms. Moreover, authors such as Lyon and Wang (2012), Longdon et al. (2014) or Dawood (2020) stated that new potential routes and characteristics for transmission should be considered for microbes that suffer frequent mutations.

Previous papers (for example Daughton; 2020; Farkas et al., 2020a; Kitajima et al., 2020; Race et al., 2020; Sims et al., 2020) have suggested that wastewater based epidemiology (WBE) could be useful to report on the incidence of COVID-19, and as early warning tool. In addition, Núñez-Delgado (2020a) commented on eventual effects to be considered in different environmental compartments, including soils affected by sewage sludge spreading or being irrigated with poorly treated wastewater. In fact, Gerba et al. (2017) have previously indicated that there is a need for risks assessment and frequent updating as regards viruses contained in wastewater recycled, specifically when used for irrigation purposes.

With a precautionary view, the assessment should be also expanded to water bodies (surface and groundwater) and plants growing in the area (Carducci et al., 2020; Núñez-Delgado, 2020a), mostly in locations where wastewater and sludge are not treated. At these places, additional care should be taken where aerosols containing microbes could be generated (Kitajima et al., 2020; Nghiem et al., 2020). Surface and subsurface runoff, as well as lixiviates or leachates generated in areas receiving the spreading of sewage sludge and wastewater could transfer SARS-CoV-2 (or other pathogenic microbes) to various environmental compartments, where different living beings could be contacted, and eventually infected, taking into account that mutations can alter infectivity of the current strains. This could be a serious matter of concern (Carducci et al., 2020; Núñez-Delgado, 2020a), even if the fecal-oral route is not demonstrated for COVID-19, and the survival of SARS-CoV-2 in water is limited, as it could change in the coming future.

Recently, Carraturo et al. (2020) have reviewed data on the persistence of SARS-CoV-2 in the environment, being one of the very scarce papers considering sewage sludge within this matter. Also, Núñez-Delgado (2020b) and Conde-Cid et al. (2020) have published the first papers where the main focus is placed on soils as regard SARS-CoV-2.

However, up to the date, no paper has been published dealing with SARS-CoV-2 in soil-related liquid samples. In view of that, we will comment on the convenience of going ahead in the development of a methodological approach for sampling, concentration and quantification of SARS-CoV-2 (or other pathogenic microorganisms) in soil-related liquid samples.

2. Field studies regarding soil-related liquid samples

For field sampling of soil-related liquid samples we will take some of our previous field experiments as starting point. These previous researches were focused on both chemical and microbiological (fecal bacteria) contaminants, and specific sampling materials and devices were used and situated in experimental plots where



Keywords:

Leachates

SARS-CoV-2

Soil-related liquid samples

Runoff

Viruses



POLLUTION

^{*} This paper has been recommended for acceptance by Prof. Dr. Klaus Kümmerer.

soils received the spreading of cattle slurry. For the current situation, and eventual future investigations dealing with SARS-CoV-2 or other pathogenic microorganisms, locations were soils receive the spreading of wastewater, sewage sludge or other wastes with potential to contain and shed these microbes to soils, soil-related liquids and/or plants, could be selected to perform experimental plots.

In all cases, all devices installed in the plots, as well as all materials used for further sampling, will be sterilized prior to use, or disinfected *in situ* when needed.

In some of our previous works (for example López-Períago et al., 2002; Núñez-Delgado et al., 2002) we described different kinds of experimental plots and devices installed to allow sampling of soil-related liquids, such as lixiviates, leachates, or runoff. In Fig. 1 we

include images of some of these devices, which could be used for equivalent researches focusing on SARS-CoV-2, other coronaviruses, or other pathogenic microorganisms.

All soil-related liquid samples must be kept cold to reach the laboratory in conditions allowing the survival of microorganisms.

3. Laboratory studies regarding generation of soil-related liquid samples

Soils must be sampled following standardized procedures to allow representative results, also using sterilized material. These soil samples may be taken in areas receiving the spreading of waste materials containing the microbes to be studied, or may be soil samples from not polluted zones, which could receive the


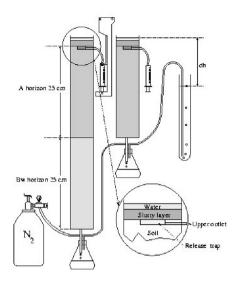


Fig. 1. Some of the layouts of experimental plots and details of some of the devices used in our previous works where soil-related liquid samples were taken for chemical and microbiological determinations.



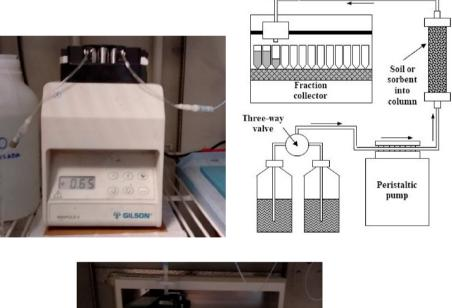




Fig. 2. Schematic details and images corresponding to various laboratory columns and accessories used in some of our previous experiments where chemical and microbiological parameters were determined.

application of the desired wastes or specific microbes at the laboratory. In all cases, soil-related liquid samples would be generated at the laboratory.

As in the case of liquid samples taken from experimental plots,

all solid soil samples must be kept cold to reach the laboratory in conditions allowing the survival of microorganisms. At the laboratory, soil column experiments can be performed to generate liquid samples. Fig. 2 shows some of the columns and additional devices

used in previous laboratory experiments where we generated soilrelated liquid samples to study chemical and microbiological parameters (see for example López et al., 1998; López-Periago et al., 2000; Núñez-Delgado et al., 1996). All materials must be sterilized previously, and researchers must wear the appropriate protective equipment. All samples must be processed following specific procedures to avoid contamination during collection and additional steps for quantification, as well as carry out an appropriate further sterilization/disposal of all samples and related materials.

4. Concentration and quantification of SARS-CoV-2 (or other pathogenic microbes)

Taking into account that there is no specific procedure for the determination of SARS-CoV-2 in soil-related liquid samples, the procedure described by Randazzo et al. (2020) for wastewater, regarding concentration and quantification, could be assayed as starting point, and may be it could facilitate the development of more specific methods for soil-related liquid samples.

These authors validated an aluminum hydroxide adsorptionprecipitation concentration method, and then used it to monitor the occurrence of SARS-CoV-2 in wastewater samples, quantifying by means of the real-time RT-PCR (RT-qPCR) Diagnostic Panel validated by US CDC that targets three regions of the virus nucleocapsid (N) gene.

In addition, some other alternatives could be considered as starting point for developing specific methods for SARS-CoV-2 in soil-related liquid samples, as those reviewed by Farkas et al. (2020b). Other previous works could be also considered as useful references in this regard, such as those by Kimura et al. (2008), Gutiérrez and Buchy (2012), Williamson et al. (2017), and Kuzyakov and Mason-Jones (2018), or those by Bibby and Peccia (2013), Martínez-Puchol et al. (2020), and Nag et al. (2020).

5. Conclusions

- SARS-CoV-2 has not been studied in soil-related liquid samples.
- The fecal-oral route cannot be discarded for current and future strains of SARS-CoV-2 and eventual future coronaviruses or other pathogenic microorganisms with epidemic/pandemic potential.
- Specific procedures could be developed for the determination of SARS-CoV-2 and other pathogenic microorganisms in soilrelated liquid samples.
- Some of the devices used in previous experiments are suggested for field and laboratory sampling of soil-related liquid samples in this regard.
- Some recently published procedures conceived for the concentration and subsequent determination of SARS-CoV-2 in wastewater are suggested to be assayed and considered as eventual starting point for the development of specific procedures for soil-related liquid samples.

Author contributions

Manuel Conde-Cid: Methodology; Writing – review & editing, Manuel Arias-Estévez: Conceptualization; Methodology; Writing – review & editing, Avelino Núñez-Delgado: Conceptualization; Methodology; Writing – original draft; Writing – review & editing.

Declaration of competing interest

The authors declare that they have no known competing

financial interests or personal relationships that could have appeared to influence the work reported in this paper.

References

- Bibby, K., Peccia, J., 2013. Environ. Sci. Technol. 47 (4), 1945–1951. https://doi.org/ 10.1021/es305181x.
- Carducci, A., Federigi, I., Liu, D., Thompson, J.R., Verani, M., 2020. Making Waves: coronavirus detection, presence and persistence in the water environment: state of the art and knowledge needs for public health. Water Res. 179 https://doi.org/10.1016/j.watres.2020.115907, 115907.
- Carraturo, F., Del-Giudice, C., Morelli, M., Cerullo, V., Libralato, G., Galdiero, E., Guida, M., 2020. Persistence of SARS-CoV-2 in the environment and COVID-19 transmission risk from environmental matrices and surfaces. Environmental Pollution 265(B) 115010. https://doi.org/10.1016/j.envpol.2020.115010.
- Conde-Cid, M., Arias-Estévez, M., Núñez-Delgado, A., 2020. How to study SARS-CoV-2 in soils? Environmental research 110464. https://doi.org/10.1016/j. envres.2020.110464.
- Daszak, P., Olival, K.J., Li, H., 2020. A strategy to prevent future epidemics similar to the 2019-nCoV outbreak. Biosafety and Health 2 (1), 6–8. https://doi.org/ 10.1016/j.bsheal.2020.01.003.
- Daughton, C., 2020. The international imperative to rapidly and inexpensively monitor community-wide Covid-19 infection status and trends. Sci. Total Environ. 138149 https://doi.org/10.1016/j.scitotenv.2020.138149.
- Dawood, A.A., 2020. Mutated COVID-19 may foretell a great risk for mankind in the future. New Microbes and New Infections 35. https://doi.org/10.1016/ j.nmni.2020.100673, 100673.
- Farkas, K., Mannion, F., Hillary, L.S., Malham, S.K., Walker, D.I., 2020a. Emerging technologies for the rapid detection of enteric viruses in the aquatic environment. Current Opinion in Environmental Science & Health 16, 1–6. https:// doi.org/10.1016/j.coesh.2020.01.007.
- Farkas, K., Hillary, L.S., Malham, S.K., McDonald, J.E., Jones, D.L., 2020b. Wastewater and public health: the potential of wastewater surveillance for monitoring COVID-19. Current Opinion in Environmental Science & Health 17, 14–20. https://doi.org/10.1016/j.coesh.2020.06.001.
- Gerba, C.P., Betancourt, W.Q., Kitajima, M., 2017. How much reduction of virus is needed for recycled water: a continuous changing need for assessment? Water Res. 108, 25–31. https://doi.org/10.1016/j.watres.2016.11.020.
- Gutiérrez, R.A., Buchy, P., 2012. Contaminated soil and transmission of influenza virus (H5N1). Emerg. Infect. Dis. 18 (9), 1530–1531. https://doi.org/10.3201/ eid1809.120402.
- Heller, L., Mota, C.R., Greco, D.B., 2020. COVID-19 faecal-oral transmission: are we asking the right questions? Sci. Total Environ. 729 https://doi.org/10.1016/j.scitotenv.2020.138919, 138919.
- Hindson, J., 2020. COVID-19: faecal-oral transmission? Nat. Rev. Gastroenterol. Hepatol. 17 (259) https://doi.org/10.1038/s41575-020-0295-7.
- Kimura, M., Jia, Z.J., Nakayama, N., Asakawa, S., 2008. Ecology of viruses in soils: past, present and future perspectives. Soil Sci. Plant Nutr. 54, 1–32. https:// doi.org/10.1111/j.1747-0765.2007.00197.x.
- Kitajima, M., Ahmed, W., Bibby, K., Carducci, A., Gerba, C.P., Hamilton, K.A., Haramoto, E., Rose, J.B., 2020. SARS-CoV-2 in wastewater: state of the knowledge and research needs. Sci. Total Environ. 739 https://doi.org/10.1016/j.scitotenv.2020.139076. 139076.
- Kuzyakov, Y., Mason-Jones, K., 2018. Viruses in soil: nano-scale undead drivers of microbial life, biogeochemical turnover and ecosystem functions. Soil Biol. Biochem. 127, 305–317. https://doi.org/10.1016/j.soilbio.2018.09.032.
- Longdon, B., Brockhurst, M.A., Russell, C.A., Welch, J.J., Jiggins, F.M., 2014. The evolution and genetics of virus host shifts. PLoS Pathog. 10 (11), e1004395. https:// doi.org/10.1371/journal.ppat.1004395.
- López, E., Soto, B., Arias, M., Núñez, A., Rubinos, D., Barral, M.T., 1998. Adsorbent properties of red mud and its use for wastewater treatment. Water Res. 32 (4), 1314–1322. https://doi.org/10.1016/S0043-1354(97)00326-6.
- López-Periago, E., Núñez-Delgado, A., Diaz-Fierros, F., 2000. Groundwater contamination due to cattle slurry: modelling infiltration on the basis of soil column experiments. Water Res. 34 (3), 1017–1029. https://doi.org/10.1016/S0043-1354(99)00226-2.
- López-Periago, E., Núñez-Delgado, A., Diaz-Fierros, F., 2002. Attenuation of groundwater contamination caused by cattle slurry: a plot-scale experimental study. Bioresour. Technol. 84 (2), 105–111. https://doi.org/10.1016/S0960-8524(02) 00041-X.
- Lyon, G.J., Wang, K., 2012. Identifying disease mutations in genomic medicine settings: current challenges and how to accelerate progress. Genome Med. 4 (7), 58. https://doi.org/10.1186/gm359.
- McCall, C., Wu, H., Miyani, B., Xagoraraki, I., 2020. Identification of multiple potential viral diseases in a large urban center using wastewater surveillance. Water Res. 116160 https://doi.org/10.1016/j.watres.2020.116160.
- Martínez-Puchol, S., Rusiñol, M., Fernández-Cassi, X., Timoneda, N., Itarte, M., Andrés, C., Antón, A., Abril, J.F., Girones, R., Bofill-Mas, S., 2020. Characterisation of the sewage virome: comparison of NGS tools and occurrence of significant pathogens. Sci. Total Environ. 713 https://doi.org/10.1016/j.scitotenv.2020.136604, 136604.
- Nag, R., Whyte, P., Markey, B.K., O'Flaherty, V., Bolton, D., Fenton, O., Richards, K.G., Cummins, E., 2020. Ranking hazards pertaining to human health concerns from

M. Conde-Cid, M. Arias-Estévez and A. Núñez-Delgado

land application of anaerobic digestate. Sci. Total Environ. 710 https://doi.org/ 10.1016/j.scitotenv.2019.136297, 136297.

- Nghiem, L.D., Morgan, B., Donner, E., Short, M.D., 2020. The COVID-19 pandemic: considerations for the waste and wastewater services sector. Case Studies in Chemical and Environmental Engineering 1. https://doi.org/10.1016/ j.cscee.2020.100006, 100006.
- Núñez-Delgado, A., Lopez-Periago, E., Diaz-Fierros-Viqueira, F., 1996. Vertical leaching of contaminants present in Cattle slurry: column trials with uncultivated and cultivated soils. Int. J. Environ. Stud. 50 (1), 27–39. https://doi.org/ 10.1080/00207239608711036.
- Núñez-Delgado, A., López-Periago, E., Dıaz-Fierros-Viqueira, F., 2002. Chloride, sodium, potassium and faecal bacteria levels in surface runoff and subsurface percolates from grassland plots amended with cattle slurry. Bioresour. Technol. 82 (3), 261–271. https://doi.org/10.1016/S0960-8524(01)00183-3.
- Núñez-Delgado, A., 2020a. What do we know about the SARS-CoV-2 coronavirus in the environment? Sci. Total Environ. 727 https://doi.org/10.1016/j.scitotenv.2020.138647, 138647.
- Núñez-Delgado, A., 2020b. SARS-CoV-2 in soils. Environ. Res. 190 https://doi.org/ 10.1016/j.envres.2020.110045, 110045.
- Race, M., Ferraro, A., Galdiero, E., Guida, M., Núñez-Delgado, A., Pirozzi, F., Siciliano, A., Fabbricino, M., 2020. Current emerging SARS-CoV-2 pandemic: potential direct/indirect negative impacts of virus persistence and related therapeutic drugs on the aquatic compartments. Environ. Res., 109808 https:// doi.org/10.1016/j.envres.2020.109808.
- Randazzo, W., Truchado, P., Cuevas-Ferrando, E., Simón, P., Allende, A., Sánchez, G., 2020. SARS-CoV-2 RNA in wastewater anticipated COVID-19 occurrence in a low prevalence area. Water Res. 181 https://doi.org/10.1016/ j.watres.2020.115942, 115942.
- Sims, N., Kasprzyk-Hordern, B., 2020. Future perspectives of wastewater-based epidemiology: monitoring infectious disease spread and resistance to the community level. Environment international 105689. https://doi.org/10.1016/j.

envint.2020.105689.

- Thompson, J.R., Nancharaiah, Y.V., Gu, X., Lee, W.L., Rajal, V.B., Haines, M.B., Girones, R., Ng, L.C., Alm, E.J., Wuertz, S., 2020. Making Waves: wastewater surveillance of SARS-CoV-2 for population-based health management. Water Res., 116181 https://doi.org/10.1016/j.watres.2020.116181.
- Williamson, K.E., Fuhrmann, J.F., Wommack, K.E., Radosevich, M., 2017. Viruses in soil ecosystems: an unknown quantity within an unexplored territory. Annual Review of Virology 4 (1), 201–219. https://doi.org/10.1146/annurev-virology-101416-041639.
- Ye, Z.W., Yuan, S., Yuen, K.S., Fung, S.Y., Chan, C.P., Jin, D.Y., 2020. Zoonotic origins of human coronaviruses. Int. J. Biol. Sci. 16 (10), 1686–1697, 10.7150/ijbs.45472.

Manuel Conde-Cid^a, Manuel Arias-Estévez^a, Avelino Núñez-Delgado^{b,*}

^a Soil Science and Agricultural Chemistry, Faculty of Sciences, University of Vigo, 32004, Ourense, Spain

^b Dept. Soil Science and Agricultural Chemistry, Engineering Polytechnic School, University of Santiago de Compostela, Campus Univ. Lugo, Spain

^{*} Corresponding author. *E-mail address:* avelino.nunez@usc.es (A. Núñez-Delgado).

> 6 August 2020 Available online 7 January 2021